

University of Pennsylvania Scholarly Commons

Departmental Papers (ASC)

Annenberg School for Communication

10-2017

The Influence of Peer Behavior as a Function of Social and Cultural Closeness: A Meta-Analysis of Normative Influence on Adolescent Smoking Initiation and Continuation

Jiaying Liu University of Pennsylvania

Siman Zhao *University of Pennsylvania*

Xi Chen

Emily B. Falk *University of Pennsylvania*, falk@asc.upenn.edu

Dolores Albarracín

Follow this and additional works at: https://repository.upenn.edu/asc_papers

Part of the Cognition and Perception Commons, Cognitive Psychology Commons, Community Psychology Commons, Interpersonal and Small Group Communication Commons, Personality and Social Contexts Commons, Social Psychology Commons, and the Substance Abuse and Addiction Commons

Recommended Citation

Liu, J., Zhao, S., Chen, X., Falk, E. B., & Albarracín, D. (2017). The Influence of Peer Behavior as a Function of Social and Cultural Closeness: A Meta-Analysis of Normative Influence on Adolescent Smoking Initiation and Continuation. *Psychological Bulletin*, 143 (10), 1082-1115. https://doi.org/10.1037/bul0000113

This paper is posted at ScholarlyCommons. https://repository.upenn.edu/asc_papers/563 For more information, please contact repository@pobox.upenn.edu.

The Influence of Peer Behavior as a Function of Social and Cultural Closeness: A Meta-Analysis of Normative Influence on Adolescent Smoking Initiation and Continuation

Abstract

Although the influence of peers on adolescent smoking should vary depending on social dynamics, there is a lack of understanding of which elements are most crucial and how this dynamic unfolds for smoking initiation and continuation across areas of the world. The present meta-analysis included 75 studies yielding 237 effect sizes that examined associations between peers' smoking and adolescents' smoking initiation and continuation with longitudinal designs across 16 countries. Mixed-effects models with robust variance estimates were used to calculate weighted-mean Odds ratios. This work showed that having peers who smoke is associated with about twice the odds of adolescents beginning (OR = 1.96, 95% confidence interval [CI] [1.76, 2.19]) and continuing to smoke (OR = 1.78, 95% CI [1.55, 2.05]). Moderator analyses revealed that (a) smoking initiation was more positively correlated with peers' smoking when the interpersonal closeness between adolescents and their peers was higher (vs. lower); and (b) both smoking initiation and continuation were more positively correlated with peers' smoking when samples were from collectivistic (vs. individualistic) cultures. Thus, both individual as well as population level dynamics play a critical role in the strength of peer influence. Accounting for cultural variables may be especially important given effects on both initiation and continuation. Implications for theory, research, and antismoking intervention strategies are discussed.

Keywords

health risk behavior, peer influence, adolescent, smoking, meta-analysis

Disciplines

Cognition and Perception | Cognitive Psychology | Communication | Community Psychology | Interpersonal and Small Group Communication | Personality and Social Contexts | Social and Behavioral Sciences | Social Psychology | Substance Abuse and Addiction

The Influence of Peer Behavior as a Function of Social and Cultural Closeness: A Meta-Analysis of Normative Influence on Adolescent Smoking Initiation and Continuation

Jiaying Liu

Annenberg School for Communication, University of Pennsylvania

Siman Zhao

Department of Human Development and Family Studies,

Purdue University

Xi Chen

Department of Human Development and Family Studies,

University of Illinois at Urbana-Champaign

Emily Falk

Annenberg School for Communication and Department of Psychology,

University of Pennsylvania

Dolores Albarracín

Department of Psychology, University of Illinois at Urbana-Champaign

Author Note

Correspondence concerning this article should be addressed to Jiaying Liu, who is now at the Department of Communication Studies, University of Georgia, 302 Herty Drive, 613 Caldwell Hall, Athens, GA 30602.

E-mail: jiaying.liu@uga.edu.

© 2017, American Psychological Association. This paper is not the copy of record and may not exactly replicate the final, authoritative version of the article. Please do not copy or cite without authors permission. The final article is available via its DOI: 10.1037/bul0000113

Please download and cite the official copy from:

http://psycnet.apa.org/record/2017-33545-001

Abstract

Although the influence of peers on adolescent smoking should vary depending on social dynamics, there is a lack of understanding of which elements are most crucial and how this dynamic unfolds for smoking initiation and continuation across areas of the world. The present meta-analysis included 75 studies yielding 237 effect sizes that examined associations between peers' smoking and adolescent smoking initiation and continuation with longitudinal panel designs across 16 countries in the world. Mixed-effects models with robust variance estimates were used to calculate weighted-mean odds ratios. The study showed that having peers who smoked is associated with about twice the odds of adolescents beginning ($\overline{OR} = 1.96, 95\%$ CI [1.76, 2.19]) and continuing to smoke ($\overline{OR} = 1.96, 95\%$ CI [1.76, 2.19]) 1.78, 95% CI [1.55, 2.05]). Moderator analyses revealed that (a) smoking initiation was more positively correlated with peers' smoking when the interpersonal closeness between adolescents and their peers was higher (versus lower); and (b) both smoking initiation and continuation were more positively correlated with peers' smoking when samples were from collectivistic (versus individualistic) cultures. Thus, both individual as well as population level dynamics play a critical role in the strength of peer influence. Accounting for cultural variables may be especially important given effects on both initiation and continuation. Implications for theory, research, and anti-smoking intervention strategies are discussed.

Keywords: health risk behavior, peer influence, adolescent, smoking, metaanalysis The Influence of Peer Behavior as a Function of Social and Cultural Closeness: A Meta-Analysis of Normative Influence on Adolescent Smoking Initiation and Continuation

Despite decades of efforts to reduce tobacco use worldwide, smoking continues to be the leading cause of preventable death and disease in the United States (U.S. Department of Health and Human Services, 2014). Tobacco use killed 100 million people in the last century and will kill one billion in the 21st century if the current trends continue (WHO, 2008). Smoking begins and is established primarily during adolescence, with 90% of adult smokers in the US having begun smoking by age 18. Furthermore, earlier initiation is associated with worse health outcomes later in life (CDC, 2013; Coambs, Li, & Kozlowski, 1992; Pierce & Gilpin, 1995; US Department of Health and Human Services, 2012). Levels of cigarette consumption and nicotine dependence in adulthood are also substantially higher for individuals who initiated and continued smoking during adolescence relative to those who started in adulthood (Breslau & Peterson, 1996; Chassin, Presson, Pitts, & Sherman, 2000). In this context, understanding the predictors of adolescent smoking initiation and continuation is crucial to effectively curb smoking acquisition and escalation and to reduce ultimate negative impacts on health.

Broadly, the actual or perceived behaviors of social referents such as friends (also known as *descriptive peer norms*; Cialdini & Trost, 1998), have received a great deal of attention in studies of adolescent risk behaviors (Bauman & Ennett, 1996; Conrad, Flay, & Hill, 1992; L. A. Fisher & Bauman, 1988; Kobus, 2003; Leventhal & Cleary, 1980; Mcalister, Perry, & Maccoby, 1979; L. Turner, Mermelstein, & Flay, 2004; Tyas & Pederson, 1998). Despite this attention, there is still no precise estimate of the magnitude

of peer influence effects on smoking initiation and continuation, nor understanding of the social and cultural dynamics underlying this influence. Therefore, we first establish the strength of the influence of peer behaviors, as determined by high quality, longitudinal studies. Next, we examine moderating effects of social dynamics at two levels of analysis: closeness of specific peer relationships, and broader cultural influence on the weight placed on interpersonal relationships. Finally, we examine whether these dynamics are equivalent for both smoking initiation and continuation. Do closer peer relationships lead to stronger influence? Do adolescents socialized to value closeness experience greater normative influence leading to smoking? Do friends who smoke pose greater risk in collectivistic regions of the globe, which tend to prioritize group-oriented values? Are these associations different for the behavioral stages of smoking initiation and continuation? Answers to these questions can inform our theoretical understanding of how interpersonal and cultural social dynamics influence behavior during a key period for social development: adolescence. Further, this theoretical understanding has practical implications for potential vulnerabilities to risky behaviors.

Influence of Peer Behaviors across Smoking Stages

Peer behaviors are particularly influential during adolescence. At this stage adolescents start to pursue autonomy and explore their own individual identities by pulling away from their parents and seeking group membership in their own social environment (Brown, Clasen, & Eicher, 1986; Steinberg & Silverberg, 1986). During this stage, adolescents spend more unsupervised time with friends and peers, often at the cost of reducing time spent with parents, and begin to place greater importance on the opinions, acceptance, comfort and advice of peers (Brown, 1990; Fuligni & Eccles, 1993). As a result, adolescents are highly susceptible to peer influence on risk behaviors such as

smoking at this time.

Adolescents may be influenced by the smoking behavior of their peers in different ways, often without being invited to smoke, by simply observing smoking behaviors of salient and valued referents (Akers, 1998; Bandura, 1977, 1985; Steinberg & Monahan, 2007). The more prevalent smoking is among peers, the more desirable and adaptive this behavior appears to the adolescents, and the more likely that they will mimic it (Cialdini, Kallgren, & Reno, 1991; Cialdini & Trost, 1998; Harakeh & Vollebergh, 2012; Rivis & Sheeran, 2003). In addition, peer groups may either intentionally or incidentally impose pressures to conform by providing positive social reinforcement or negative social sanctions on behavioral choices (Kirke, 2004; O'Loughlin, Paradis, Renaud, & Gomez, 1998). Complementing this logic, neuroscience studies have addressed the neural bases of adolescent susceptibility to risky social influence. Such studies suggest that adolescents' greater vulnerability to peer influence, relative to other age groups, is due in part to heightened reactivity within affective and motivational brain systems that can be especially sensitized in the presence of peers. This context-modulated sensitivity may make the social rewards of fitting in and the costs of not fitting in especially salient (Chein et al., 2011; Falk et al., 2014; for reviews, see: Falk, Way, & Jasinska, 2012; Pfeifer & Allen, 2012). In parallel with sheer normative influences, peers may also introduce and teach one another how to smoke, provide access to and opportunities for experimentation (e.g., distributing cigarettes), and bring the adolescent into situations where others are smoking. Indeed, most adolescent smokers report that their smoking initiation occurred with friends and that they obtained their first cigarettes from friends as well (Forster, Wolfson, Murray, Wagenaar, & Claxton, 1996; Presti, Ary, & Lichtenstein,

1992; Yang & Laroche, 2011). After smoking is initiated, adolescents' smoking behaviors may be further maintained or escalated by peer influence and can also reciprocally reinforce their peers' smoking (de Vries, Candel, Engels, & Mercken, 2006).

Previous reviews documenting peer influence on adolescent smoking behaviors have been primarily narrative (Conrad et al., 1992; Hoffman, Sussman, Unger, & Valente, 2006; Kobus, 2003; Leventhal & Cleary, 1980; Mcalister et al., 1979; Simons-Morton & Farhat, 2010; Sussman et al., 1990; Tyas & Pederson, 1998; see exception: Leonardi-Bee, Jere, & Britton, 2011, but focused on parental and sibling influence) and there have been no systematic efforts to quantitatively and conclusively synthesize the large number of studies now available. In addition, although most studies have concluded that peer behavior is a strong predictor of adolescent smoking outcomes, a nontrivial number of studies detected inconsistencies or suggested otherwise. For example, O'Loughlin and colleagues found that compared to those who had no smoker friends at baseline, those who had a few or more smoker friends are more than seven times as likely to transition from a non-daily smoker to a daily smoker at a later time point (O'Loughlin, Karp, Koulis, Paradis, & DiFranza, 2009). However, in another longitudinal study conducted in six European countries, the peer influence paradigm was challenged; the influence of peers' smoking was found significant in only one country. The authors suggested that the homophily in smoking was due to the selection process such that adolescents choose friends with similar smoking behaviors rather than the other way around (de Vries et al., 2006).

Therefore, the primary goal of the present study was to fill this gap by metaanalytically investigating the effects of actual or perceived smoking behaviors among

8

peers on adolescent smoking behaviors. Prior studies emphasize that adolescents might differ in substance-related cognitions and behaviors depending on the specific stage they are in and the direct experience of substance consumption they might have (Gibbons & Gerrard, 1995; Spijkerman, Eijnden, Overbeek, & Engels, 2007; Stern, Prochaska, Velicer, & Elder, 1987). Therefore, the current study separately examined the effects of peer smoking on adolescent smoking initiation, defined as smoking onset, acquisition, or uptake, and continuation, defined as smoking maintenance or escalation. Specifically, given the evidence that normative influence is usually found to be stronger for adolescents who have no prior direct experience with substance use (Spijkerman et al., 2007), we also examined whether peer behavior exerts greater influence on adolescent smoking initiation compared to their impacts on continuation behaviors.

Furthermore, prior studies have not quantified the magnitude of these effects; therefore, we seek to establish the extent of the association between peer behavior and adolescent smoking initiation and continuation. To do so, we focused on studies with the strongest designs for answering that question. Longitudinal observational studies have two advantages over cross-sectional ones. First, showing simple cross-sectional correlations between peers' and adolescents' own behaviors does not allow scholars to establish clear temporal precedence between the two focal variables, i.e., whether peers influenced adolescents' own behavior or peers were selected on the basis of common behavior. Second, longitudinal studies permit examining how long the influence of peer behaviors might last and whether the magnitude varies depending on when measures are taken.

Social and Cultural Dimensions of Influence: Interpersonal Closeness and

Collectivism Orientation

Although adolescents might generally be sensitive to influence of peer behavior on smoking initiation and continuation, the extent to which they conform to such influence may depend on a range of factors that include both interpersonal dynamics as well as broader cultural influences. Our first hypothesized moderator of the strength of the relationship between normative peer influence and smoking behavior is the interpersonal closeness of peers, also referred to as social proximity of normative referents in several social normative theories (Goldstein, Cialdini, & Griskevicius, 2008; Rimal & Real, 2003, 2005; J. C. Turner, 1991). People respond to social pressure differently depending on the subjective importance or value they attach to an interpersonal relationship (Leary & Baumeister, 2000). The interpersonal closeness of different types of peers may affect the ultimate influence of peer crowds, classmates, general friends, and close friends, with closer ties yielding more sizable influences because of long-lasting contact, greater intimacy and emotional attachment, and more time and energy invested in the relationship (Brechwald & Prinstein, 2011; Terry & Hogg, 1999). Other studies have also contended that the quality of the relationship might matter more at the stage of smoking initiation, where mimicry and social conformity tend to play a more decisive role, compared to the stage of smoking continuation where the direct nonsocial experience of smoking comes into play (Flay et al., 1994; Krohn, Skinner, Massey, & Akers, 1985). Therefore, we propose to test whether the interpersonal closeness of peers and relationship quality moderated the association of peer behavior influence with smoking initiation and continuation.

Considering that the social influence of peer behaviors is likely to depend on the

value given to relationships within a community, cultural orientations may play an important moderating role. Culture can work as a mental software that affects our ways of perceiving the world and other people (Bond & Smith, 1996; Chen, 2012; Eisenberg, Fabes, & Spinrad, 2007; Hofstede, 2001; Hofstede, Hofstede, & Minkov, 2010), As a result, the cultural environment in which adolescents develop may influence the degree of peer influence experienced by these adolescents. In particular, the magnitude of social influence should be greater in societies that value interdependent relationships and place group goals ahead of personal goals. In this regard, the collectivism-individualism orientation is a highly relevant culture dimension. Individualistic groups view the self as a unique entity and value independence, whereas collectivistic groups view the self as embedded within a group and give precedence to harmony within groups (Hofstede, 1980; Schwartz, 1990; Triandis, 1995). Findings from cross-cultural studies of social conformity indicate that individualistic societies prioritize personal decisions independent of normative factors, whereas collectivist societies tend to reward conformity more (Bond & Smith, 1996; Bongardt, Reitz, Sandfort, & Deković, 2014; Qiu, Lin, & Leung, 2013; Riemer, Shavitt, Koo, & Markus, 2014; Triandis, 1995).

The Present Meta-Analysis

This meta-analysis quantified the average association between peers' cigarette smoking behavior and adolescents' subsequent cigarette smoking initiation and continuation behaviors, and explored potential sources of effect size heterogeneity. We synthesized studies that used rigorous longitudinal panel designs analyzing whether peers' actual or perceived smoking behavior at an earlier time point (time 1) is associated with adolescents smoking initiation or continuation between time 1 (T1) and time 2 (T2).

We also examined the association between peer behavior and adolescents' subsequent smoking behaviors as a function of the level of interpersonal closeness in peer relationships and national collectivism levels in the diverse countries from which the adolescents were sampled. We used a widely-adopted cultural measure of collectivism. the Hofstede National Culture Dimension Index, to characterize the culture of individual countries (de Mooij & Hofstede, 2010, 2011, Hofstede, 1980, 2001; Hofstede et al., 2010; Kirkman, Lowe, & Gibson, 2006; Taras, Kirkman, & Steel, 2010). This collectivismindividualism measure assesses whether individuals perceive themselves as an integral part of a strong cohesive society, make decisions based on context rather than content, and attach higher priority to group preferences (Hofstede & McCrae, 2004). Other conceptually similar measures include tightness-looseness (Gelfand et al., 2011) and GLOBE in-group collectivism practices (House, Hanges, Javidan, Dorfman, & Gupta, 2004), which also provide comparable national-level culture indices¹. Potential nationallevel confounds in the context of adolescent smoking (Forster & Wolfson, 1998; Hamamura, 2012; Warren et al., 2000), including adolescent smoking prevalence, cigarette affordability, level of cigarette advertising regulation, and economic factors were also taken into account. We also supplemented the national culture indices with measures of ethnicity, as previous studies show that people from European origins (whose families originate primarily from the individualistic cultures of the U.S. and Western Europe) are often more individualistic than people from Asian, African American or Latin American backgrounds (Flay et al., 1994; Griesler & Kandel, 1998; Landrine, Richardson, Klonoff, & Flay, 1994; Unger et al., 2001).

Besides the aforementioned theoretical factors, this meta-analysis also explored

methodological and descriptive moderators identified by previous studies as being potentially implicated in the magnitude of the effect sizes. These factors include methodological decisions such as the measures of peer behavior, time (year) of the firstwave data collection, distance between the two waves, the sampling frame, the participant population, whether the effect sizes reported have been adjusted for other covariates, and the numbers of covariates for which the reported effect sizes were adjusted (Hoffman, 2005; Rigsby & McDill, 1972); study characteristics, such as the publication year and type, and the research areas and institutions of the first authors; and sample demographics, such as age, gender, ethnicity, parent smoking status, and parent education level (Ellickson, Perlman, & Klein, 2003; Engels, Vitaro, Blokland, de Kemp, & Scholte, 2004; Hoffman et al., 2006; Hofmann, Asnaani, & Hinton, 2010; Urberg, Degirmencioglu, & Pilgrim, 1997). Among the sample demographic variables, proportions of ethnic groups were also examined to understand the role of ethnic culture difference in the collectivism-individualism dimension on the peer influence – smoking behavior association.

Method

Studies Retrieval and Selection Procedures

To identify eligible studies, we searched electronic databases including ERIC, Embase, Sociological abstracts, Medline, PubMed, PsycARTICLES, PsycINFO, EBSCO Communication Source, ISI Web of Science, and Scopus. The literature search used key words from the following five groups, trying to capture *adolescents*, *peer influence*, *smoking behaviors*, *longitudinal designs*, and exclude studies that are not empirical: (adolescen* or youth or high school or teen* or child* or development*) and (peer or

friend* or social network or social group or clique or norms or classmate or social influence) and (smok* or cig* or nicotine or tobacco or puff*) and (longitudinal or latent growth or prospective or panel or cohort or transit* or progress* or escalat* or follow-up or lagged or subsequent or time points or time series or wave or across time or over time or time 1 or time one or T1) not (qualitative or focus group or book review or interview). We retrieved all studies that satisfied at least one term from each of the five filters in the title or abstract, and were published before September 1st, 2016. Through the database search, we initially identified 7,274 studies. In addition, following the ancestry approach (Johnson, 1993), we also pulled studies from the reference lists of previous narrative reviews on this topic (Conrad et al., 1992; Hoffman et al., 2006; Kobus, 2003; Leventhal & Cleary, 1980; Mcalister et al., 1979; Simons-Morton & Farhat, 2010; Sussman et al., 1990; Tyas & Pederson, 1998), and this process yielded 985 studies. After combing the literature identified by the prior two steps and checking for duplicates, 2,829 studies were included for initial screening. We then read through the titles, abstracts and keywords to remove studies that were obviously unqualified according to our inclusion criteria, and determine the studies that might be potentially eligible for inclusion; 2,569 studies were excluded after this initial screening stage. The rest of the 260 studies were then assessed against the inclusion criteria in detail by further reading the full texts. Our inclusion criteria were as follows:

1. Studies were included if they were empirical observational studies; studies were excluded if they were book reviews, or reports that used exclusively qualitative methods or narrative review (e.g., Parsai, Voisine, Marsiglia, Kulis, & Nieri, 2008), or the sample had undergone any form of experiment or intervention programs (e.g.,

Abroms, Simons-Morton, Haynie, & Chen, 2005).

- 2. Studies were included if they assessed the association between peer behavior and adolescents' smoking status changes (i.e., initiation and continuation). According to the definitions (Bongardt et al., 2014), studies were excluded if peer behavior was not operationalized as peers' actual or perceived smoking behaviors. Therefore, studies that operationalized peer behavior as 1) peer pressure to smoke, defined as direct and explicit social pressure (e.g., Mazanov & Byrne, 2006), or 2) as peer group membership, which does not directly tap into the presence and prevalence of smoking behaviors within group (e.g., Ludden & Eccles, 2007), or 3) injunctive norm of peer groups, defined as adolescents' perceived approval or disapproval of smoking behaviors from peers without necessarily peers engaging in these behaviors (e.g., Schofffild, Pattison, Hill, & Borland, 2001), were excluded, considering that the influence from these other types of peer norms might take place via very different mechanisms compared to that of the normative influence of peer smoking behavior per se.
- 3. Studies were included if they assessed longitudinal associations with at least two waves of data collection; cross-sectional studies or the cross-sectional data from larger longitudinal studies were excluded (e.g., Alexander, Piazza, Mekos, & Valente, 2001; Lai et al., 2004; Lambros et al., 2009; Slater, 2003).
- 4. Studies were included if they reported adequate statistics (i.e., directly provided the index effect sizes [i.e., odds ratios] and standard errors), or reported sufficient information that allowed us to calculate or convert to odds ratios and standard errors (e.g., contingency tables, Pearson correlations, standardized regression coefficients, risk ratios, etc. for effect size calculation; sample sizes, *p*-values and confidence intervals

for standard error calculation); studies were excluded if effect size information or standard errors (e.g., Bogdanovica, Szatkowski, McNeill, Spanopoulos, & Britton, 2015; Morgenstern et al., 2013; Patton et al., 1998) could not be obtained or calculated and was not supplied by authors upon request.³

- 5. Studies were excluded if they measured adolescent smoking behaviors but reported effect sizes for a combination of behaviors, as we would like to distinguish initiation and continuation as two distinct types of behaviors along the continuum of smoking. Thus, we excluded studies that reported effect sizes from combination measures of poly drug use (Pomery et al., 2005), or reported effect sizes that combined both smoking initiation and continuation (e.g., Holliday, Rothwell, & Moore, 2010; McGloin, Sullivan, & Thomas, 2014; Mercken, Snijders, Steglich, Vertiainen, & de Vries, 2010; Mercken, Steglich, Sinclair, Holliday, & Moore, 2012; Morrell, Lapsley, & Halpern-Felsher, 2016).
- 6. Studies were excluded if the samples' mean age was beyond 10 19 years old during the study period, according to the definition of adolescence provided by the World Health Organization (2016)⁴ (e.g., Mendel, Berg, Windle, & Windle, 2012).

These procedures led to a sample of 71 studies for inclusion. The above steps are summarized in the PRISMA (Moher, Liberati, Tetzlaff, Altman, & PRISMA Group, 2009) flow chart of studies retrieval and selection procedures (Figure 1).

Finally, in an effort to locate more unpublished works in this topic area, we tried three different ways to elicit unpublished effect sizes to be included in our analysis sample: (1) we sent out e-mails to the corresponding authors of the 71 studies that have been identified by literature search as described earlier (and the other authors if the

corresponding author's e-mail address was not deliverable) and asked them whether they had any unpublished works, or if they knew of someone who works in this area and might have relevant unpublished works. If they replied with suggested names, we then followed up with the suggested authors; (2) we posted requests on several listservs of professional associations to elicit unpublished works; 5 (3) we searched for the ProQuest Dissertations and Theses Full-text database, and identified works that both qualify based on our other inclusion criteria and also were not published in any other forms. Through the elicitation process, we were able to obtain additional 15 effect sizes nested within four unpublished studies (i.e., Crossman, 2007; Eaton, 2009; Nonnemaker, 2002; Romer et al., 2008). We then incorporated these unpublished works into our sample for analysis. In total, we obtained 75 studies which yielded 237 effect sizes (184 initiation and 53 continuation) as some studies provided multiple odds ratios or regression coefficients for different sub-groups or different peer behavior measurements. The earliest study included in our sample was published in 1984, and the most recent one was published in July 2016. Tables 1 and 2 present the full lists of the included studies and effect sizes.

Effect Sizes and Data Analysis Considerations

Among the several most commonly used metrics for representing effect sizes, we chose the odds ratio (OR) as the index of effect size in our analysis. Most studies used dichotomous dependent variables, and we converted other forms of effect sizes and standard errors obtained from primary studies into ORs based on effect size transformation formulas (Borenstein, Hedges, Higgins, & Rothstein, 2009; Card, 2012). To facilitate good distributional properties such as normality, we analyzed the natural log transformation of the odds ratio, i.e., $\ln OR$, although we report mean effect sizes in the

original OR metric for ease of interpretation.

As some studies reported multiple effect sizes from the same sample or examined several sub-populations or different behavior transitions (e.g., experimenters to established smokers, or non-daily smokers to daily smokers etc.) within the same study, some of the 237 effect sizes we obtained are not fully independent. Rather, they are nested within the 75 studies. To use all the available effect sizes in our sample without biasing the estimation, we applied the robust variance estimation (RVE) technique proposed by Hedges, Tipton, and Johnson (2010). The RVE approach allows inclusion of dependent effect sizes by correcting the standard errors when the correlations between effect sizes are unknown or could not be estimated (Samson, Ojanen, & Hollo, 2012; Tanner-Smith & Tipton, 2014). Considering that the most prevalent type of statistical dependence occurred in our sample was "hierarchical effects", where a primary study reported different effect sizes from multiple independent samples (e.g., effect sizes reflecting associations between peer smoking and smoking initiation in girls and boys separately), we implemented the hierarchical effects weights in modeling our metaregressions. This approach moves from traditional weights and variances for each effect size i, $w_i = \frac{1}{SE_i^2}$, to $w_{ij} = \frac{1}{(V_j + \tau^2 + \omega^2)}$, where V_j is the mean of within-cluster random sampling variance for each cluster j, τ^2 is the estimate of the between-study variance component, and ω^2 is between-study within-cluster variance component (Tanner-Smith & Tipton, 2014). This indicates that to better address the hierarchical nature of effect sizes, three sources of variation are taken into consideration; while V_i represents the random sampling error, τ^2 and ω^2 reflect the degree of heterogeneity from both the between-study and within-study residuals (Hedges et al., 2010; Uttal et al., 2013). We

applied the RVE approach with small-sample corrections (Tipton, 2015) to calculate weighted-mean effect sizes using mixed-effects models which could simultaneously explain variation in effect sizes by estimating the fixed-effects of focal covariates, and account for variation from the three random-effects variance components. We used the I^2 statistic, which quantifies the percentage of non-random variation in the point estimate relative to the total variation, to describe the impact of heterogeneity (Higgins & Thompson, 2002; Huedo-Medina, Sánchez-Meca, Marín-Martínez, & Botella, 2006). In the presence of heterogeneity, we further conducted moderator analyses under the RVE approach. All the analyses were conducted in R with the *robumeta* package (Z. Fisher & Tipton, 2016) to perform hierarchical mixed-effects meta-regressions using RVE approach with small-sample corrections and the *meta* package (Schwarzer, 2014) to perform statistical tests and implement the trim-and-fill method in the evaluation of publication bias.

In addition, a large number of studies (42 out of 75) reported adjusted effect sizes from multiple regressions. This situation is long-standing in the area, and meta-analysts have not yet achieved consensus on a universal approach for dealing with this issue. The ideal scenario would be to synthesize only unadjusted data because with the presence of other covariates, there is usually no way to determine the exact effect between the variables of primary interest. However, using only studies reporting unadjusted effect sizes would have led to great loss of data. Further, there is value in including adjusted effect sizes, which come from more sophisticated analyses designed to represent associations in a realistic, confound-free way (Aloe & Becker, 2011). We thus first explored alternate ways to present the adjusted effect sizes, such as calculating the semi-

partial correlation index proposed by Aloe and Becker (2009, 2011, 2012). This index converts an adjusted effect size into a partial effect size relating the outcome to the unique components of the focal predictor variable, beyond the other predictors in the model. Unfortunately, very few studies in our sample (N = 4) provided the information necessary to calculate the partial effect sizes. Thus, to increase confidence in our conclusions, we conducted moderator analyses to examine whether the two types of effect sizes (i.e., adjusted versus unadjusted) differed. We also classified and coded covariates into four general categories (i.e., demographics, smoking-related covariates, general environmental covariates, and smoking-related environmental covariates), and examined whether the number of covariates in each of the four categories moderated the effects of peer influence.

Moderators

Potential moderators were independently coded by four coders, with each pair of coders having average k = .76 and all ks > .71 between coders used. The disagreements were resolved by coders discussing inconsistencies together.

Theory Based Moderators

Interpersonal closeness of peers. We first coded interpersonal closeness of peers into four categories: general peers, classmates, friends, and close friends. General peers was defined as peers of the same age who were not specifically classmates or friends; classmates was defined as schoolmates or classmates; friends was defined as general friends or peers in the same cliques when the study did not specify close relationships; close friends was defined as adolescents' friends with close relationship especially when they were asked to nominate a certain number of best friends and then to

recall their smoking behaviors. Romantic partners and siblings were also categorized as *close friends*. During moderator analyses, we combined the first three categories into *general friends and peers* considering that they all demonstrated similar patterns.

Collectivism. Following prior practices in cross-cultural comparison studies (e.g., Bond & Smith, 1996; Khan & Khan, 2015; Oyserman, Coon, & Kemmelmeier, 2002), we operationalized the concept of culture using nation as a proxy. We first identified the countries where each study was conducted. We then used the Hofstede index (Hofstede, 2001; Hofstede et al., 2010) to assign national collectivism scores for each subsample from which the effect sizes were calculated. Thus, we retrieved scores for each sample using the country comparison tool from the Hofstede Centre (http://geert-hofstede.com/national-culture.html), which range from 0 to 100 with 50 as the midpoint and higher scores representing higher levels of collectivism. To supplement this method, we also obtained two additional indices of culture. Specifically, we retrieved country-level *tightness* scores from Gelfand et al. (2011) and the *GLOBE in-group collectivism practices* scores from House et al. (2004). We also collected information about ethnic group proportions in each sample, and performed moderator analyses with this ethnic culture proxy.

In addition, because considering that national-level collectivism-individualism division may mask a number of other confounded but equally potent influences, we also searched for relevant external country-level statistics, and collected data for the following four factors for each country. Specifically, we recorded the latest tobacco-smoking prevalence in youth (collected from the Global Health Observatory (GHO) data provided by the World Health Organization). Further, we recorded the excise tax for cigarette

purchase (collected from The Tobacco Atlas; Eriksen, Mackay, Schluger, Gomeshtapeh, & Drope, 2015), the level of tobacco advertising regulation (collected from the Tobacco Atlas), and GDP per capita (collected from the World Bank national accounts data; World Bank, 2015). These factors were controlled in the national-level culture moderator analysis in the evaluation of the robustness of the results.

Considering that the two smoking behavioral stages might be qualitatively distinct, and that the importance of the above moderators might vary based on the stages of adolescent substance use engagement (Brechwald & Prinstein, 2011; Maxwell, 2002; Ryan, 2001; Zimmerman & VáSquez, 2011), we first examined whether these theoretical moderators have uniform or different effects across smoking initiation and continuation behaviors, before looking into their moderation effects in the initiation and continuation samples separately.

Methodological Moderators

Peer behavior measurement. We identified the description of how peer behavior was measured in the method section of each study, and coded this variable as a categorical variable with three categories: *smoking or not, proportion of peer smoking* (including number of peers smoking), and *amount of cigarettes consumed by peers*.

Year of 1st wave. We recorded the year the study was initially conducted as a continuous variable.

Sampling frame. We identified the description of how the sample was drawn and coded this variable as a categorical variable with four categories: *school students*, *public phone directory*, *other* or *not identified*. The last three categories were later combined into a single category *other* in the moderator analyses due to insufficient sample sizes in

these categories especially in the continuation sample.

Participant population. We identified the description of the participant population in each study and coded this variable as a categorical variable with four categories: *national*, *regional*, *community*, and *school*.

Effect size adjusted by covariates. We recorded effect sizes (ESs) as *adjusted* when they came from multiple regressions controlling for other covariates. When *adjusted* ESs were reported, we recorded the *total number of covariates* and then decomposed the total number into numbers for each of the four following categories: *demographic covariates* (e.g., age, gender), *smoking-related covariates* (e.g., previous experimentation on cigarettes), *general environmental covariates* (e.g., family SES, parent education), and *smoking-related environmental covariates* (e.g., school smoking policy, general smoking prevalence in the local area).

Time distance between two waves. We recorded this as a continuous variable in the unit of months.

Study Descriptive Moderators

Publication type. We recorded the studies as either *unpublished* or *published*.

First author research area. We recorded *first author's research area* as a categorical variable with six categories: *psychology, public health, medicine, communication, sociology, other,* and *not identified.* The last four categories were later grouped into one category *other* in the moderator analyses due to insufficient studies in these categories.

First author institution. We recoded *first author's institution* as a categorical variable with three categories: *university*, *research center* and *other*. The last two

categories were later grouped into one category *other* in the moderator analyses due to insufficient studies in these categories.

Publication year. We recorded the publication year of the study as a continuous variable

Age. We recorded the age of the adolescents in the sample. When studies provided a range of ages, we took the mean point of the range.

Gender. For each sample, we recorded the proportion of males as a continuous variable.

Ethnicity. For each sample, we recorded the proportions of participants from European background, African background, Hispanic background, Asian background and other respectively as continuous variables. This set of ethnic proportions variables not only served as the study descriptive moderators that depict the sample composition in each study, they were also used within each study as a potential culture moderator of peer influence, supplementing our analyses of national culture.

Parent smoking. For each sample, we recorded the proportion of adolescents who had at least one parent who smoked as a continuous variable. If proportions of both mother and father smoking were available, we recorded the higher value.

Parent education. For each sample, we recorded the proportion of adolescents who had at least one parent with at least some college education as a continuous variable. If proportions of both mother and father education were available, we recorded the higher value.

Results

Sample Characteristics

Sample descriptive statistics are presented in Table 3 at the effect size level (k =

184 for initiation and k = 53 for continuation). As shown in Table 3, more effect sizes were obtained from published studies, but our efforts resulted in 6% unpublished effect sizes in total. Among the published studies, most of them were conducted by researchers who work at universities in the area of public health. For initiation (versus continuation) effect sizes, we observed relatively more publications from scholars in the area of psychology compared to those in the continuation effect sizes. A majority of the effect sizes were from studies assessing population effects at the national level. Most of these studies were conducted with adolescent populations in school settings. The average length between the two waves of observations was more than two years for both initiation and continuation effect sizes. Most of the initiation effect sizes we obtained came from multiple regressions controlling for other covariates, while in the continuation sample, the majority of the effect sizes were unadjusted. More than half of the effect sizes in the initiation sample pertained to proportion or number of peers who smoked, whereas most of the effect sizes in the continuation sample were assessed by dichotomous measures of whether peers did or did not smoke. The mean age of the adolescents in both samples was approximately 14-15 years old, and the gender composition was relatively balanced in both samples. Among studies that reported parental smoking status, we found that an average of 46% and 61% of the adolescents reported having at least one parent who smoked in initiation and continuation samples respectively. Further, nearly 60% of the adolescents reported having at least one parent with some college education and above in both samples.

In terms of our theoretical moderators, we observed that first, with respect to social closeness, the smoking behavior of close friends was the most frequently measured

type of peer behavior. In addition, as shown in Table 3, our samples had similar representation of individualistic (8 with collectivism scores below 50) and collectivistic (7 with collectivism scores equal to or above 50) countries, and came from various regions of the world (Africa, East Asia, Europe, Middle East, and North America). The collectivism scores at the country level, therefore, spanned relatively evenly across the Hofstede collectivistic-individualistic continuum. However, the majority of effect sizes retrieved were based on U.S. or European samples, resulting in collectivism being low in average. With respect to the representation of ethnic culture, most of the samples had adolescents from a European background. Table 3 provides summary statistics for all moderators, with details about the two focal theoretical moderators, i.e., interpersonal closeness and the collectivism scores. Tables 1 and 2 present moderator information at the individual effect size level.

Weighted-mean effect Size and Heterogeneity

For the initiation sample (71 studies with 184 effect sizes), the weighted-mean effect size was \overline{OR} = 1.96 (95% confidence interval (CI) [1.76, 2.19]) and was statistically different from zero (p < .001). This effect indicates that, for non-smokers at T1, having at least one peer who smoked is associated with about twice greater odds of having initiated smoking by T2. The heterogeneity index was $I^2 = 94\%$, indicating that the effect sizes were more heterogeneous than expected by sampling variability alone. Continuation studies (20 studies with 53 effect sizes) were analyzed in the same way and resulted in similar findings. The weighted-mean effect size was $\overline{OR} = 1.78$ (95% CI [1.55, 2.05]), and was significantly different from zero (p < .001). The non-random variability in relation to the total variability was estimated to be $I^2 = 93\%$. Heterogeneity in both

initiation and continuation samples suggests that there are likely important moderators of the effects observed, and is in support of subsequent moderator analyses to account for the variations.

In addition, as noted earlier, considering that we combined both unadjusted and adjusted effect sizes in the synthesis, to increase confidence in the conclusions, we also examined whether studies with the two types of effect sizes differed. The results indicated that, although studies with adjusted effect sizes on average produced slightly smaller weighted-mean effect sizes, the difference was not statistically significant for either initiation or continuation (initiation: $\overline{OR}_{\text{adjusted}} = 1.90 \text{ versus } \overline{OR}_{\text{unadjusted}} = 2.07; p = 0.48$; continuation: $\overline{OR}_{\text{adjusted}} = 1.76 \text{ versus } \overline{OR}_{\text{unadjusted}} = 1.80; p = 0.87$). We also confirmed that the number of covariates adjusted in each of the four covariate categories (i.e., demographics, individual smoking-related factors, general environmental factors, and smoking-related environmental factors) was uncorrelated with either initiation or continuation effect sizes (see Table 4 and Table 5 for details).

The average and range of effect sizes for each study (marked with adjusted versus unadjusted), as well as the overall weighted-mean effect sizes are displayed in the forest plots in Figure 2 (Panel A for initiation and Panel B for continuation)¹¹.

Publication Bias

Despite our efforts to locate unpublished effect sizes in this area as described earlier, publication bias is a potential threat that any systematic reviews and meta-analytic studies might face with (Rothstein, Sutton, & Borenstein, 2006). Therefore, we used multiple methods to assess and quantify the potential impact of the publication bias in the current study. Considering that none of the currently available methods for publication

bias check has been incorporated into robust variance estimation of clustered data, we conducted publication bias checks at both study and effect size levels. For study level examination, we calculated weighted-mean effect sizes for each study (as displayed in Figure 2), and used the 71 (initiation sample) and 20 (continuation sample) statistically independent aggregated study level effect sizes in the publication bias check. For effect-size-level examination, we examined publication bias with all the 184 effect sizes in initiation sample and 53 effect sizes in continuation sample without assuming statistical dependence.

We first built funnel plots (Light & Pillemer, 2009) at both the study level and effect size level for initiation and continuation samples separately (Figure 3A – 3D). If bias is absent, the plot should take a symmetrical triangular shape or a funnel centered on the mean effect size, with studies that have larger standard errors or smaller sample sizes scatter relatively widely at the bottom and narrower spread of those who have smaller standard errors or larger sample sizes (Egger, Smith, Schneider, & Minder, 1997). By visually inspecting the funnel plots, we observed that, for all four figures, even though most of the effect sizes (as indicated by the solid dots on the plots) roughly followed the form of an inverted funnel, the distributions were slightly skewed to the right, indicating an upward bias in the estimated weighted-mean effect sizes. However, such simple visual inspection might be subjective and error-prone, and is considered a less reliable method of estimating publication bias (Terrin, Schmid, & Lau, 2005).

Therefore, we further employed the nonparametric trim-and-fill procedure developed by Duval and Tweedie (2000a, 2000b) to detect and estimate the potential impact of the publication bias in our analyses. The method first estimates how many

studies it would take to achieve the theoretically assumed symmetry in a funnel plot especially when there is absence of studies with small effect sizes on the left side of the plot, and then estimate the weighted-mean effect size again after filling in these potentially missing effect sizes. Researchers should then be able to determine if the extent of bias undermines the interpretation of the study results (Borenstein et al., 2009; Carpenter, 2012; Duval & Tweedie, 2000a, 2000b).

The trim-and-fill procedure estimated that, on the study level, only three studies were filled in for the initiation sample and two for the continuation sample, as demonstrated by the hollow dots on the left part of the plots on Figures 3A and 3B. After including the three potentially missing studies, the weighted-mean effect size for initiation was \overline{OR} = 1.84 (95% CI [1.68, 2.01]), which was very close to the estimate obtained based on the original initiation sample with the RVE approach ($\overline{OR} = 1.96, 95\%$ CI [1.76, 2.19]). The confidence intervals for the new and original effect size estimates also overlapped with each other and the significance test comparing the original sample and the filled-in sample indicated nonsignificant changes after filling studies with small effect sizes (t(142) = 0.63, p = 0.53). Similarly, the change between the new study-level estimate (\overline{OR} = 1.68, 95% CI [1.45, 1.94]) in the continuation sample and the original estimate ($\overline{OR} = 1.78, 95\%$ CI [1.55, 2.05]) calculated based on the original continuation sample with RVE estimation was also trivial (t(39) = 0.76, p = 0.45). On the effect-size level, the results of trim-and-fill analyses demonstrated that, eighteen effect sizes were assumed to have been produced but gone unpublished in the initiation sample, as shown by the hollow dots on the left side of Figure 3C. With the additional 18 effect sizes, the estimate shrank ($\overline{OR} = 1.79, 95\%$ CI [1.63, 1.90]) compared to the original RVE estimate. although the change was not statistically significant (t(383) = 1.83, p = 0.07). For continuation studies, after including 15 small effect size studies identified by trim-and-fill procedure, as shown by the hollow dots on the left side of Figure 3D, the weighted-mean effect size did become smaller ($\overline{OR} = 1.58$, 95% CI [1.33, 1.65]), but the confidence intervals still overlapped and the significance test indicated a marginally significant difference (t(117) = 1.93, p = 0.06). Consequently, there is evidence of some publication bias, especially on the effect size level, but the bias seems to have affected the results minimally.

Moderator Analyses

Theoretical moderators. We then conducted moderator analyses to account for the observed effect size heterogeneity. We first examined whether the interpersonal closeness of normative referents in relation to the target population (i.e., *Close Friends* versus *General Friends and Peers*) might affect the extent to which peer influence takes effects. Considering that smoking initiation and continuation behaviors might be qualitatively distinct behaviors, we also examined whether interpersonal closeness of peers has the same moderation effect across two smoking behaviors. We found that while the main moderation effect was not significant ($\beta = 0.11$, t(30) = 1.27, p = 0.21), its interaction with behavior type was significant ($\beta = -0.44$, t(11) = -2.49, p = 0.03). We then further decomposed this interaction effect by examining initiation and continuation samples separately, and summarized the results in Tables 4 (initiation) and 5 (continuation). As can be seen in Table 4, the moderating effect of interpersonal closeness of normative referents was significantly positive in initiation studies such that smoking peers with closer social distance had larger impacts on adolescents' smoking

initiation. Post-hoc comparisons of the *Close Friends* and *General Friends and Peers* categories in initiation studies revealed that the weighted-mean effect size for *Close Friends* is significantly higher compared to that of *General Friends and Peers* $(\overline{OR}_{Close} = 2.20 \text{ versus } \overline{OR}_{General} = 1.78; p = .04)$. However, interpersonal closeness was not a significant moderator in the continuation sample (Table 5).

We then examined the potential moderating effects of national culture, the continuous collectivism scores as defined in the Hofstede index. We first visualized the univariate relation between the collectivism scores and effect sizes, and observed upward positive associations for both initiation (Figure 4A) and continuation (Figure 4B). Moderator analysis further confirmed that collectivism levels significantly and positively moderated the associations between peer behavior and both smoking initiation and continuation behaviors ($\beta = 0.01$, t(13) = 2.94, p = 0.01), with no significant interaction with behavior type (continuation vs. initiation; $\beta = 0.00$, t(5) = 0.33, p = 0.76). Consistent with our predictions, the impact of peers' smoking was stronger in countries known to have higher collectivism scores. After controlling for potential country-level confounds, including the smoking prevalence in the adolescent population, the affordability of cigarettes, the level of cigarette advertising regulation, and GDP per capita, the patterns still held ($\beta = 0.01$, t(8) = 2.99, p = 0.02 combining initiation and continuation samples). Further, there was no significant interaction with behavior type (initiation vs. continuation; $\beta = 0.00$, t(5) = 0.03, p = 0.22), which speaks to the robustness of the significant moderation effect of country-level collectivism. We then replicated our analyses of the collectivism scores with the other culture indices of tightness and GLOBE in-group collectivism practices, combining initiation and continuation samples. Like

collectivism, *tightness* was a significant moderator of peer influence (β = 0.09, t(7) = 4.15, p < .01), with no significant interaction with behavior type (β = 0.11, t(2) = 1.83, p = 0.22). The moderation analysis using the *GLOBE in-group collectivism practices* scores showed the same pattern although it was marginally significant (β = 0.17, t(4) = 2.42, p = 0.07). As with collectivism and *tightness*, the *GLOBE in-group collectivism practices* did not interact with behavior type; β = 0.17, t(3) = 1.34, p = 0.27).

In sum, the consistent patterns of results converge to confirm that, adolescents in societies that are closely knit and prioritize group-oriented values are more likely to be influenced by peer behavior. By contrast, adolescents in more individualist cultures are more self-oriented, and are less likely to initiate and continue to smoke if their peers smoke. This significant and positive moderation effect of collectivism was observed for both smoking initiation and continuation samples (see Tables 4 and 5).

Exploratory moderators. We also conducted exploratory analyses to examine potential moderation effects of methodological factors and study descriptive characteristics. The results are summarized in Tables 4 and 5. For methodological moderators, the measurement of peer behavior significantly moderates in initiation studies, with dichotomous measures (i.e., having peers smoke or nor at T1) yielding larger weighted-mean effect size compared to that of the proportion of peers smoking and amount of cigarette consumption measures (Table 4). Although the same pattern was also observed in the continuation sample (i.e., studies that used dichotomous measures of peer smoking behavior on average produced the largest effect sizes), the difference among effect sizes of different measurement categories was not statistically significant (Table 5). Interestingly, the varying time duration between baseline and follow-up observations did

not show significant moderation for either smoking initiation or continuation, which might serve as an indication of the endurance of peer influence on adolescent smoking behaviors over time.

Moderator analyses on ethnic group proportions (i.e., the "ethnic culture" variable) suggested that, the association between peer behavior and smoking initiation was significantly weaker in samples with higher proportions of adolescents with a European background (p = 0.02; Table 4). The same pattern was also observed in the continuation studies sample, though the moderation effect was marginally significant (p = 0.07; Table 5). The proportions of adolescents with an Asian background was found to significantly moderate the effect of peer behavior on smoking initiation, such that stronger effects were detected in samples with higher proportions of adolescents with an Asian background (p = 0.03; Table 4), and the same pattern also held in the continuation studies though with a marginally significant effect (p = 0.08; Table 5). These findings dovetailed, and to some degree corroborated, the patterns observed in the moderation effects of collectivism levels based on national-level measures described earlier, as populations with a European background have been consistently found to have higher levels of individualistic orientation whereas Asians are considered to be more collectivistic (Bond & Smith, 1996; Triandis, 1993; Vargas & Kemmelmeier, 2013). Published studies on average reported larger effect sizes compared to unpublished studies in both initiation and continuation samples, but such differences were not statistically significant (initiation: $\overline{OR}_{\text{published}} = 1.99 \text{ versus } \overline{OR}_{\text{unpublished}} = 1,67, p = 0.17; \text{ continuation: } \overline{OR}_{\text{published}} = 1.81$ versus $\overline{OR}_{\text{unpublished}} = 1.48$, p = 0.29). Finally, for both initiation and continuation. adolescents tended to be less affected by peer smoking if their parents did not smoke and

if the education level of either parent was beyond high school. However, these associations were not significant.

Discussion

Adolescence is a transition period during which adolescents start to move away from total emotional dependence on their parents to navigate their independent roles in society. Thus, peers often fulfill needs for social validation and acceptance and are considered the most valued social referents (Fuligni & Eccles, 1993). The influence of peers is so potent that peer behaviors become a major risk factor for smoking initiation and continuation in adolescence. Smoking peers demonstrate tobacco use behaviors that nonsmoker adolescents try to learn and imitate, and intentionally or unintentionally establish a smoking norm that pressures adolescents who do not smoke in addition to increasing the availability of cigarettes. Once smoking begins, socialization and peer selection processes are likely to further reinforce the adolescents' decisions to continue to smoke in the company of their peers.

Understanding and quantifying the effect of peer behavior on adolescent smoking initiation and continuation are essential due to the high burden of smoking on morbidity and mortality and the fact that early initiation is associated with a number of adverse outcomes (e.g., Ellickson, Tucker, & Klein, 2001; Milberger, Biederman, Faraone, Chen, & Jones, 1997; Park, Romer, & Lim, 2013). Most of the reviews in this area, however, have focused on cross-sectional studies and did not distinguish the temporal precedence of the smoking behaviors of the adolescents versus their peers. Furthermore, most existing reviews or syntheses examining effects of peers on smoking behaviors are narrative and come to conclusions based on "vote-counting" (Lipsey & Wilson, 2001). The present study applied a systematic and rigorous meta-analytic method and examined

high quality longitudinal studies of varying duration. In an attempt to more precisely synthesize and quantify the association of peer behavior with smoking initiation and continuation, we also employed the robust variance estimation approach (RVE) with small-sample corrections, a mathematically sound and well-validated method for modeling within-study dependence among effect sizes (Hedges et al., 2010; Samson et al., 2012; Scammacca, Roberts, & Stuebing, 2014; Tanner-Smith & Tipton, 2014; Tipton, 2015). Finally, examining potential moderators of the effect allows us to advance theories of social influence on risk taking during adolescence.

In aggregate, we found significant effects of peer smoking on adolescent smoking initiation and continuation behaviors with appreciable magnitude longitudinally: adolescents were about two times more likely to initiate or continue smoking at a later time if their peers or friends smoked. In addition, we show the important role of peers on both initiation and continuation with longitudinal measures, further validating the theoretical and practical value of this predictor. Indeed, peers appear to have long lasting effect, with the average lengths of time between T1 and T2 in our study being 31 months (SD = 28) for initiation studies and 25 months (SD = 24) for continuation studies.

We also identified factors moderating the associations between peer behavior and the two types of smoking behaviors. Specifically, interpersonal closeness of peers was a significant moderator for smoking initiation such that smoking onset was more likely when there was a close connection to friends or peers who smoked. Collectivism levels significantly moderated the association between peer behavior and both smoking behaviors, such that the influence of peer smoking on both initiation and continuation was found to be stronger for more collectivistic populations.

Theoretical Implications of Our Findings

The findings from the present synthesis have several implications for theories of normative social influence as well as for campaigns and interventions that make use of normative appeals, especially targeting adolescent populations.

Equally strong influence of peer behavior on smoking initiation and **continuation**. Previous studies suggested that the importance of peers might differ based on the stages of adolescent substance use engagement. In particular, normative influence was found in several studies targeting different substance use domains to be stronger and more predictive for substance-naïve youths with diminishing impacts as smoking stage advances (Brechwald & Prinstein, 2011; K. M. Jackson et al., 2014; Lloyd-Richardson, Papandonatos, Kazura, Stanton, & Niaura, 2002; Spijkerman et al., 2007; Zimmerman & VáSquez, 2011). Our meta-analysis results suggested otherwise. We found that the point estimate of weighted-mean effect size from the initiation sample ($\overline{OR} = 1.96$) was relatively larger than that of the continuation sample ($\overline{OR} = 1.78$), but they were not significantly different from one another (p = .29). These results suggested that peer smoking is strongly and equally associated with adolescents' both subsequent smoking initiation and continuation behaviors, and highlighted the role of descriptive peer norms in guiding behaviors by hinting what might be socially adaptive and serving as a heuristic cue across different stages of smoking (Cialdini, Reno, & Kallgren, 1990; Rimal & Lapinski, 2015). In addition, once smoking begins, the adolescents may spend more time with peers who smoke or have better access to cigarettes, further increasing their likelihood of smoking continuation. At this stage, the smoking behaviors of target adolescents and their peers are likely to mutually reinforce each other.

Interpersonal closeness of normative referents matters for initiation. Our meta-analysis revealed that closer peers tend to produce significantly higher influence compared to more general friends or peers on smoking initiation. This finding aligns with predictions from several social psychological theories supporting the importance of proximal normative reference groups as having greater potential to influence behaviors (e.g., Cialdini & Trost, 1998; Festinger, 1954; Latané, 1981; Rimal & Lapinski, 2015; J. C. Turner, Hogg, Oakes, Reicher, & Wetherell, 1987), and is consistent with findings suggested in previous studies (e.g., Holliday et al., 2010; Simons-Morton & Farhat, 2010). Closer friendships are usually more persistent, involve more values and emotions attached to shared experiences, imply a greater relational investment, promote accuracy of normative perceptions, facilitate exposure to each other's attitudes and behaviors, and thus normative information about smoking is more likely to be internalized in their own value systems (Borsari & Carey, 2003). Together these factors may help to explain the greater impact observed for initiation.

By contrast, interpersonal closeness was not found to be a significant moderator of the association between peer smoking and adolescents' own smoking continuation behavior. One explanation might be that the intimacy or closeness between peers matters more during initiation as a result of increased opportunities to be exposed to the smoking behavior of close peers, and adolescents might be more likely to please their close friends than general peers through conformity. However, after initial engagement, smoking behaviors might be maintained or escalated more by psychological and physiological addiction, relaxation and pleasure during smoking (Krohn et al., 1985), with any visible peer smokers serving to justify and reinforce the legitimacy of the behavior. In other

words, once initiated, smoking by any peers might provide similar smoking cues to induce cravings. Our findings further increase the granularity of the effects of peer behavior by highlighting the different roles of interpersonal closeness of peers played on adolescents smoking initiation and continuation behaviors.

Cultural values influence susceptibility to normative effects for both **initiation and continuation.** Our study indicated that peer behavior had stronger associations with both smoking initiation and continuation behaviors in more collectivist cultures. The fact that the results based on both "national culture" and "ethnic culture" taxonomies show a consistent pattern helps delineate a more complete picture of the role of collectivism-individualism culture dimension in the peer influence processes. This result demonstrated that the level of collectivism, as a central source of cultural variation in human cognitions and behaviors (Schimmack, Oishi, & Diener, 2005), exercises great influence on the degree to which individuals are sensitive to peer behaviors around them and how much value they attach to social conformity across two smoking behaviors. Individuals from more collectivistic cultures also have more interdependent self-construal, demonstrate stronger identification with normative referents, and thus are more likely to conform to normative influence from their peers. Descriptive peer norms of smoking appear to exert a more powerful impact on behaviors within such populations (Bagozzi, Wong, Abe, & Bergami, 2000; Bond & Smith, 1996; Bongardt et al., 2014; Markus & Kitayama, 1991; Park & Levine, 1999; Qiu et al., 2013; Riemer et al., 2014; Triandis, 1995). These findings also highlight the importance of considering cultural variables in theories of peer influence during adolescence; whereas interpersonal variables did not moderate the relationship between peer behavior and adolescents' risk of smoking

continuation, cultural influence matters.

Practical Implications of Our Findings

Implications for the measurement of peer behavior. Our examination of measurement moderators found that the dichotomous measure of peer behavior (i.e., peers smoke or not) produced significantly larger effect sizes across studies than the proportions measure and the amount of cigarette consumption measure did, which perhaps are more difficult to estimate or recall. This is consistent with Rigsby and McDill's (1972) suggestion that the ability to detect effects as well as to obtain unbiased peer influence estimates might depend on carefully choosing the measures. The measures that asked about the proportions of peers who smoke or specific number of cigarettes consumed by peers might be able to offer more nuance in terms of the dose of exposure in peer smoking (Hoffman, 2005). Such measurements, however, may tap into qualitatively different constructs and also introduce more recall bias and bring in measurement error through a more demanding task (M. O. Jackson, 2013). Complementing the measurement techniques reviewed, a recent growing trend in quantifying the influence of peer behaviors is a social network approach that gathers selfreported and observed behaviors for both the adolescents and their peers. This method permits validation through comparing the perceived and actual behaviors in the peer group, and also provides more extensive network metrics (such as density, centrality, transitivity, etc.) to capture the closeness of relationships as well as the position of the adolescents in their friendship circles (e.g., Bramoullé, Djebbari, & Fortin, 2009; Goldsmith-Pinkham & Imbens, 2013; Leonardi-Bee et al., 2011; Mercken et al., 2010, 2012; Schaefer, Adams, & Haas, 2013; Seo & Huang, 2012).

Implications for anti-smoking campaign or intervention strategies. The results from this meta-analysis also provide insights for the design and implementation of campaigns or interventions aiming to curb smoking initiation and continuation among adolescents. First of all, although campaigns and interventions targeting smoking prevention in adolescents often use normative appeals with general peers as reference groups, our analysis suggests that that referring to close peers may be more efficacious. In addition, our results indicate that the magnitude of peer influence may be moderated by different factors based on the stage of smoking behavior, with different stages requiring different approaches. For example, using socially proximal reference groups in the normative messages may be especially efficacious for campaigns aimed at smoking prevention. Secondly, cultural tailoring may be especially important for developing effective smoking-prevention programs for increasingly culturally diverse adolescent populations. It may be beneficial to consider cultural differences before utilizing descriptive norm messages in an intervention or campaign. For example, campaigns or interventions to prevent smoking initiation or continuation in adolescents from collectivistic cultures may need to apply extra caution to avoid incidentally implying high smoking prevalence among their peers. Avoiding the creation of such descriptive norms in collectivistic groups may also be achieved by emphasizing that high numbers of peers do not smoke.

Limitations and Future Directions

There are several limitations to the current meta-analysis that should be acknowledged. First, although it would be ideal to meta-analyze only unadjusted estimates of effect sizes, there are practical barriers to obtaining access to the raw unadjusted data. In our synthesis, despite our efforts to obtain the data directly from

authors, a substantial proportion of qualified studies only had adjusted effect sizes. To reduce information loss, we synthesized unadjusted and adjusted ORs. Moderator analyses comparing adjusted and unadjusted ORs indicated no significant difference between the two types of effect sizes in either our initiation and continuation samples. These results alleviated our concern with limitations in the combination of two types of effects, but future studies should, whenever possible, synthesize unadjusted data or distinguish the contributions of the different covariates.

A second concern in this synthesis is that, although we employed multiple methods to search for unpublished studies and other forms of grey literature, there might still be a potential threat from publication bias. Fortunately, the results of the systematic trim-and-fill procedures at both study and effect size levels, as well as the fact that the published effect sizes were not significantly larger than the unpublished ones, reduced this concern to a great extent such that although we did observe some publication bias in our samples, particularly on the effect size level, such bias affected our results trivially.

Moreover, there are limitations to our analysis of cultural factors. Although it would be ideal to examine the role of culture orientation by having primary measures of collectivism in each study sample, none of the studies in our review included direct collectivism measures. Therefore, following common practice, we relied on national culture as a proxy for individually-assessed cultural values. There are potential threats introduced by this approach. First, national culture is based on politically defined geographic boundaries and may be an imperfect measure of collectivism-individualism (Khan & Khan, 2015; Sheth & Sethi, 1973). Fortunately, the results of using ethnic group as a proxy for ethnic culture generally corroborated our conclusions based on the national

culture proxy. Second, country-level analyses are vulnerable to the ecological fallacy threat (Brewer & Venaik, 2012, 2014; Piantadosi, Byar, & Green, 1988), which denotes invalid projection of national-level data into individual-level data from participants who do not identify with the assumed cultural values for the nation. Third, we acknowledge that the validity of our national culture moderator analysis rests on the validity of an external national culture index. Although the consistent patterns we observed with two other cultural measures increases our confidence in the conclusions based on the Hofstede index, future studies should replicate these analyses with direct measures of cultural orientation. Such replications would also be well served by examining a broader range of countries and conditions that may affect smoking in adolescence.

In the past, cross-cultural comparison studies often involve a single cross-group comparison between samples from two countries (Brewer & Venaik, 2012; Georgas, Vijver, & Berry, 2004; Oyserman et al., 2002; Yang & Laroche, 2011). Against this backdrop, our meta-analytic approach expands the scope of the comparisons and is performed with better controls for country-level factors. In addition, it also reduces the threat of case-category confounds (i.e., when a unique case from a single sample is used to represent the category).

In addition to the points stated above, for future studies, manipulating interpersonal closeness and collectivism level directly may shed further light on the processes underlying the influence of descriptive peer norms as well as provide the ground for more solid causal claims. Moreover, considering that injunctive norms are another type of important normative influence capturing approval for a behavior (Cialdini et al., 1991), it might be a fruitful future direction to explore this type of influence on

adolescent smoking behaviors.

Concluding Remarks

The current study presented the first meta-analysis that systematically synthetized the effects of peer influence, defined as impact of actual or perceived smoking behaviors of peers on adolescents' own smoking initiation and continuation behaviors, using high quality longitudinal research designs. Our results have substantially increased our confidence in the robustness of descriptive norm influence and may serve to inform health communication efforts and policies moving forward. We were also able to identify interpersonal and cultural moderators that offer valuable theoretical and practical implications. We hope that the results from this work will contribute to the development of theories on the impact of descriptive norms at the developmental stage of adolescence, and provide guidelines for anti-smoking campaigns and interventions to leverage peer influence in the direction of health promotion.

References

Note: References marked with an asterisk indicate studies included in the meta-analysis. The intext citations to studies selected for meta-analysis are not preceded by asterisks.

- Abroms, L., Simons-Morton, B., Haynie, D. L., & Chen, R. (2005). Psychosocial predictors of smoking trajectories during middle and high school. *Addiction*, *100*, 852–861. http://doi.org/10.1111/j.1360-0443.2005.01090.x
- Akers, R. L. (1998). Social learning and social structure: A general theory of crime and deviance. Boston, MA, US: Northeastern University Press.
- Alexander, C., Piazza, M., Mekos, D., & Valente, T. (2001). Peers, schools, and adolescent cigarette smoking. *Journal of Adolescent Health*, *29*, 22–30. http://doi.org/10.1016/S1054-139X(01)00210-5
- Aloe, A. M., & Becker, B. J. (2009). Teacher verbal ability and school outcomes: Where is the evidence? *Educational Researcher*, *38*, 612–624. https://doi.org/10.3102/0013189X09353939
- Aloe, A. M., & Becker, B. J. (2011). Advances in combining regression results in metaanalysis. In M. Williams & W. Vogt, *The SAGE Handbook of Innovation in Social Research Methods* (pp. 331–352). London, UK: SAGE Publications.
- Aloe, A. M., & Becker, B. J. (2012). An effect size for regression predictors in metaanalysis. *Journal of Educational and Behavioral Statistics*, *37*, 278–297. https://doi.org/10.3102/1076998610396901
- *Ayatollahi, S. A., Rajaeifard, A., & Mohammadpoorasl, A. (2005). Predicting the stages of smoking acquisition in the male students of Shiraz's high schools, 2003.

 Nicotine & Tobacco Research, 7, 845–851.

 http://doi.org/10.1080/14622200500330233

- Bagozzi, R. P., Wong, N., Abe, S., & Bergami, M. (2000). Cultural and situational contingencies and the theory of reasoned action: Application to fast food restaurant consumption. *Journal of Consumer Psychology*, *9*, 97–106. http://doi.org/10.1207/S15327663JCP0902_4
- Bandura, A. (1977). Social learning theory. Englewood Cliffs, NJ, US: Prentice-Hall.
- Bandura, A. (1985). Social foundations of thought and action: A social cognitive.

 Englewood Cliffs, NJ, US: Prentice Hall.
- *Bauman, K. E., Carver, K., & Gleiter, K. (2001). Trends in parent and friend influence during adolescence: The case of adolescent cigarette smoking. *Addictive Behaviors*, *26*, 349–361. http://doi.org/10.1016/S0306-4603(00)00110-6
- Bauman, K. E., & Ennett, S. T. (1996). On the importance of peer influence for adolescent drug use: Commonly neglected considerations. *Addiction*, *91*, 185–198. http://doi.org/10.1046/j.1360-0443.1996.9121852.x
- *Bernat, D. H., Erickson, D. J., Widorne, R., Perry, C. L., & Forster, J. L. (2008).

 Adolescent smoking trajectories: Results from a population-based cohort study. *Journal of Adolescent Health*, 43, 334–340.

 http://doi.org/10.1016/j.jadohealth.2008.02.014
- *Bidstrup, P. E., Frederiksen, K., Siersma, V., Mortensen, E. L., Ross, L., Vinther-Larsen, M., ... Johansen, C. (2009). Social-cognitive and school factors in initiation of smoking among adolescents: A prospective cohort study. *Cancer Epidemiology Biomarkers & Prevention*, 18, 384–392. http://doi.org/10.1158/1055-9965.EPI-08-0584
- *Blitstein, J. L., Robinson, L. A., Murray, D. M., Klesges, R. C., & Zbikowski, S. M.

- (2003). Rapid progression to regular cigarette smoking among nonsmoking adolescents: Interactions with gender and ethnicity. *Preventive Medicine*, *36*, 455–463. http://doi.org/10.1016/S0091-7435(02)00041-5
- Bogdanovica, I., Szatkowski, L., McNeill, A., Spanopoulos, D., & Britton, J. (2015).

 Exposure to point-of-sale displays and changes in susceptibility to smoking:

 Findings from a cohort study of school students. *Addiction*, *110*, 693–702.

 https://doi.org/10.1111/add.12826
- Bond, R., & Smith, P. B. (1996). Culture and conformity: A meta-analysis of studies using Asch's (1952b, 1956) line judgment task. *Psychological Bulletin*, 119, 111–137. http://doi.org/10.1037/0033-2909.119.1.111
- Bongardt, D. van de, Reitz, E., Sandfort, T., & Deković, M. (2014). A meta-analysis of the relations between three types of peer norms and adolescent sexual behavior.

 Personality and Social Psychology Review, 19, 203–234.

 http://doi.org/10.1177/1088868314544223
- Borenstein, M., Hedges, L. V., Higgins, J. P. T., & Rothstein, H. R. (2009). *Introduction to Meta-Analysis*. Chichester, UK: John Wiley & Sons, Ltd.
- Borsari, B., & Carey, K. B. (2003). Descriptive and injunctive norms in college drinking:

 A meta-analytic integration. *Journal of Studies on Alcohol*, 64, 331–341.
- Bramoullé, Y., Djebbari, H., & Fortin, B. (2009). Identification of peer effects through social networks. *Journal of Econometrics*, *150*, 41–55. http://doi.org/10.1016/j.jeconom.2008.12.021
- Brechwald, W. A., & Prinstein, M. J. (2011). Beyond homophily: A decade of advances in understanding peer influence processes. *Journal of Research on Adolescence*,

- 21, 166–179. http://doi.org/10.1111/j.1532-7795.2010.00721.x
- Breslau, N., & Peterson, E. L. (1996). Smoking cessation in young adults: Age at initiation of cigarette smoking and other suspected influences. *American Journal of Public Health*, 86, 214–220. http://doi.org/10.2105/AJPH.86.2.214
- Brewer, P., & Venaik, S. (2012). On the misuse of national culture dimensions.

 International Marketing Review, 29, 673–683.

 http://doi.org/10.1108/02651331211277991
- Brewer, P., & Venaik, S. (2014). The ecological fallacy in national culture research.

 Organization Studies, 35, 1063–1086. http://doi.org/10.1177/0170840613517602
- *Bricker, J. B., Peterson Jr., A. V., Andersen, M. R., Rajan, K. B., Leroux, B. G., & Sarason, I. G. (2006). Childhood friends who smoke: Do they influence adolescents to make smoking transitions? *Addictive Behaviors*, *31*, 889–900. http://doi.org/10.1016/j.addbeh.2005.07.011
- Brown, B. B. (1990). Peer groups and peer cultures. In S. S. Feldman & G. R. Elliott (Eds.), *At the threshold: The developing adolescent* (pp. 171–196). Cambridge, MA, US: Harvard University Press.
- Brown, B. B., Clasen, D. R., & Eicher, S. A. (1986). Perceptions of peer pressure, peer conformity dispositions, and self-reported behavior among adolescents.

 Developmental Psychology, 22, 521–530. http://doi.org/10.1037/0012-1649.22.4.521
- Card, N. A. (2012). *Applied meta-analysis for social science research*. New York, NY, US: Guilford Press.
- Carpenter, C. J. (2012). A trim and fill examination of the extent of publication bias in

- communication research. *Communication Methods and Measures*, *6*, 41–55. http://doi.org/10.1080/19312458.2011.651347
- Centers for Disease Control and Prevention (CDC) (2013). Tobacco product use among middle and high school students United States, 2011 and 2012. *MMWR*. *Morbidity and Mortality Weekly Report*, 62, 893–897.
- *Chang, F.-C., Lee, C.-M., Lai, H.-R., Chiang, J.-T., Lee, P.-H., & Chen, W.-J. (2006). Social influences and self-efficacy as predictors of youth smoking initiation and cessation: A 3-year longitudinal study of vocational high school students in Taiwan. *Addiction*, *101*, 1645–1655. http://doi.org/10.1111/j.1360-0443.2006.01607.x
- Chassin, L., Presson, C. C., Pitts, S. C., & Sherman, S. J. (2000). The natural history of cigarette smoking from adolescence to adulthood in a Midwestern community sample: Multiple trajectories and their psychosocial correlates. *Health Psychology*, 19, 223–231. http://doi.org/10.1037/0278-6133.19.3.223
- Chein, J., Albert, D., O'Brien, L., Uckert, K., & Steinberg, L. (2011). Peers increase adolescent risk taking by enhancing activity in the brain's reward circuitry: Peer influence on risk taking. *Developmental Science*, *14*, F1–F10. http://doi.org/10.1111/j.1467-7687.2010.01035.x
- Chen, X. (2012). Culture, peer interaction, and socioemotional development. *Child Development Perspectives*, 6, 27–34. http://doi.org/10.1111/j.1750-8606.2011.00187.x
- *Chen, X. G., Stanton, B., Fang, X. Y., Li, X. M., Lin, D. H., Zhang, J. T., ... Yang, H. M. (2006). Perceived smoking norms, socioenvironmental factors, personal

- attitudes and adolescent smoking in China: A mediation analysis with longitudinal data. *Journal of Adolescent Health*, *38*, 359–368. http://doi.org/10.1016/j.jadohealth.2005.03.010
- *Chen, X., & Jacques-Tiura, A. J. (2014). Smoking initiation associated with specific periods in the life course from birth to young adulthood: Data from the National Longitudinal Survey of Youth 1997. *American Journal of Public Health*, 104, e119-126. https://doi.org/10.2105/AJPH.2013.301530
- *Chun, J., & Chung, I.-J. (2013). Gender differences in factors influencing smoking, drinking, and their co-occurrence among adolescents in South Korea. *Nicotine & Tobacco Research*, *15*, 542–551. http://doi.org/10.1093/ntr/nts181
- Cialdini, R. B., Kallgren, C. A., & Reno, R. R. (1991). A focus theory of normative conduct: A theoretical refinement and reevaluation of the role of norms in human behavior. *Advances in Experimental Social Psychology*, *24*, 201–234. http://doi.org/10.1016/S0065-2601(08)60330-5
- Cialdini, R. B., Reno, R. R., & Kallgren, C. A. (1990). A focus theory of normative conduct: Recycling the concept of norms to reduce littering in public places.

 Journal of Personality and Social Psychology, 58, 1015–1026.

 http://doi.org/10.1037/0022-3514.58.6.1015
- Cialdini, R. B., & Trost, M. R. (1998). Social influence: Social norms, conformity and compliance. In D. T. Gilbert, S. T. Fiske, & G. Lindzey (Eds.), *The handbook of social psychology, Vols. 1 and 2 (4th ed.)* (pp. 151–192). New York, NY, US: McGraw-Hill.
- Coambs, R. B., Li, S., & Kozlowski, L. T. (1992). Age interacts with heaviness of

- smoking in predicting success in cessation of smoking. *American Journal of Epidemiology*, 135, 240–246.
- Conrad, K. M., Flay, B. R., & Hill, D. (1992). Why children start smoking cigarettes:

 Predictors of onset. *British Journal of Addiction*, 87, 1711–1724.

 http://doi.org/10.1111/j.1360-0443.1992.tb02684.x
- *Cowdery, J. E., Fitzhugh, E. C., & Wang, M. Q. (1997). Sociobehavioral influences on smoking initiation of Hispanic adolescents. *Journal of Adolescent Health*, *20*, 46–50. http://doi.org/10.1016/S1054-139X(96)00086-9
- *Crossman, A. F. (2007). The parent-child relationship and substance use: A test of the long-term mediating effects of self-esteem using data from the National Longitudinal Study of Adolescent Health. Arizona State University. Retrieved from ProQuest Dissertations & Theses Full Text.
- *D'Amico, E. J., & McCarthy, D. A. (2006). Escalation and initiation of younger adolescents' substance use: The impact of perceived peer use. *Journal of Adolescent Health*, *39*, 481–487. http://doi.org/10.1016/j.jadohealth.2006.02.010
- de Mooij, M., & Hofstede, G. (2010). The Hofstede model: Applications to global branding and advertising strategy and research. *International Journal of Advertising*, 29, 85. http://doi.org/10.2501/S026504870920104X
- de Mooij, M., & Hofstede, G. (2011). Cross-cultural consumer behavior: A review of research findings. *Journal of International Consumer Marketing*, *23*, 181–192. http://doi.org/10.1080/08961530.2011.578057
- de Vries, H., Candel, M., Engels, R., & Mercken, L. (2006). Challenges to the peer influence paradigm: results for 12–13 year olds from six European countries from

- the European Smoking Prevention Framework Approach study. *Tobacco Control*, 15, 83–89. https://doi.org/10.1136/tc.2003.007237
- *Deutsch, A. R., Chernyavskiy, P., Steinley, D., & Slutske, W. S. (2015). Measuring peer socialization for adolescent substance use: A comparison of perceived and actual friends' substance use effects. *Journal of Studies on Alcohol and Drugs*, 76, 267–277.
- *de Vries, H., Candel, M., Engels, R., & Mercken, L. (2006). Challenges to the peer influence paradigm: Results for 12–13 year olds from six European countries from the European smoking prevention framework approach study. *Tobacco Control*, *15*, 83–89. http://doi.org/10.1136/tc.2003.007237
- *Distefan, J. M., Gilpin, E. A., Choi, W. S., & Pierce, J. P. (1998). Parental influences predict adolescent smoking in the United States, 1989-1993. *Journal of Adolescent Health*, 22, 466–474. http://doi.org/10.1016/S1054-139X(98)00013-5
- Duval, S., & Tweedie, R. (2000a). A nonparametric "trim and fill" method of accounting for publication bias in meta-analysis. *Journal of the American Statistical Association*, 95, 89–98. http://doi.org/10.1080/01621459.2000.10473905
- Duval, S., & Tweedie, R. (2000b). Trim and fill: A simple funnel-plot-based method of testing and adjusting for publication bias in meta-analysis. *Biometrics*, 56, 455– 463. http://doi.org/10.1111/j.0006-341X.2000.00455.x
- *Eaton, J. A. (2009). The effect of peer and parental smoking on adolescent smoking initiation: Exploring potential moderators. University of New Hampshire.

 Retrieved from ProQuest Dissertations & Theses Full Text.
- Egger, M., Smith, G. D., Schneider, M., & Minder, C. (1997). Bias in meta-analysis

- detected by a simple, graphical test. *BMJ*, *315*, 629–634. http://doi.org/10.1136/bmj.315.7109.629
- Eisenberg, N., Fabes, R. A., & Spinrad, T. L. (2007). Prosocial development. In *Handbook of Child Psychology*. New York, NY, US: John Wiley & Sons.
- *Ellickson, P. L., McGuigan, K., & Klein, D. J. (2001). Predictors of late-onset smoking and cessation over 10 years. *Journal of Adolescent Health*, *29*, 101–108. http://doi.org/10.1016/S1054-139X(00)00199-3
- Ellickson, P. L., Perlman, M., & Klein, D. J. (2003). Explaining racial/ethnic differences in smoking during the transition to adulthood. *Addictive Behaviors*, *28*, 915–931. http://doi.org/10.1016/S0306-4603(01)00285-4
- Ellickson, P. L., Tucker, J. S., & Klein, D. J. (2001). High-risk behaviors associated with early smoking: Results from a 5-year follow-up. *Journal of Adolescent Health*, 28, 465–473. http://doi.org/10.1016/S1054-139X(00)00202-0
- *Ellickson, P. L., Tucker, J. S., & Klein, D. J. (2008). Reducing early smokers' risk for future smoking and other problem behavior: Insights from a five-year longitudinal study. *Journal of Adolescent Health*, *43*, 394–400. http://doi.org/10.1016/j.jadohealth.2008.03.004
- *Engels, R. C. M. E., Vitaro, F., Blokland, E. D. E., de Kemp, R., & Scholte, R. H. J. (2004). Influence and selection processes in friendships and adolescent smoking behaviour: The role of parental smoking. *Journal of Adolescence*, *27*, 531–544. http://doi.org/10.1016/j.adolescence.2004.06.006
- Eriksen, M., Mackay, J., Schluger, N., Gomeshtapeh, F., & Drope, J. (2015). The tobacco atlas: Revised, expanded, and updated. *Atlanta, USA: American Cancer Society*.

- Falk, E. B., Cascio, C. N., Brook O'Donnell, M., Carp, J., Tinney, F. J., Bingham, C.
 R., ... Simons-Morton, B. G. (2014). Neural responses to exclusion predict susceptibility to social influence. *Journal of Adolescent Health*, *54*, S22–S31. http://doi.org/10.1016/j.jadohealth.2013.12.035
- Falk, E. B., Way, B. M., & Jasinska, A. J. (2012). An imaging genetics approach to understanding social influence. *Frontiers in Human Neuroscience*, *6*, 1–13. http://doi.org/10.3389/fnhum.2012.00168
- Festinger, L. (1954). A theory of social comparison processes. *Human Relations*, 7, 117–140. http://doi.org/10.1177/001872675400700202
- Fisher, L. A., & Bauman, K. E. (1988). Influence and selection in the friend-adolescent relationship: Findings from studies of adolescent smoking and drinking. *Journal of Applied Social Psychology*, *18*, 289–314. http://doi.org/10.1111/j.1559-1816.1988.tb00018.x
- Fisher, Z. & Tipton, E. (2016). Robumeta: Robust variance meta-regression (version 1.6).

 Retrieved from http://cran.r-project.org/web/packages/robumeta/index.html
- *Flay, B. R., Hu, F. B., & Richardson, J. (1998). Psychosocial predictors of different stages of cigarette smoking among high school students. *Preventive Medicine*, 27, A9–A18. http://doi.org/10.1006/pmed.1998.0380
- *Flay, B. R., Hu, F. B., Siddiqui, O., Day, L. E., Hedeker, D., Petraitis, J., ... Sussman, S. (1994). Differential influence of parental smoking and friends' smoking on adolescent initiation and escalation of smoking. *Journal of Health and Social Behavior*, 35, 248–265.
- *Flint, A. J., Yamada, E. G., & Novotny, T. E. (1998). Black-white differences in

- cigarette smoking uptake: Progression from adolescent experimentation to regular use. *Preventive Medicine: An International Journal Devoted to Practice and Theory*, *27*, 358–364. http://doi.org/10.1006/pmed.1998.0299
- Forster, J. L., & Wolfson, M. (1998). Youth access to tobacco: Policies and politics.

 Annual Review of Public Health, 19, 203–235.

 https://doi.org/10.1146/annurev.publhealth.19.1.203
- Forster, J. L., Wolfson, M., Murray, D. M., Wagenaar, A. C., & Claxton, A. J. (1996).

 Perceived and measured availability of tobacco to youths in 14 Minnesota

 communities: the TPOP Study. Tobacco Policy Options for Prevention. *American Journal of Preventive Medicine*, 13, 167–174.
- Fuligni, A. J., & Eccles, J. S. (1993). Perceived parent-child relationships and early adolescents' orientation toward peers. *Developmental Psychology*, 29, 622–632. https://doi.org/10.1037/0012-1649.29.4.622
- Gelfand, M. J., Raver, J. L., Nishii, L., Leslie, L. M., Lun, J., Lim, B. C., ... Yamaguchi, S. (2011). Differences between tight and loose cultures: A 33-Nation Study. *Science*, 332, 1100–1104. https://doi.org/10.1126/science.1197754
- Georgas, J., Vijver, F. J. R. van de, & Berry, J. W. (2004). The ecocultural framework, ecosocial indices, and psychological variables in cross-cultural research. *Journal of Cross-Cultural Psychology*, *35*, 74–96. https://doi.org/10.1177/0022022103260459
- Gibbons, F. X., & Gerrard, M. (1995). Predicting young adults' health risk behavior.

 Journal of Personality and Social Psychology, 69, 505–517.

 http://doi.org/10.1037/0022-3514.69.3.505

- *Goldade, K., Choi, K., Bernat, D. H., Klein, E. G., Okuyemi, K. S., & Forster, J. (2012).

 Multilevel predictors of smoking initiation among adolescents: Findings from the

 Minnesota Adolescent Community Cohort (MACC) study. *Preventive Medicine*,

 54, 242–246.
- Goldsmith-Pinkham, P., & Imbens, G. W. (2013). Social networks and the identification of peer effects. *Journal of Business & Economic Statistics*, *31*, 253–264. http://doi.org/10.1080/07350015.2013.801251
- Goldstein, N. J., Cialdini, R. B., & Griskevicius, V. (2008). A room with a viewpoint:

 Using social norms to motivate environmental conservation in hotels. *Journal of Consumer Research*, *35*, 472–482. http://doi.org/10.1086/586910
- *Go, M.-H., Green Jr., H. D., Kennedy, D. P., Pollard, M., & Tucker, J. S. (2010). Peer influence and selection effects on adolescent smoking. *Drug and Alcohol Dependence*, *109*, 239–242. http://doi.org/10.1016/j.drugalcdep.2009.12.017
- *Go, M.-H., Tucker, J. S., Green Jr., H. D., Pollard, M., & Kennedy, D. (2012). Social distance and homophily in adolescent smoking initiation. *Drug and Alcohol Dependence*, *124*, 347–354. http://doi.org/10.1016/j.drugalcdep.2012.02.007
- Griesler, P. C., & Kandel, D. B. (1998). Ethnic differences in correlates of adolescent cigarette smoking. *Journal of Adolescent Health*, *23*, 167–180. https://doi.org/10.1016/S1054-139X(98)00029-9
- *Gritz, E. R., Prokhorov, A. V., Hudmon, K. S., Jones, M. M., Rosenblum, C., Chang, C. C., ... de Moor, C. (2003). Predictors of susceptibility to smoking and ever smoking: A longitudinal study in a triethnic sample of adolescents. *Nicotine & Tobacco Research*, *5*, 493–506. http://doi.org/10.1080/1462220031000118568

- Hamamura, T. (2012). Are cultures becoming individualistic? A cross-temporal comparison of individualism–collectivism in the United States and Japan. Personality and Social Psychology Review, 16, 3–24. https://doi.org/10.1177/1088868311411587
- *Harakeh, Z., Engels, R. C. M. E., Vermulst, A. A., De Vries, H., & Scholte, R. H. J. (2007). The influence of best friends and siblings on adolescent smoking: A longitudinal study. *Psychology & Health*, *22*, 269–289. http://doi.org/10.1080/14768320600843218
- Harakeh, Z., & Vollebergh, W. A. M. (2012). *Drug and Alcohol Dependence*, *121*, 220–223. https://doi.org/10.1016/j.drugalcdep.2011.08.029
- *Harrabi, I., Chahed, H., Maatoug, J., Gaha, J., Essoussi, S., & Ghannem, H. (2009).

 Predictors of smoking initiation among schoolchildren in Tunisia: A 4 years cohort study. *African Health Sciences*, *9*, 147–152.
- Hedges, L. V., Tipton, E., & Johnson, M. C. (2010). Robust variance estimation in metaregression with dependent effect size estimates. *Research Synthesis Methods*, 1, 39–65. http://doi.org/10.1002/jrsm.5
- *Hiemstra, M., Kleinjan, M., van Schayck, O. C. P., Engels, R. C. M. E., & Otten, R. (2014). Environmental smoking and smoking onset in adolescence: The role of dopamine-related genes, findings from two longitudinal studies. *Plos One*, 9. http://doi.org/10.1371/journal.pone.0086497
- *Hiemstra, M., Otten, R., de Leeuw, R. N. H., van Schayck, O. C. P., & Engels, R. C. M. E. (2011). The changing role of self-efficacy in adolescent smoking initiation.

 *Journal of Adolescent Health, 48, 597–603.

- http://doi.org/10.1016/j.jadohealth.2010.09.011
- *Hiemstra, M., Otten, R., & Engels, R. C. M. E. (2012). Smoking onset and the time-varying effects of self-efficacy, environmental smoking, and smoking-specific parenting by using discrete-time survival analysis. *Journal of Behavioral Medicine*, *35*, 240–251. http://doi.org/10.1007/s10865-011-9355-3
- Higgins, J. P. T., & Thompson, S. G. (2002). Quantifying heterogeneity in a metaanalysis. *Statistics in Medicine*, *21*, 1539–1558. http://doi.org/10.1002/sim.1186
- Hoffman, B. R. (2005). *Multiple methods of measuring peer influence and peer selection*for adolescent smoking (Ph.D.). University of Southern California, Ann Arbor.

 Retrieved from ProQuest Dissertations & Theses Full Text.
- Hoffman, B. R., Sussman, S., Unger, J. B., & Valente, T. W. (2006). Peer influences on adolescent cigarette smoking: A theoretical review of the literature. *Substance Use and Misuse*, *41*, 103–155. http://doi.org/10.1080/10826080500368892
- Hofmann, S. G., Asnaani, A., & Hinton, D. E. (2010). Cultural aspects in social anxiety and social anxiety disorder. *Depression and Anxiety*, *27*, 1117–1127. http://doi.org/10.1002/da.20759
- Hofstede, G. (1980). Motivation, leadership, and organization: Do American theories apply abroad? *Organizational Dynamics*, *9*, 42–63. http://doi.org/10.1016/0090-2616(80)90013-3
- Hofstede, G. (2001). *Culture's consequences: Comparing values, behaviors, institutions and organizations across nations*. Thousand Oaks, CA: SAGE Publications.
- Hofstede, G., Hofstede, G. J., & Minkov, M. (2010). *Cultures and organizations:*Software of the mind (3rd edition). New York: McGraw-Hill.

- Hofstede, G., & McCrae, R. R. (2004). Personality and culture revisited: Linking traits and dimensions of culture. *Cross-Cultural Research*, *38*, 52–88. https://doi.org/10.1177/1069397103259443
- Holliday, J. C., Rothwell, H. A., & Moore, L. A. R. (2010). The relative importance of different measures of peer smoking on adolescent smoking behavior: Crosssectional and longitudinal analyses of a large British cohort. *The Journal of Adolescent Health*, 47, 58–66. http://doi.org/10.1016/j.jadohealth.2009.12.020
- *Hoving, C., Reubsaet, A., & de Vries, H. (2007). Predictors of smoking stage transitions for adolescent boys and girls. *Preventive Medicine*, *44*, 485–489. http://doi.org/10.1016/j.ypmed.2007.02.011
- House, R. J., Hanges, P. J., Javidan, M., Dorfman, P. W., & Gupta, V. (2004). *Culture, Leadership, and Organizations: The GLOBE Study of 62 Societies*. Thousand Oaks, CA: SAGE Publications.
- Huedo-Medina, T. B., Sánchez-Meca, J., Marín-Martínez, F., & Botella, J. (2006).
 Assessing heterogeneity in meta-analysis: Q statistic or I² index? *Psychological Methods*, 11, 193–206. http://doi.org/10.1037/1082-989X.11.2.193
- *Jackson, C. (1998). Cognitive susceptibility to smoking and initiation of smoking during childhood: A longitudinal study. *Preventive Medicine*, *27*, 129–134. http://doi.org/10.1006/pmed.1997.0255
- *Jackson, C., Henriksen, L., Dickinson, D., Messer, L., & Robertson, S. B. (1998). A longitudinal study predicting patterns of cigarette smoking in late childhood. *Health Education & Behavior*, 25, 436–447. http://doi.org/10.1177/109019819802500403

- Jackson, K. M., Roberts, M. E., Colby, S. M., Barnett, N. P., Abar, C. C., & Merrill, J. E. (2014). Willingness to drink as a function of peer offers and peer norms in early adolescence. *Journal of Studies on Alcohol and Drugs*, 75, 404–414.
- Jackson, M. O. (2013). Unraveling peers and peer effects: Comments on Goldsmith-Pinkham and Imbens' "Social networks and the identification of peer effects". *Journal of Business & Economic Statistics*, 31, 270–273.
- Johnson, B. T. (1993). Dstat: Software for the meta-analytic review of research literatures, Version 1.10. Hillsdale, N.J.: Lawrence Erlbaum Assoc Inc.
- *Kandel, D. B., Kiros, G.-E., Schaffran, C., & Hu, M.-C. (2004). Racial/Ethnic differences in cigarette smoking initiation and progression to daily smoking: A multilevel analysis. *American Journal of Public Health*, *94*, 128–135.
- Khan, S. R., & Khan, I. A. (2015). Understanding ethnicity and national culture: A theoretical perspective on knowledge management in the organization.
 Knowledge and Process Management, 22(1), 51–61.
 https://doi.org/10.1002/kpm.1440
- *Killen, J. D., Robinson, T. N., Farish, K., Hayward, C., Wilson, D. M., Hammer, L. D., ... Barr, C. (1997). Prospective study of risk factors for the initiation of cigarette smoking. *Journal of Consulting and Clinical Psychology*, 65, 1011–1016. http://doi.org/10.1037/0022-006X.65.6.1011
- *Kim, H., & Clark, P. I. (2006). Cigarette smoking transition in females of low socioeconomic status: Impact of state, school, and individual factors. *Journal of Epidemiology and Community Health*, 60(suppl 2), ii13–ii19. http://doi.org/10.1136/jech.2005.045658

- Kirke, D. M. (2004). Chain reactions in adolescents' cigarette, alcohol and drug use:

 Similarity through peer influence or the patterning of ties in peer networks? *Social Networks*, *26*, 3–28. http://doi.org/10.1016/j.socnet.2003.12.001
- Kirkman, B. L., Lowe, K. B., & Gibson, C. B. (2006). A quarter century of Culture's Consequences: a review of empirical research incorporating Hofstede's cultural values framework. *Journal of International Business Studies*, *37*(3), 285–320. https://doi.org/10.1057/palgrave.jibs.8400202
- Kobus, K. (2003). Peers and adolescent smoking. *Addiction*, *98*, 37–55. http://doi.org/10.1046/j.1360-0443.98.s1.4.x
- Krohn, M. D., Skinner, W. F., Massey, J. L., & Akers, R. L. (1985). Social learning theory and adolescent cigarette smoking: A longitudinal study. *Social Problems*, 32, 455–473. http://doi.org/10.2307/800775
- Lai, M. K., Ho, S. Y., Lam, T. H., Man, K. L., Sai, Y. H., & Tai, H. L. (2004). Perceived peer smoking prevalence and its association with smoking behaviours and intentions in Hong Kong Chinese adolescents. *Addiction*, *99*, 1195–1205. http://doi.org/10.1111/j.1360-0443.2004.00797.x
- Lambros, L., J. Richard, E., Angelos, R., Lazuras, L., Eiser, J. R., & Rodafinos, A. (2009).

 Predicting Greek adolescents' intentions to smoke: A focus on normative processes. *Health Psychology*, 28, 770–778. http://doi.org/10.1037/a0016126
- Landrine, H., Richardson, J. L., Klonoff, E. A., & Flay, B. (1994). Cultural diversity in the predictors of adolescent cigarette smoking: The relative influence of peers.

 Journal of Behavioral Medicine*, 17(3), 331–346.

 https://doi.org/10.1007/BF01857956

- Latané, B. (1981). The psychology of social impact. *American Psychologist*, *36*, 343–356. http://doi.org/10.1037/0003-066X.36.4.343
- Leary, M. R., & Baumeister, R. F. (2000). The nature and function of self-esteem: Sociometer theory. In M. P. Zanna (Ed.), *Advances in experimental social psychology* (Vol. 32, pp. 1–62). San Diego, CA, US: Academic Press.
- Leonardi-Bee, J., Jere, M. L., & Britton, J. (2011). Exposure to parental and sibling smoking and the risk of smoking uptake in childhood and adolescence: A systematic review and meta-analysis. *Thorax*, *66*, 847–855. http://doi.org/10.1136/thx.2010.153379
- Leventhal, H., & Cleary, P. D. (1980). The smoking problem: A review of the research and theory in behavioral risk modification. *Psychological Bulletin*, 88, 370–405. http://doi.org/10.1037/0033-2909.88.2.370
- Light, R. J., & Pillemer, D. B. (2009). Summing up: The science of reviewing research.

 Harvard University Press.
- Lipsey, M. W., & Wilson, D. B. (2001). *Practical meta-analysis*. Thousand Oaks, CA: SAGE Publications.
- Lloyd-Richardson, E. E., Papandonatos, G., Kazura, A., Stanton, C., & Niaura, R. (2002).
 Differentiating stages of smoking intensity among adolescents: Stage-specific psychological and social influences. *Journal of Consulting and Clinical Psychology*, 70, 998–1009. http://doi.org/10.1037/0022-006X.70.4.998
- *Lotrean, L. M., Mesters, I., Ionut, C., & de Vries, H. (2013). Predictability of smoking onset among Romanian adolescents. *Zdravstveno Varstvo*, *53*, 78–88. http://doi.org/10.2478/sjph-2014-0009

- Ludden, A. B., & Eccles, J. S. (2007). Psychosocial, motivational, and contextual profiles of youth reporting different patterns of substance use during adolescence. *Journal of Research on Adolescence*, *17*, 51–87. http://doi.org/10.1111/j.1532-7795.2007.00512.x
- *Mahabee-Gittens, E. M., Xiao, Y., Gordon, J. S., & Khoury, J. C. (2013). The dynamic role of parental influences in preventing adolescent smoking initiation. *Addictive Behaviors*, *38*, 1905–1911. http://doi.org/10.1016/j.addbeh.2013.01.002
- Markus, H. R., & Kitayama, S. (1991). Culture and the self: Implications for cognition, emotion, and motivation. *Psychological Review*, *98*, 224–253. http://doi.org/10.1037/0033-295X.98.2.224
- Maxwell, K. A. (2002). Friends: The role of peer influence across adolescent risk behaviors. *Journal of Youth and Adolescence*, *31*, 267–277. http://doi.org/10.1023/A:1015493316865
- Mazanov, J., & Byrne, D. G. (2006). A cusp catastrophe model analysis of changes in adolescent substance use: Assessment of behavioural intention as a bifurcation variable. *Nonlinear Dynamics, Psychology, & Life Sciences*, 10, 445–470.
- Mcalister, A. L., Perry, C., & Maccoby, N. (1979). Adolescent smoking: Onset and prevention. *Pediatrics*, *63*, 650–658.
- *McNeill, A. D., Jarvis, M. J., Stapleton, J. A., Russell, M. A., Eiser, J. R., Gammage, P., & Gray, E. M. (1988). Prospective study of factors predicting uptake of smoking in adolescents. *Journal of Epidemiology*, *43*, 72–78. http://doi.org/10.1136/jech.43.1.72
- McGloin, J. M., Sullivan, C. J., & Thomas, K. J. (2014). Peer influence and context: the

- interdependence of friendship groups, schoolmates and network density in predicting substance use. *Journal of Youth and Adolescence*, 43(9), 1436–1452.
- *McKelvey, K., Attonito, J., Madhivanan, P., Jaber, R., Yi, Q., Mzayek, F., & Maziak, W. (2014). Determinants of waterpipe smoking initiation among school children in Irbid, Jordan: A 4-year longitudinal analysis. *Drug and Alcohol Dependence*, *142*, 307–313. https://doi.org/10.1016/j.drugalcdep.2014.06.038
- *McKelvey, K., Attonito, J., Madhivanan, P., Yi, Q., Mzayek, F., & Maziak, W. (2015).

 Determinants of cigarette smoking initiation in Jordanian schoolchildren:

 Longitudinal analysis. *Nicotine & Tobacco Research*, ntu165.

 https://doi.org/10.1093/ntr/ntu165
- McSweeney, B. (2002). Hofstede's model of national cultural differences and their consequences: A triumph of faith a failure of analysis. *Human Relations*, *55*(1), 89–118. https://doi.org/10.1177/0018726702551004
- Mendel, J. R., Berg, C. J., Windle, R. C., & Windle, M. (2012). Predicting young adulthood smoking among adolescent smokers and nonsmokers. *American Journal of Health Behavior*, *36*, 542–554. http://doi.org/10.5993/AJHB.36.4.11
- *Mercken, L., Candel, M., Willems, P., & de Vries, H. (2007). Disentangling social selection and social influence effects on adolescent smoking: The importance of reciprocity in friendships. *Addiction*, *102*, 1483–1492. http://doi.org/10.1111/j.1360-0443.2007.01905.x
- Mercken, L., Snijders, T. A. B., Steglich, C., Vertiainen, E., & de Vries, H. (2010).

 Smoking-based selection and influence in gender-segregated friendship networks:

 a social network analysis of adolescent smoking. *Addiction*, *105*, 1280–1289.

- http://doi.org/10.1111/j.1360-0443.2010.02930.x
- Mercken, L., Steglich, C., Sinclair, P., Holliday, J., & Moore, L. (2012). A longitudinal social network analysis of peer influence, peer selection, and smoking behavior among adolescents in British schools. *Health Psychology*, *31*, 450–459. http://doi.org/10.1037/a0026876
- Milberger, S., Biederman, J., Faraone, S. V., Chen, L., & Jones, J. (1997). ADHD is associated with early initiation of cigarette smoking in children and adolescents.

 *Journal of the American Academy of Child & Adolescent Psychiatry, 36, 37–44. http://doi.org/10.1097/00004583-199701000-00015
- *Milton, B., Cook, P. A., Dugdill, L., Porcellato, L., Springett, J., & Woods, S. E. (2004). Why do primary school children smoke? A longitudinal analysis of predictors of smoking uptake during pre-adolescence. *Public Health*, *118*, 247–255. http://doi.org/10.1016/j.puhe.2003.10.006
- *Mohammadpoorasl, A., Fakhari, A., Shamsipour, M., Rostami, F., & Rashidian, H. (2010). Transitions between the stages of smoking in Iranian adolescents.

 *Preventive Medicine, 52, 136–138. http://doi.org/10.1016/j.ypmed.2010.11.024
- *Mohammadpoorasl, A., Nedjat, S., Fakhari, A., Yazdani, K., & Fotouhi, A. (2014).

 Predictors of transition in smoking stages in Iranian adolescents: Latent transition analysis. *Eastern Mediterranean Health Journal*, 20, 330–339.
- Moher, D., Liberati, A., Tetzlaff, J., Altman, D. G., & PRISMA Group. (2009). Preferred reporting items for systematic reviews and meta-analyses: The PRISMA statement. *PLoS Medicine*, *6*, 264–269. http://doi.org/10.1371/journal.pmed.1000097

- *Molyneux, A., Lewis, S., Antoniak, M., Browne, W., McNeill, A., Godfrey, C., ...

 Britton, J. (2003). Prospective study of the effect of exposure to other smokers in high school tutor groups on the risk of incident smoking in adolescence. *American Journal of Epidemiology*, 159, 127–132. http://doi.org/10.1093/aje/kwh035
- Morgenstern, M., Sargent, J. D., Engels, R. C. M. E., Scholte, R. H. J., Florek, E., Hunt, K., ... Hanewinkel, R. (2013). Smoking in movies and adolescent smoking initiation longitudinal study in six European countries. *American Journal of Preventive Medicine*, 44, 339–344. http://doi.org/10.1016/j.amepre.2012.11.037
- Morrell, H. E. R., Lapsley, D. K., & Halpern-Felsher, B. L. (2016). Subjective invulnerability and perceptions of tobacco-related benefits predict adolescent smoking behavior. *The Journal of Early Adolescence*, *36*(5), 679–703. https://doi.org/10.1177/0272431615578274
- *Mrug, S., Borch, C., & Cillessen, A. H. N. (2011). Other-sex friendships in late adolescence: Risky associations for substance use and sexual debut? *Journal of Youth and Adolescence*, 40, 875–888. http://doi.org/10.1007/s10964-010-9605-7
- *Nonnemaker, J. M. (2002). The impact of state excise taxes, school smoking policies, state tobacco control policies and peers on adolescent smoking. University of Minnesota. Retrieved from ProQuest Dissertations & Theses Full Text.
- *O'Loughlin, J., Karp, I., Koulis, T., Paradis, G., & DiFranza, J. (2009). Determinants of first puff and daily cigarette smoking in adolescents. *American Journal of Epidemiology*, 170, 585–597. http://doi.org/10.1093/aje/kwp179
- *O'Loughlin, J., Paradis, G., Renaud, L., & Gomez, L. S. (1998). One-year predictors of smoking initiation and of continued smoking among elementary schoolchildren in

- multiethnic, low-income, inner-city neighbourhoods. *Tobacco Control*, 7, 268–275. http://doi.org/10.1136/tc.7.3.268
- *Otten, R., Engels, R. C. M. E., & Prinstein, M. J. (2008). A prospective study of perception in adolescent smoking. *Journal of Adolescent Health*, *44*, 478–484. http://doi.org/10.1016/j.jadohealth.2008.09.004
- Oyserman, D., Coon, H. M., & Kemmelmeier, M. (2002). Rethinking individualism and collectivism: Evaluation of theoretical assumptions and meta-analyses.

 *Psychological Bulletin, 128), 3–72. https://doi.org/10.1037/0033-2909.128.1.3
- Park, S., & Levine, T. R. (1999). The theory of reasoned action and self-construal:

 Evidence from three cultures. *Communication Monographs*, 66, 199–218.

 http://doi.org/10.1080/03637759909376474
- Park, S., Romer, D., & Lim, S. (2013). Does smoking initiation in adolescence increase risk for depression across the lifespan? Evidence from the south Korean national health and nutrition examination survey. *Journal of Addictions Nursing*, *24*, 142–148. http://doi.org/10.1097/JAN.0b013e3182a4cad3
- *Park, S., Weaver, T. E., & Romer, D. (2009). Predictors of the transition from experimental to daily smoking among adolescents in the United States. *Journal for Specialists in Pediatric Nursing*, *14*, 102–111. http://doi.org/10.1111/j.1744-6155.2009.00183.x
- Parsai, M., Voisine, S., Marsiglia, F. F., Kulis, S., & Nieri, T. (2008). The protective and risk effects of parents and peers on substance use, attitudes, and behaviors of Mexican and Mexican American female and male adolescents. *Youth & Society*, 40, 353–376. http://doi.org/10.1177/0044118X08318117

- Patton, G. C., Carlin, J. B., Coffey, C., Wolfe, R., Hibbert, M., & Bowes, G. (1998).

 Depression, anxiety, and smoking initiation: A prospective study over 3 years. *American Journal of Public Health*, 88, 1518–1522.

 http://doi.org/10.2105/AJPH.88.10.1518
- *Perrine, N. E., & Aloise-Young, P. A. (2004). The role of self-monitoring in adolescents' susceptibility to passive peer pressure. *Personality and Individual Differences*, *37*, 1701–1716. http://doi.org/10.1016/j.paid.2004.03.005
- Pfeifer, J. H., & Allen, N. B. (2012). Arrested development? Reconsidering dual-systems models of brain function in adolescence and disorders. *Trends in Cognitive Sciences*, *16*, 322–329. http://doi.org/10.1016/j.tics.2012.04.011
- Piantadosi, S., Byar, D. P., & Green, S. B. (1988). The ecological fallacy. *American Journal of Epidemiology*, 127, 893–904.
- *Pierce, J. P., Choi, W. S., Gilpin, E. A., Farkas, A. J., & Merritt, R. K. (1996).

 Validation of susceptibility as a predictor of which adolescents take up smoking in the United States. *Health Psychology*, *15*, 355–361.

 http://doi.org/10.1037/0278-6133.15.5.355
- Pierce, J. P., & Gilpin, E. A. (1995). A historical analysis of tobacco marketing and the uptake of smoking by youth in the United States: 1890–1977. *Health Psychology*, 14, 500–508. http://doi.org/10.1037/0278-6133.14.6.500
- Pomery, E. A., Gibbons, F. X., Gerrard, M., Cleveland, M. J., Brody, G. H., & Wills, T. A. (2005). Families and risk: Prospective analyses of familial and social influences on adolescent substance use. *Journal of Family Psychology*, *19*, 560–570. http://doi.org/10.1037/0893-3200.19.4.560

- Presti, D. E., Ary, D. V., & Lichtenstein, E. (1992). The context of smoking initiation and maintenance: Findings from interviews with youths. *Journal of Substance Abuse*, 4, 35–45. https://doi.org/10.1016/0899-3289(92)90026-T
- *Prinstein, M. J., & La Greca, A. M. (2009). Childhood depressive symptoms and adolescent cigarette use: A six-year longitudinal study controlling for peer relations correlates. *Health Psychology*, *28*, 283–291. http://doi.org/10.1037/a0013949
- Qiu, L., Lin, H., & Leung, A. K. Y. (2013). Cultural differences and switching of ingroup sharing behavior between an American (Facebook) and a Chinese (Renren) social networking site. *Journal of Cross-Cultural Psychology*, *44*, 106–121. http://doi.org/10.1177/0022022111434597
- Riemer, H., Shavitt, S., Koo, M., & Markus, H. R. (2014). Preferences don't have to be personal: Expanding attitude theorizing with a cross-cultural perspective.

 *Psychological Review, 121, 619–648. http://doi.org/10.1037/a0037666
- Rigsby, L. C., & McDill, E. L. (1972). Adolescent peer influence processes:

 Conceptualization and measurement. *Social Science Research*, *1*, 305–321. http://doi.org/10.1016/0049-089X(72)90079-8
- Rimal, R. N., & Lapinski, M. K. (2015). A re-explication of social norms, ten years later.

 *Communication Theory, 25, 393–409. http://doi.org/10.1111/comt.12080
- Rimal, R. N., & Real, K. (2003). Perceived risk and efficacy beliefs as motivators of change. *Human Communication Research*, *29*, 370–399. http://doi.org/10.1111/j.1468-2958.2003.tb00844.x
- Rimal, R. N., & Real, K. (2005). How behaviors are influenced by perceived norms: A

- test of the theory of normative social behavior. *Communication Research*, *32*, 389–414. http://doi.org/10.1177/0093650205275385
- Rivis, A., & Sheeran, P. (2003). Descriptive norms as an additional predictor in the theory of planned behaviour: A meta-analysis. *Current Psychology*, *22*, 218–233. http://doi.org/10.1007/s12144-003-1018-2
- Rothstein, H. R., Sutton, A. J., & Borenstein, M. (2006). *Publication bias in meta-analysis: Prevention, assessment and adjustments*. New York, NY, US: John Wiley & Sons.
- *Rose, J. S., Chassin, L., Presson, C. C., & Sherman, S. J. (1999). Peer influences on adolescent cigarette smoking: A prospective sibling analysis. *Merrill-Palmer Quarterly*, 45, 62–84.
- Ryan, A. M. (2001). The peer group as a context for the development of young adolescent motivation and achievement. *Child Development*, 72, 1135–1150. http://doi.org/10.1111/1467-8624.00338
- Samson, J. E., Ojanen, T., & Hollo, A. (2012). Social goals and youth aggression: Metaanalysis of prosocial and antisocial goals. *Social Development*, *21*, 645–666. http://doi.org/10.1111/j.1467-9507.2012.00658.x
- *Sargent, J. D., Beach, M. L., Dalton, M. A., Ernstoff, L. T., Gibson, J. J., Tickle, J. J., & Heatherton, T. F. (2004). Effect of parental R-rated movie restriction on adolescent smoking initiation: A prospective study. *Pediatrics*, *114*, 149–156. http://doi.org/10.1542/peds.114.1.149
- *Sargent, J. D., & Dalton, M. (2001). Does parental disapproval of smoking prevent adolescents from becoming established smokers? *Pediatrics*, 108, 1256–1262.

- http://doi.org/10.1542/peds.108.6.1256
- *Scal, P., Ireland, M., & Borowsky, I. W. (2003). Smoking among American adolescents:

 A risk and protective factor analysis. *Journal of Community Health*, 28, 79–97.

 http://doi.org/10.1023/A:1022691212793
- Scammacca, N., Roberts, G., & Stuebing, K. K. (2014). Meta-analysis with complex research designs dealing with dependence from multiple measures and multiple group comparisons. *Review of Educational Research*, *84*, 328–364. http://doi.org/10.3102/0034654313500826
- Schaefer, D. R., Adams, J., & Haas, S. A. (2013). Social networks and smoking exploring the effects of peer influence and smoker popularity through simulations. *Health Education & Behavior*, 40, 24S–32S. http://doi.org/10.1177/1090198113493091
- Schimmack, U., Oishi, S., & Diener, E. (2005). Individualism: A valid and important dimension of cultural differences between nations. *Personality and Social Psychology Review*, 9, 17–31. http://doi.org/10.1207/s15327957pspr0901_2
- Schofffild, P. E., Pattison, P. E., Hill, D. J., & Borland, R. (2001). The influence of group identification on the adoption of peer group smoking norms. *Psychology & Health*, *16*, 1–16. http://doi.org/10.1080/08870440108405486
- Schwartz, S. H. (1990). Individualism-collectivism critique and proposed refinements.

 Journal of Cross-Cultural Psychology, 21(2), 139–157.

 https://doi.org/10.1177/0022022190212001
- Schwartz, S. H. (1994). Cultural dimensions of values: towards an understanding of national differences. In U. Kim, H. C. Triandis, C. Kagitcibasi, S. C. Choi, & G.

- Yoon, *Individualism and Collectivism: Theoretical and Methodological Issues* (pp. 85–119). Thousand Oaks, CA: SAGE.
- Schwarzer, G. (2014). Meta: Meta-analysis with R (Version 4.0-2). Retrieved from http://cran.r-project.org/web/packages/meta/index.html
- Seo, D.-C., & Huang, Y. (2012). Systematic review of social network analysis in adolescent cigarette smoking behavior. *The Journal of School Health*, 82, 21–27. http://doi.org/10.1111/j.1746-1561.2011.00663.x
- Sheth, J. N., & Sethi, S. P. (1973). Theory of cross-cultural buyer-behavior. In Arch Woodside, J.N, Sheth and Peter Bennett (Eds.), *Consumer and Industrial Buying Behavior* (pp. 369–386). Amsterdam, Netherlands: Elsivier.
- *Siennick, S. E., Widdowson, A. O., Woessner, M., & Feinberg, M. E. (2015).

 Internalizing symptoms, peer substance use, and substance use initiation. *Journal of Research on Adolescence*, n/a-n/a. https://doi.org/10.1111/jora.12215
- *Simons-Morton, B. G. (2002). Prospective analysis of peer and parent influences on smoking initiation among early adolescents. *Prevention Science*, *3*, 275–283. http://doi.org/10.1023/A:1020876625045
- *Simons-Morton, B. G. (2004). The protective effect of parental expectations against early adolescent smoking initiation. *Health Education Research*, *19*, 561–569. http://doi.org/10.1093/her/cyg071
- Simons-Morton, B. G., & Farhat, T. (2010). Recent findings on peer group influences on adolescent smoking. *Journal of Primary Prevention*, *31*, 191–208. http://doi.org/10.1007/s10935-010-0220-x
- Slater, M. D. (2003). Sensation-seeking as a moderator of the effects of peer influences,

- consistency with personal aspirations and perceived harm on marijuana and cigarette use among younger adolescents. *Substance Use and Misuse*, *38*, 865–880. http://doi.org/10.1081/JA-120017614
- Smith, P. B. (2002). Culture's consequences: Something old and something new. *Human Relations*, *55*(1), 119–135. https://doi.org/10.1177/0018726702551005
- Smith, P. B., & Bond, M. H. (1998). Social Psychology Across Cultures (2 edition).
 Boston: Prentice Hall.
- *Song, A. V., Glantz, S. A., & Halpern-Felsher, B. L. (2009). Perceptions of second-hand smoke risks predict future adolescent smoking initiation. *Journal of Adolescent Health*, 45, 618–625. http://doi.org/10.1016/j.jadohealth.2009.04.022
- Spijkerman, R., Eijnden, R. J. J. M. V. den, Overbeek, G., & Engels, R. C. M. E. (2007).

 The impact of peer and parental norms and behavior on adolescent drinking: The role of drinker prototypes. *Psychology & Health*, *22*, 7–29.

 http://doi.org/10.1080/14768320500537688
- Steinberg, L., & Monahan, K. C. (2007). Age differences in resistance to peer influence.

 *Developmental Psychology, 43, 1531–1543. http://doi.org/10.1037/00121649.43.6.1531
- Steinberg, L., & Silverberg, S. B. (1986). The vicissitudes of autonomy in early adolescence. *Child Development*, *57*, 841–851. http://doi.org/10.2307/1130361
- Stern, R. A., Prochaska, J. O., Velicer, W. F., & Elder, J. P. (1987). Stages of adolescent cigarette smoking acquisition: Measurement and sample profiles. *Addictive Behaviors*, *12*, 319–329. http://doi.org/10.1016/0306-4603(87)90046-3
- Sussman, S., Dent, C. W., Stacy, A. W., Burciaga, C., Raynor, A., Turner, G. E., ... al, et.

- (1990). Peer-group association and adolescent tobacco use. *Journal of Abnormal Psychology*, *99*, 349–352. http://doi.org/10.1037/0021-843X.99.4.349
- *Tang, K. C., Rissel, C., Bauman, A., Fay, J., Porter, S., Dawes, A., & Steven, B. (1998).

 A longitudinal study of smoking in year 7 and 8 students speaking English or a language other than English at home in Sydney, Australia. *Tobacco Control*, 7, 35–40. http://doi.org/10.1136/tc.7.1.35
- Tanner-Smith, E. E., & Tipton, E. (2014). Robust variance estimation with dependent effect sizes: Practical considerations including a software tutorial in Stata and SPSS. *Research Synthesis Methods*, *5*, 13–30. http://doi.org/10.1002/jrsm.1091
- Taras, V., Kirkman, B. L., & Steel, P. (2010). Examining the impact of Culture's consequences: A three-decade, multilevel, meta-analytic review of Hofstede's cultural value dimensions. *Journal of Applied Psychology*, 95, 405–439. http://doi.org/10.1037/a0018938
- *Tell, G. S., Klepp, K.-I., Vellar, O. D., & McAlister, A. (1984). Preventing the onset of cigarette smoking in Norwegian adolescents: The Oslo youth study. *Preventive Medicine*, *13*, 256–275. http://doi.org/10.1016/0091-7435(84)90083-5
- Terrin, N., Schmid, C. H., & Lau, J. (2005). In an empirical evaluation of the funnel plot, researchers could not visually identify publication bias. *Journal of Clinical Epidemiology*, *58*, 894–901. http://doi.org/10.1016/j.jclinepi.2005.01.006
- Terry, D. J., & Hogg, M. A. (1999). Attitudes, behavior, and social context: The role of norms and group membership. Psychology Press.
- Tipton, E. (2015). Small sample adjustments for robust variance estimation with metaregression. *Psychological Methods*, 20(3), 375–393.

- https://doi.org/10.1037/met0000011
- Triandis, H. C. (1993). Collectivism and individualism as cultural syndromes. *Cross-Cultural Research*, *27*, 155–180. http://doi.org/10.1177/106939719302700301
- Triandis, H. C. (1995). *Individualism & collectivism* (vol. xv). Boulder, CO, US: Westview Press.
- *Tucker, J. S., Edelen, M. O., Go, M.-H., Pollard, M. S., Green, H. D., & Kennedy, D. P. (2011). Resisting smoking when a best friend smokes: Do intrapersonal and contextual factors matter? *Journal of Research on Adolescence*, *22*, 113–122. http://doi.org/10.1111/j.1532-7795.2011.00761.x
- Turner, J. C. (1991). *Social influence* (first edition). Pacific Grove, Calif: Cengage Learning.
- Turner, J. C., Hogg, M. A., Oakes, P. J., Reicher, S. D., & Wetherell, M. S. (1987).

 *Rediscovering the social group: A self-categorization theory (Vol. x). Cambridge,

 MA, US: Basil Blackwell.
- Turner, L., Mermelstein, R., & Flay, B. (2004). Individual and contextual influences on adolescent smoking. *Annals of the New York Academy of Sciences*, *1021*, 175–197. http://doi.org/10.1196/annals.1308.023
- Tyas, S. L., & Pederson, L. L. (1998). Psychosocial factors related to adolescent smoking:

 A critical review of the literature. *Tobacco Control*, 7, 409–420.

 http://doi.org/10.1136/tc.7.4.409
- Unger, J. B., Rohrbach, L. A., Cruz, T. B., Baezconde-Garbanati, L., Howard, K. A., Palmer, P. H., & Johnson, C. A. (2001). Ethnic variation in peer influences on adolescent smoking. *Nicotine & Tobacco Research: Official Journal of the*

- *Society for Research on Nicotine and Tobacco*, *3*, 167–176. https://doi.org/10.1080/14622200110043086
- Urberg, K. A., Degirmencioglu, S. M., & Pilgrim, C. (1997). Close friend and group influence on adolescent cigarette smoking and alcohol use. *Developmental Psychology*, *33*, 834–844. http://doi.org/10.1037/0012-1649.33.5.834
- US Department of Health and Human Services. (2012). *Preventing tobacco use among youth and young adults*. Atlanta, GA: US Department of Health and Human Services.
- U.S. Department of Health and Human Services. (2014). The health consequences of smoking—50 years of progress: A report of the surgeon general. Atlanta, GA:
 U.S. Department of Health and Human Services, Centers for Disease Control and Prevention, National Center for Chronic Disease Prevention and Health
 Promotion, Office on Smoking and Health. Retrieved from http://www.surgeongeneral.gov/library/reports/50-years-of-progress/
- Uttal, D. H., Meadow, N. G., Tipton, E., Hand, L. L., Alden, A. R., Warren, C., & Newcombe, N. S. (2013). The malleability of spatial skills: A meta-analysis of training studies. *Psychological Bulletin*, 139, 352–402. http://doi.org/10.1037/a0028446
- *Valente, T. W., Fujimoto, K., Soto, D., Ritt-Olson, A., & Unger, J. B. (2013). A comparison of peer influence measures as predictors of smoking among predominately Hispanic/Latino high school adolescents. *Journal of Adolescent Health*, *52*, 358–364. http://doi.org/10.1016/j.jadohealth.2012.06.014
- Vargas, J. H., & Kemmelmeier, M. (2013). Ethnicity and contemporary American culture

- a meta-analytic investigation of horizontal-vertical individualism-collectivism. *Journal of Cross-Cultural Psychology*, 44, 195–222.

 http://doi.org/10.1177/0022022112443733
- *Vitaro, F., Wanner, B., Brendgen, M., Gosselin, C., & Gendreau, P. L. (2004).

 Differential contribution of parents and friends to smoking trajectories during adolescence. *Addictive Behaviors*, *29*, 831–835.

 http://doi.org/10.1016/j.addbeh.2004.02.018
- Warren, C. W., Riley, L., Asma, S., Eriksen, M. P., Green, L., Blanton, C., ... Yach, D. (2000). Tobacco use by youth: A surveillance report from the Global Youth

 Tobacco Survey project. *Bulletin of the World Health Organization*, 78, 868–876.
- *Wills, T. A., Sargent, J. D., Stoolmiller, M., Gibbons, F. X., Worth, K. A., & Dal Cin, S. (2007). Movie exposure to smoking cues and adolescent smoking onset: A test for mediation through peer affiliations. *Health Psychology*, 26, 769–776. http://doi.org/10.1037/0278-6133.26.6.769
- *Wilkinson, A. V., Spitz, M. R., Prokhorov, A. V., Bondy, M. L., Shete, S., & Sargent, J. D. (2009). Exposure to smoking imagery in the movies and experimenting with cigarettes among Mexican heritage youth. *Cancer Epidemiology Biomarkers & Prevention*, *18*, 3435–3443. http://doi.org/10.1158/1055-9965.EPI-09-0766.
- World Health Organization (WHO). (2016). WHO | Adolescent health. Geneva: World Health Organization.
- *Xie, B., Palmer, P., Li, Y., Lin, C., & Johnson, C. A. (2013). Developmental trajectories of cigarette use and associations with multilayered risk factors among Chinese adolescents. *Nicotine & Tobacco Research*, *15*, 1673–1681.

- http://doi.org/10.1093/ntr/ntt035
- Yang, Z., & Laroche, M. (2011). Parental responsiveness and adolescent susceptibility to peer influence: A cross-cultural investigation. *Journal of Business Research*, 64(9), 979–987. https://doi.org/10.1016/j.jbusres.2010.11.021
- *Yu, M., & Whitbeck, L. B. (2016). A prospective, longitudinal study of cigarette smoking status among North American Indigenous adolescents. *Addictive Behaviors*, *58*, 35–41. https://doi.org/10.1016/j.addbeh.2016.02.007
- Zimmerman, G. M., & VáSquez, B. E. (2011). Decomposing the peer effect on adolescent substance use: Mediation, nonlinearity, and differential nonlinearity. *Criminology*, 49, 1235–1273. http://doi.org/10.1111/j.1745-9125.2011.00244.x

Footnotes

¹ To increase our confidence in the conclusions based solely on the Hofstede index (some major critiques of the index: McSweeney, 2002; Schwartz, 1994; Smith, 2002: Smith & Bond, 1998), we identified and applied two other similar national-level collectivism culture value indices in our analysis to examine whether similar or different patterns would emerge. First, the tightness-looseness framework proposed by Gelfand et al. (2011) based on a 33-nation study is conceptually parallel to the Hofstede collectivism-individualism dimension. According to Gelfand et al. (2011), countries with high tightness scores have strong norms and a low tolerance of deviance from conforming to the norms. Therefore, peer influence in tight nations may have greater impacts. Second, the GLOBE index (House et al., 2004) is a widely used cross-cultural comparison framework based on studies of 62 countries, and has been applied by researchers in ways very similar to that of the Hofstede scores over many years. Specifically, the GLOBE model distinguishes two dimensions of collectivism, i.e., institutional collectivism versus in-group collectivism, and is measured with two forms of questions, i.e., practices ("as is"; reflecting current practices) versus values ("should be"; reflecting future expectations). In the current study, we retrieved the scores of the ingroup collectivism practices dimension, which are conceptually more similar to the Hofstede collectivism, and align better with the goals of the current study.

² The * was used as a wildcard here such that the search terms can include more variations of a single word or phrase. For example, adolescen* could exhaust the search for any word that containing the part before the asterisk, such as adolescence, adolescent, adolescents, and so on.

³ We have sent e-mails to the corresponding authors (other authors too if the corresponding author's e-mail address reported was not deliverable) of the studies that we need more information to perform analysis. For example, Ayatollahi, Rajaeifard, and Mohammadpoorasl (2005) satisfied all the other inclusion criteria. However, based on the information provided in the paper, we could not convert F-statistics into odds ratios, which is the uniform effect size form based on which we calculated the weighted-mean effect size. We then sent e-mails to the authors, and they kindly provided the relevant information we need for calculation, thus we were able to include the effect size from this study in our sample for analysis. There were also very few cases where the study qualifies for inclusion by other criteria, however, the e-mail sent was either not deliverable or getting no response or the authors could not extract the information we need due to the long period of time since the study was originally conducted. Thus those few studies (n = 3), were not included in our sample.

⁴ We did include though, two effect sizes that were calculated based on the sample whose mean age was 9 at time 1 from C. Jackson (1998) and Milton et al. (2004), considering that the adolescents were between 10-19 years old at time 2.

⁵ The listservs of professional associations we have posted on were: Social Psychology Network, Society of Behavioral Medicine, Society for Personality and Social Psychology, European Health Psychology, American Academy of Health Psychology, Society for Consumer Psychology, and Society for Experimental Social Psychology.

⁶ We would like to extend special thanks to Dr. Daniel Romer, who kindly provided us with their unpublished datasets for calculation of effect sizes.

⁷ For the studies that reported only adjusted odds ratios in our analyses sample, we contacted the corresponding authors (and the other authors if the corresponding author's e-mail address was not deliverable) to request for unadjusted values. We have incorporated unadjusted odds ratios provided by Drs. Ciska Hoving, Hein de Vries, Liesbeth Mercken, and Asghar Mohammadpoorasl. We are grateful for the kind help from these authors.

⁸ The Hofstede Centre webpage originally provided the individualism scores. For ease of interpretation, we reverse coded this cultural dimension to be collectivism by subtracting the individualism scores from 100.

9 The latest youth current tobacco smoking prevalence for each country was collected from the Global Health Observatory (GHO) data as compiled by the World Health Organization and partners in close consultation with Member States using standard measures across countries and was accessed through http://www.who.int/gho/countries/en/. Country-level excise tax for cigarette purchase and levels of tobacco advertising regulation (conceptualized as the percentage of bans enforced out of 14 types of possible bans on advertising in each country) were obtained with the Tobacco Atlas' online resources http://www.tobaccoatlas.org/topic/taxes/ and http://www.tobaccoatlas.org/topic/regulations/ respectively. The GDP per capita data was accessed through the online World Bank national accounts data, and OECD national accounts data files http://data.worldbank.org/indicator/NY.GDP.PCAP.CD. Due to the limited space, the values we collected for the four variables were not included in the current manuscript, but will be available upon request.

80

statistics of the *tightness* and *GLOBE in-group collectivism practices* scores are summarized in Table 3 and the detailed information of the two indices corresponding to each individual effect size is presented in Tables 1 and 2. Considering that the two indices serve to supplement the results based on the Hofstede collectivism scores, and due to the limited space, description of the two indices is not as detailed as that of the Hofstede collectivism scores in the text and in Table 3. Moderator analyses using the two indices show similar patterns of moderation effects in the overall dataset (initiation and continuation samples combined), thus separate moderator analyses for initiation and continuation samples respectively were only conducted using the Hofstede collectivism scores, which have way fewer missing values compared to the two other indices.

¹¹ The forest plot summarized effect sizes at study level (N = 75). We also displayed all effect sizes from included studies (N = 237) with detailed corresponding moderator levels in Table 1 (initiation studies) and Table 2 (continuation studies).

PEER BEHAVIOR ON ADOLESCENT SMOKING

Table 1

Effect Sizes and Moderator Values (Levels) in Initiation Studies Sample

60		,				,									\ o	/ 0			
	ES	Interpersonal Closeness	Country/ Region	COC	COLTightness	GLOBE	Influence Measure	Author Area	Author Mean % % % % % % % Institution Age Male White Black Hispanic Asian	Mean Age	% Male W	% % /hite Blac	6 % ck Hispa	nic Asia		Parent Parent Frame Smoke Edu	Population		1st Length Wave (month)
Ayatollahi et al. (2005)	0.26 912	Close	Iran	65			Prop/Num	PUBH	UNIV	15.95 100	100					Phone	Regional	2003	∞
Dauman et al. (2001) Age 13	1.26 936	Close	USA	6	5.1	4.2	Dichotomous	PUBH	NN	13					58	Student	National	1994	36
Age 14	0.39 738		USA	6	5.1	4.2	Dichotomous		UNIV	14					61	Student		1994	36
Age 15			NSA	6	5.1	4.2	Dichotomous		UNIV	15					28	Student	National	1994	36
Age 16			NSA	6	5.1	4.2	Dichotomous		UNIV	16					59	Student		1994	36
Age 17	,		USA	6	5.1	2.5	Dichotomous		VIND	17					52	Student		1994	36
Male			USA	6	5.1	4.	Dichotomous			15	100				09	Student		1994	17
Female			USA	6	5.1	4.2	Dichotomous			15					26	Student	National	1994	15
White	0.84 2278		USA	6 0	5.1	4 2 c	Dichotomous		NINS:	15	1		0 0	0	61	Student	National	1994	2 :
Black			USA	200	5.1	4 <u>4</u> 5 0	Dichotomous		NINO NINO	2 ;					25	Student		1994	2 5
Hispanic Bernat et al. (2008)	0.58 461	Close	OSA	6	5.1	4.7	Dichotomous	PUBH	NI ONI O	2		0			53	Student	National	1994	17
Friends, non-smoker vs. triers	0.52 2582	Friends	OSA	6	5.1	4.2	Prop/Num	MED	UNIV	41	41	85				Phone	Community	y 2000	12
Friends, non-smoker vs.	0.98 2328	3 Friends	USA	6	5.1	4.2	Prop/Num	MED	UNIV	14	41 8	85				Phone	Community	y 2000	12
Friends, non-smoker vs. early			Ş	c		,	2	į		-		Ų				2			2
onset	1.24		OSA	6	5.1	1 7	Prop/iv um	MED	ONIA	1		83				Fnone	Community		71
Friends, non-smoker vs. late onset	0.76 2255	Friends	USA	6 0	5.1	4 4 2i c	Prop/Num	MED	UNIX	7 2	4 4	85				Phone	Community	y 2000	2 5
Peers non-smoker vs. creasional			OSA S	,	7.1	1.	riop/ivmii	MED	CINIO	<u> </u>		2				LIDIE	Community		71
users	0.66 2328	3 Peers	NSA	6	5.1	4.2	Prop/Num	MED	ONIS	4	41	82				Phone	Community	y 2000	12
Peers, non-smoker vs. early onset) Peers	USA	6	5.1	4.2	Prop/Num	MED	UNIV	14	41 8	85				Phone	Community		12
Peers, non-smoker vs. late onset	0.46 2255	. Peers	USA	6	5.1	4.2	Prop/Num	MED	UNIV	14	41	85				Phone	Community	y 2000	12
Bidstrup et al. (2009)	1 00 647	esol D	Danmark	36		3 6	Dishotomorie	MED	Contor	7	17	100				Chidon	Motional	2007	4
1st follow up			Denmark	26		9.0	Dichotomous		Center	2 2		100				Student		2004	<u>~</u>
Blitstein et al. (2003)		CIOSC	Cilikin	07		0.0	DE LO COLLO CO			CI				>		Studelli	Mational	1007	01
Close friends	0.34 647	Close	USA	6	5.1	4.2	Prop/Num	PSYCH	UNIV	13.9	40	7	10		59	Student	School	1995	24
Peers			OSA	6	5.1	4.2	Prop/Num	PSYCH	UNIV	13.9			75		59	Student		1995	24
Bricker et al. (2006)	0.58 4744	l Close	NSA	6	5.1	4.2	Dichotomous	PUBH	Center	13	51	91			44	Student	Regional	1984	108
Chang et al. (2006)				ć		•					i					-			7
Close Irlends Peers	1.79 1511	Friends	Taiwan Taiwan	8 8 83		4 4 j u	Dichotomous Pron/Num	PUBH		د.دا د ۱۶	¥ ¥		O O	8 6	2 4 4 4	Student	School	2001	4 7
Chen & Jacques-Tiura (2014))		<u> </u>	iiii day			9	-								-
female: pre-teen initiation vs.	1.35 788	Classmates	USA	6	5.1	4.2	Dichotomous	MED	UNIV	14.7	0	63				NA	National	1997	132
female: teenage initiation vs. low-		ō		ď	,							9				;			,
risk group (nonsmoker)	0.92 1511	Classmates	OSA	6	5.1	4.2	Dichotomous	MED	ONIV	14.7	0	0				NA	National	1997	132
female: young adult initiation vs.	0.18 962	Classmates	OSA	6	5.1	4.2	Dichotomous	MED	UNIV	14.7	0	62				NA	National	1997	132
male: pre-teen initiation vs. low-	777 101	Classmates	V 311	o	1 4	,	Dishotomore	MED	I INITY	7 7 7	100	7.7				Z	Mational	1007	133
risk group (nonsmoker)			OSA	٧	3.1	1, ./i	Dictionomy		OINIA	.,		_				IVA	National	1991	132
male: teenage initiation vs. low- risk group (nonsmoker)	0.88 1221	Classmates	USA	6	5.1	4.2	Dichotomous	MED	UNIV	14.7	100	92				NA	National	1997	132
male: young adult initiation vs. low-risk group (nonsmoker)	0.25 1017	1017 Classmates	USA	6	5.1	4.2	Dichotomous	MED	UNIV	14.7	100	71				NA	National	1997	132
Chun et al. (2013)	0.84 1504	ويوا	South	S	01	7.5	Dishotomorie	SOCI	MNI	2	001		C	001		Student	Cohoo	7007	36
iviaic	0.04		Korea	70	10	7.7	DETROITEDUS		OINIO	0.4.0	100				_	manns		7007	90

Figure 1, 1, 1, 1, 1, 1, 1, 1, 1, 1, 1, 1, 1,		ES	Interpersonal Closeness	al Country/ Region	COLTI	COL Tightness	GLOBE	Influence Measure	Author Area Ir	Author Mean % % % % % nstitution Age Male White Black Hispanic	Mean Age N	% % 1ale Wł	% % 7hite Blac	% sk Hispar	% ic Asiar	% % % Asian Smoke Edu	% Parent Frame Edu	Population	1st Wave (1st Length Wave (month)
Fig. 16 10 10 10 10 10 10 10	Female			South Korea	82	10		Dichotomous	SOCI	UNIV				0	100		Studen		2004	36
ticked 2.39 12.2 1.0 Cons. U.S. 9 1.1 2.0 DeptyDrum PIBH LINY 1.5 1.0 0 0 0 0 0 DeptyDrum 1.99 riferinds 1.1.2 2.0 Cons. U.S. 9 3.1 4.2 PopyDrum PIBH INV 1.6 0	Cowdery et al. (1997) Male, close male friends			USA	6	5.1	4.2		PUBH	UNIV				100	0		Phone		1989	36
1	Male, close female friends			OSA	6	5.1			PUBH	UNIV				100	0		Phone		1989	36
1985 12 13 Chee U.S.A. 9 14 2 Poplykum P.12H U.N.M. 74 0 0 0 0 0 0 0 0 0	Male, boy/girl friends			Ω	6	5.1			PUBH	UNIV				100	0		Phone		1989	36
Part	Female, close male friends			USA	60	5.1	4 4 5 0		PUBH		17.6			100	0 0		Phone	,	1989	36
10 10 10 10 10 10 10 10	Female, boy/girl friends			USA	6	5.1			PUBH	ONIV	17.6			100	0		Phone		1989	36
1.01 1.02	C105S11kili (2007)				c	1	,		ПОЛО	TIMITY							Chidos		1001	5
10 12 17 Frend 18 18 19 19 19 19 19 19	Iviale Femela				٥ م	5.1	4		SYCH								Studen		1994	4 5
10 10 10 10 10 10 10 10	D'Amico et al. (2006)				6	5.1	† 4 ; 2		PUBH	Center							Studen		1774	36
10 10 10 10 10 10 10 10	Finland			Finland	37				PUBH	UNIV	13.3			0	0		Studen		1998	12
1.0 1.0	Denmark			Denmark	56				PUBH	UNIX	13.3			0	0		Studen		1998	17
116 977 Friends 116 977 Friends 116 978 116 978 116 977 Friends 116 978 116 977 Friends	Netherland			Netherlands	20	3.3	∞.		PUBH	UNIV	13.0			0	0		Studen		1998	12
11.6 A) Friends Syain 49 54 54 55 Dichotomas PNRH NNN 124 50 0 100 0 Student National 1998 11.6 John Friends Syain 49 54 54 55 Dichotomas PNRH NNN 124 50 0 100 0 0 Student National 1994 12.6 John Syain 40 51 42 Dichotomas PNRH NNN 156 31 64 Statent National 1994 12.6 John Syain 40 51 42 Dichotomas PNRH NNN 156 31 64 Statent National 1994 12.6 John Syain Syai	UK			UK	11	6.9			PUBH	UNIV	12.8			0	0		Studen		1998	12
1.0 90. February 1.0 90.	Spain			Spain	49	4.5			PUBH	NIN	12.4			100	0		Studen		1998	2 5
inguistretuse 6 62 475 Chose 183A 9 51 4.2 Debrotomas PSYCH 1NN 156 53 64 includente use 1.82 475 Chose 183A 9 51 4.2 Debrotomas PSYCH 1NN 156 53 64 includente use 1.82 475 Chose 183A 9 51 4.2 Debrotomas PSYCH 1NN 15 66 15 75 64 includente use 1.82 475 Chose 183A 9 51 4.2 Debrotomas PSYCH 1NN 15 66 15 75 9 10 79 includente use 1.82 475 Chose 183A 9 51 4.2 Debrotomas PSYCH 1NN 15 66 15 75 9 10 79 includente use 1.82 475 Chose 183A 9 51 4.2 Debrotomas PSYCH 1NN 15 66 15 70 9 10 79 includente use 1.82 475 Chose 183A 9 51 4.2 Debrotomas PSYCH 1NN 15 8 61 15 70 9 10 79 includente use 1.82 475 Chose 183A 9 51 4.2 Debrotomas PSYCH 1NN 15 8 61 15 70 9 10 79 includente use 1.82 475 Chose 183A 9 51 4.2 Debrotomas PSYCH 1NN 15 8 61 10 70 9 10 70 70 includente use 1.82 475 Chose 183A 9 51 4.2 Debrotomas PSYCH 1NN 12 8 10 70 0 0 0 0 0 0 0 0 0 0 0 0 0 0 0 0 0	Portugal Deutsch et al. (2015)			Portugal	5/	8./	٥		РОВН	ONIX	17.7			100	0		Studen		1998	71
1, 1, 1, 1, 1, 1, 1, 1, 1, 1, 1, 1, 1,	Average school cigarette use			USA	6	5.1		Dichotomous P	SYCH	UNIV	15.6		4				Studen		1994	12
1.55 4.75 Classmates 1.55 4.75 Class	Actual friend cigarette use			OSA	6	5.1		Dichotomous P	SYCH	UNIV	15.6		4				Studen		1994	12
Figure 1. Case	Perceived friend cigarette use				6	5.1		Dichotomous P	SYCH	UNIV	15.6		4				Studen		1994	12
1. 1. 1. 1. 1. 1. 1. 1.	Class min ct un (1999)			A DIT	0	1 2		District our	C T T	TIMITY	16	,			c	ć	Die		1000	9
1,5 1,5	Close male mends Close female friends			USA	6 0	5.1		Dichotomous	MED		5 5	0 9			7 7	50 20	Phone		1989	8 8
1.05 1.15	Eaton. (2009)			USA	6	5.1		Prop/Num	SOCI	UNIV					ı	37	Phone		1989	9
1,000 2151 Friends USA 9 5.1 4.2 Dichotomous PUBH Center 15.5 44 72 7 9 10 59 Student Community 1985	Ellickson et al. (2001)					ì			:						,		ě			e i
4) 6) 0.00 2151 Peers USA 9 5.1 4.2 PropNum PUBH Center 15.5 44 72 7 9 10 59 Student Community 1985 Close Netherlands 20 3.3 3.8 PropNum MED UNIV 12.3 50 100 0 0 Student Community 2000 2.5 1101 Close Netherlands 20 3.3 3.8 PropNum MED UNIV 12.3 50 100 0 0 Student Community 2000 2.5 1101 Close USA 9 5.1 4.2 Dichotomous NA UNIV 12 45 100 0 0 Student Community 1986 1.2 373 Close USA 9 5.1 4.2 Dichotomous NA UNIV 12 45 0 100 0 0 Student Community 1986 1.2 378 Close USA 9 5.1 4.2 Dichotomous NA UNIV 12 45 0 100 0 0 Student Community 1986 1.2 318 Close USA 9 5.1 4.2 Dichotomous NA UNIV 12 45 0 100 0 0 Student Community 1986 1.2 318 Close USA 9 5.1 4.2 Dichotomous NA UNIV 12 45 0 100 0 0 Student Community 1986 1.2 318 Close USA 9 5.1 4.2 Dichotomous NA UNIV 12 45 0 100 0 0 Student Community 1986 1.2 318 Close USA 9 5.1 4.2 Dichotomous NA UNIV 12 45 0 100 0 0 Student Community 1986 1.2 318 Close USA 9 5.1 4.2 Dichotomous NA UNIV 12 45 0 100 0 0 Student Community 1986 1.2 318 Close USA 9 5.1 4.2 Dichotomous NA UNIV 12 100 0 0 Student Community 1986 1.2 318 Close USA 9 5.1 4.2 Dichotomous NA UNIV 12 100 0 0 Student Community 1986 1.2 318 Close USA 9 5.1 4.2 Dichotomous NA UNIV 12 100 0 0 Student Community 1986 1.2 318 Close USA 9 5.1 4.2 Dichotomous NA UNIV 12 100 0 0 Student Community 1986 1.2 318 Close USA 9 5.1 4.2 Dichotomous NA UNIV 12 100 0 0 0 Student Community 1986 1.2 318 Close USA 9 5.1 4.2 Dichotomous NA Close USA 9 5.1 4.2 Di	Friends	-0.25 215		USA	6	5.1			PUBH	Center				6	10	59	Studen	t Community		9
Handle Handle Close Netherlands 20 3.3 3.8 PropNum MED UNIV 12.3 50 100 0 0 0 Student Community 2000 255 1101 Close USA 9 5.1 4.2 Dichotomous NA UNIV 12.4 5 100 0 0 0 Student Community 1986 14.3 771 Close USA 9 5.1 4.2 Dichotomous NA UNIV 12.4 5 100 0 0 0 Student Community 1986 14.3 772 Close USA 9 5.1 4.2 Dichotomous NA UNIV 12.4 5 100 0 0 Student Community 1986 14.3 773 Close USA 9 5.1 4.2 Dichotomous NA UNIV 12.4 5 100 0 0 Student Community 1986 14.3 37 Close USA 9 5.1 4.2 Dichotomous NA UNIV 12.4 5 10 100 0 Student Community 1986 14.3 37 Close USA 9 5.1 4.2 Dichotomous NA UNIV 12.4 5 10 100 0 Student Community 1986 14.3 37 Close USA 9 5.1 4.2 Dichotomous NA UNIV 12.4 5 10 10 10 0 Student Community 1986 14.3 37 Close USA 9 5.1 4.2 Dichotomous NA UNIV 12.4 5 10 10 10 0 Student Community 1986 14.3 37 Close USA 9 5.1 4.2 Dichotomous NA UNIV 12.4 5 10 10 10 10 Student Community 1986 14.3 37 Close USA 9 5.1 4.2 Dichotomous NA UNIV 12.4 5 10 10 10 10 Student Community 1986 14.3 37 Close USA 9 5.1 4.2 Dichotomous NA UNIV 12.4 5 10 10 10 10 Student Community 1986 14.3 10.3 11.3 31 Close USA 9 5.1 4.2 Dichotomous NA UNIV 12.1 10 1.3 1.3 1.3 1.3 1.3 1.3 1.3 1.3 1.3 1.3	Peers			USA	6	5.1	4.2		PUBH	Center	15.5			6	10	59	Studen	t Community	1985	9
13 10 10 10 10 10 10 10	angels et al. (2004) T1 T2			Motherlande	00	2,2	9	Dron/Niim	MED	VIIVII.	12.3				C		Chidon	Community		5
1.39 629 Close USA 9 5.1 4.2 Dichotomous NA UNIV 12 10 38 12 30 22 Student Community 1986 1.23 5.3 Close USA 9 5.1 4.2 Dichotomous NA UNIV 12 6.3 6.0 0 0 0 0 Student Community 1986 1.23 1	11-12			Netherlands	0 6	5.5 2.2	0.0	Prop/Num Prop/Num	MED	UNIV	12.5			0 0	-		Studen	t Community • Community		† ?
1.39 629 Close USA 9 5.1 4.2 Dichotomous NA UNIV 12 10 38 12 30 22 Student Community 1986 1.145 771 Close USA 9 5.1 4.2 Dichotomous NA UNIV 12 45 100 0 0 0 0 Student Community 1986 1.15 378 Close USA 9 5.1 4.2 Dichotomous NA UNIV 12 45 100 0 0 0 0 Student Community 1986 1.15 378 Close USA 9 5.1 4.2 Dichotomous NA UNIV 12 45 0 0 0 0 0 0 Student Community 1986 1.15 378 Close USA 9 5.1 4.2 Dichotomous NA UNIV 12 45 0 0 0 0 0 Student Community 1986 1.15 378 Close USA 9 5.1 4.2 Dichotomous NA UNIV 12 45 0 0 0 0 0 0 Student Community 1986 1.15 311 Close USA 9 5.1 4.2 Dichotomous NA UNIV 12 100 100 0 0 0 0 Student Community 1986 1.15	12-13 Flav et al. (1994)			Nemeriands	70	5.5	5.0	Frop/inum	MED	OINIV	5.21			0	0		Suden	t Community	7000	47
1.45 771 Close USA 9 5.1 4.2 Dichotomous NA UNIV 12 45 100 0 0 0 Student Community 1986 1.45 771 Close USA 9 5.1 4.2 Dichotomous NA UNIV 12 45 100 0 0 0 0 Student Community 1986 1.45 173 1.45 174 Close USA 9 5.1 4.2 Dichotomous NA UNIV 12 45 0 0 0 0 0 Student Community 1986 1.25 311 Close USA 9 5.1 4.2 Dichotomous NA UNIV 12 45 0 0 0 0 0 Student Community 1986 1.25 311 Close USA 9 5.1 4.2 Dichotomous NA UNIV 12 100 100 0 0 Student Community 1986 1.25 311 Close USA 9 5.1 4.2 Dichotomous NA UNIV 12 100 1.00 0 100 0 Student Community 1986 1.25 311 Close USA 9 5.1 4.2 Prop/Num NA UNIV 12 100 1.00	Male			USA	6	5.1		Dichotomous	NA	UNIV					22		Studen	t Community	1986	15
1.23 5.33 Close USA 9 5.1 4.2 Dichotomous NA UNIV 12 45 100 0 0 0 Student Community 1986 1.43 378 Close USA 9 5.1 4.2 Dichotomous NA UNIV 12 45 0 0 0 0 0 Student Community 1986 1.25 311 Close USA 9 5.1 4.2 Dichotomous NA UNIV 12 45 0 0 0 0 0 Student Community 1986 1.25 311 Close USA 9 5.1 4.2 Dichotomous NA UNIV 12 45 0 0 0 0 0 Student Community 1986 1.25 311 Close USA 9 5.1 4.2 Prop/Num NA UNIV 12 100 Student Community 1986 Student Communit	Female			OSA	6	5.1		Dichotomous	NA	UNIV					22		Studen	t Community	1986	15
1.43 174 Close USA 9 5.1 42 Dichotomous NA UNIV 12 45 0 100 0 0 Student Community 1986 1.75 378 Close USA 9 5.1 4.2 Dichotomous NA UNIV 12 45 0 0 0 100 0 Student Community 1986 1.25 311 Close USA 9 5.1 4.2 Dichotomous NA UNIV 12 0 Student Community 1986 1.25 311 Close USA 9 5.1 4.2 Prop/Num NA UNIV 12 0 Student Community 1986 1.25 615 Friends USA 9 5.1 4.2 Prop/Num NA UNIV 12 100 Student Community 1986 1.25 615 Friends USA 9 5.1 4.2 Prop/Num NA UNIV 12 100 Student Community 1986 1.25 615 Friends USA 9 5.1 4.2 Prop/Num NA UNIV 12 100 Student Community 1986 1.25 615 Friends USA 9 5.1 4.2 Prop/Num NA UNIV 12 100 Student Community 1986 1.25 615 Friends USA 9 5.1 4.2 Prop/Num NA UNIV 12 100 Student Community 1986 1.25 615 Friends USA 9 5.1 4.2 Prop/Num NA UNIV 12 100 Student Community 1986 1.25 615 Friends USA 9 5.1 4.2 Dichotomous NA Center 14.5 48 68 Student National 1994 1.25 6 Student Community 1.25 6 Student	White			OSA	6	5.1		Dichotomous	NA	UNIX					0		Studen	t Community	1986	15
1.75 3/8 Close USA 9 5.1 4.2 Dichotomous NA UNIV 12 45 0 0 100 0 Student Community 1986 1.25 311 Close USA 9 5.1 4.2 Dichotomous NA UNIV 12 45 0 0 100 0 Student Community 1986 1.25 311 Close USA 9 5.1 4.2 Prop/Num NA UNIV 12 100 Student Community 1986 1.25 312 Friends USA 9 5.1 4.2 Prop/Num NA UNIV 12 100 Student Community 1986 1.25 31 4.2 Prop/Num NA UNIV 12 100 Student Community 1986 1.25 31 4.2 Prop/Num NA UNIV 12 100 Student Community 1986 1.25 31 4.2 Prop/Num NA UNIV 12 100 Student Community 1986 1.25 31 4.2 Prop/Num NA UNIV 12 100 Student Community 1986 1.25 31 4.2 Prop/Num NA UNIV 12 100 Student Community 1986 1.25 31 4.2 Prop/Num NA UNIV 12 100 Student Community 1986 1.25 31 4.2 Dichotomous NA Center 14.5 48 68 Student Community 1986 1.25 31 4.2 Dichotomous NA Center 14.5 49 57 15 14 11 42 56 Student Community 1981 1.25 31 4.2 Dichotomous NA Center 14.5 49 57 15 14 11 42 56 Student Community 1981 1.25 31 4.2 Dichotomous NA Center 14.5 49 57 15 14 11 42 56 Student Community 1981 1.25 31 4.2 Dichotomous NA Center 14.5 49 57 15 14 11 42 56 Student Community 1981 1.25 31 42 Dichotomous NA Center 14.5 49 57 15 14 11 42 56 Student Community 1981 1.25 31 42 Dichotomous NA Center 14.5 49 57 15 14 11 42 56 Student Community 1981 1.25 31 42 Dichotomous NA Center 14.5 49 57 15 14 11 42 56 Student Community 1981 1.25 31 42 Dichotomous NA Center 14.5 49 57 15 14 11 42 56 Student Community 1981 1.25 31 42 Dichotomous NA Center 14.5 49 57 15 14 11 42 56 Student Community 1981 1.25 31 42 Dichotomous NA Center 14.5 49 57 15 14 11 42 56 Student Community 1981 1.25 31 42 Dichotomous NA Center 14.5 49 57 15 14 11 42 56 Student Community 1981 1.25 31 42 Dichotomous NA Center 14.5 49 57 15 14 11 42 56 Student Community 1981 1.25 31 42 Dichotomous NA Center 14.5 49 57 15 14 11 42 56 Student Community 1981 1.25 31 42 Dichotomous NA Center 14.5 49 57 15 14 11 42 56 Student Community 1981 1.25 31 42 Dichotomous NA Center 14.5 49 57 15 14 41 42 56 Student Community 15 14 11 42 56 Student Community 15 14 11 42 56 Student Community	Black			USA	6	5.1		Dichotomous	V Y						0		Studen	t Community	1986	15
vs. never users 0.41 778 Friends USA 9 5.1 4.2 Prop/Num NA UNIV 12 0 0 0 0 0 0 0 100 Student Community 1986 vs. never users 0.21 615 Friends USA 9 5.1 4.2 Prop/Num NA UNIV 12 100 Student Community 1986 6 immelters vs. never users 0.73 1021 Friends USA 9 5.1 4.2 Prop/Num NA UNIV 12 10 Student Community 1986 6 entitors vs. never 0.65 807 Friends USA 9 5.1 4.2 Prop/Num NA UNIV 12 0 Student Community 1986 6 smokers vs. never 0.74 721 Friends USA 9 5.1 4.2 Prop/Num NA UNIV 12 10 Student Community 1986 6 smokers vs. never 0.74	Hispanic			USA	5 0	5.1		Dichotomous	V S	ONIN				_	0 5		Studen	t Community	1986	S :
vs. never users 0.21 778 Friends USA 9 5.1 4.2 Prop/Num NA UNIV 12 0 3 1 2 3 4 Prop/Num NA UNIV 12 10 3 3 5 4 Prop/Num NA UNIV 12 10 3 4 3 4 10 4 3 4 10 4 3 4 10 4 3 4	ASian Flax: et al. (1008)			OSA	6	5.1		Dichotomous	NA	ONIV					100		Suden	t Community	1980	CI
Student Community 1986 Strington Name	Female: Triers vs never users			ASII	6	5 1	4.2	Pron/Niim	Z	VINI	2	0					Studen	Comminity	1986	9
Student Community 1986 String Str	Male: Triers vs. never users			ASII	0	5.1	. 4 . c	Prop/Num	Z Z	ININ		0					Studen	t Community	1986	8 9
0.73 1021 Friends USA 9 5.1 4.2 Prop/Num NA UNIV 12 100 Student Community 1986 and remainders vs. never 0.65 807 Friends USA 9 5.1 4.2 Prop/Num NA UNIV 12 100 Student Community 1986 and remainders vs. never 0.74 588 Friends USA 9 5.1 4.2 Prop/Num NA UNIV 12 100 Student Community 1986 0.39 913 Friends USA 9 5.1 4.2 Dichotomous NA Center 14.5 48 68 Student National 1994 0.59 2065 Close USA 9 5.1 4.2 Dichotomous NA Center 14.5 49 57 15 14 11 42 56 Student Community	Female: Experimenters vs. never			1100	١ (: :	<u> </u>	iii day	17.7			2								3 (
mentlors vs. never 0.65 807 Friends USA 9 5.1 4.2 Prop/Num NA UNIV 12 10 Accident Community 1986 allar smokers vs. never 0.74 721 Friends USA 9 5.1 4.2 Prop/Num NA UNIV 12 10 Accident A	users		_	OSA	6	5.1	7.4	Prop/Num	NA	ONIV	71	0					Studen	t Community	1986	9
Lalar smokers vs. 0.74 721 Friends USA 9 5.1 4.2 Prop/Num NA UNIV 12 0 1 smokers vs. never 0.74 588 Friends USA 9 5.1 4.2 Prop/Num NA UNIV 12 100 Student Community 1986 0.39 913 Friends USA 9 5.1 4.2 Dichotomous NA Center 14.5 48 68 Student Community 0.59 2065 Close USA 9 5.1 4.2 Dichotomous NA Center 14.5 49 57 15 14 11 42 56 Student Community	Male: Experimentors vs. never			USA	6	5.1	4.2	Prop/Num	NA	UNIV		00					Studen	t Community		09
Trends USA 9 5.1 4.2 Prop/Num NA UNIV 12 0 Student Community 1986 Student Community 1986 Student Community 1986 O.59 913 Friends USA 9 5.1 4.2 Dichotomous NA Center 14.5 48 68 Student National 1994 O.59 2065 Close USA 9 5.1 4.2 Dichotomous NA Center 14.5 49 57 15 14 11 42 56 Student Community	users Female: Regular smokers vs																,			
Ir smokers vs. never 0.74 588 Friends USA 9 5.1 4.2 Prop/Num NA UNIV 12 100 0.39 913 Friends USA 9 5.1 4.2 Dichotomous NA Center 14.5 48 68 Student National 1994 0.59 2065 Close USA 9 5.1 4.2 Dichotomous NA Center 14.5 49 57 15 14 11 42 56 Student Community	ne ver users			NSA	6	5.1	4.2	Prop/Num	N A	ONIX	12	0					Studen	t Community		09
0.39 913 Friends USA 9 5.1 4.2 Dichotomous NA Center 14.5 48 68 Student National 1994 0.59 2065 Close USA 9 5.1 4.2 Dichotomous NA Center 14.5 49 57 15 14 11 42 56 Student Community	Male: Regular smokers vs. never			USA	6	5.1	4.2	Prop/Num	NA	UNIV		00					Studen	t Community		09
0.59 2065 Close USA 9 5.1 4.2 Dichotomous NA Center 14.5 49 57 15 14 11 42 56 Student Community	users			V 311	c	1		Oio hoto morro	× 12	Conference			0				Chidos	, Notices		5
	Go et al. (2010) Go et al. (2012)	0.59 206		USA	6	5.1		Dichotomous Dichotomous	N N N	Center					11	42		t Community	1994	12

	ES	z	Interpersonal Closeness	Country/ Region	COLI	COLTightness (GLOBE	Influence // Measure	Author Area I	Author Mean % % % % % % % lnstitution Age Male White Black Hispanic Asian	Mean Age	% Male	% White 1	% 3lack H	% ispanic		% Parent P Smoke	% % Sample Parent Parent Frame Smoke Edu	Sample Pc Frame	Population Ust Length Wave (month)	1st L Vave (r	Length (month)
Goldade et al. (2012)	1.07	1959	Close	USA	6	5.1	4.2	Dichotomous I	PUBH	UNIV	12.5	49	84				34	79 PI	Phone R	Regional	2000	14
White	1.62	278	Close	USA	6	5.1	4.2	Dichotomous PSYCH	SYCH	UNIV	12.9	37	100	0	0	0			ndent Co	Student Community		12
Black		247	Close	USA	6	5.1	4.2	Dichotomous PSYCH	SYCH	UNIV	12.9	37	0	100	0	0		54 St	udent Co	Student Community		12
Hispanic	1.31	134	Close	OSA	6	5.1	4.2	Dichotomous PSYCH	SYCH	NIN O	12.9	37	0	0	100	0			ndent Co	Student Community		12
Older sibling		220	Close	Netherlands	20	3.3	3.8	Cigs	Other	UNIV	15.2	53						0	Other		2002	12
Younger sibling		272	Close	Netherlands	20	3.3	3.8		Other	UNIX	13.3	48	95					0 ;			2002	12
Harrabi et al. (2009)	1.69	441	Close	Tunis ia	ć	ć	0 6	S	PUBH	Other	13.5	2 6	30				9	as C	Student R	Regional	1999	8 6
Hiemstra et al. (2011) Hiemstra et al. (2012)		7/7	rrends	Nemeriands	70	5.5	0.0	Prop/Num	Omer	OINIV	C.CI	6	5				6 0)		_	7007	8
Friends, mother communication	0.29	272	Friends	Netherlands	20	3.3	3.8	Prop/Num	Other	UNIV	13.3	48	95					0	Other	National	2002	12
Close friends, mother	0.10	272	Close	Netherlands	20	3.3	3.8	Cigs	Other	UNIV	13.3	48	95					0	Other		2002	12
communication Friends father communication		777	Friende	Netherlands	20		8	2	Other	VINI	13.3	48	9								2002	2
Close friends, father		1 6	childring.	TACTICAL MAINES	0 6							}	, ,) (7000	1 5
communication Hiemstra et al. (2014)	0.11	7/7	Close	Netherlands	70	5.3	3.8	Cigs	Other	ONIX	13.3	84	56)	Other	National	7007	71
Friends, 1st wave at 2010	0.63	991	Friends	Netherlands	20		3.8	Dichotomous	Other	UNIX	12.5	47	95				52	0	Other R	Regional	2010	09
Close friends, 1st wave at 2010		991	Close	Netherlands	20	3.3	3.8		Other	UNIV	12.5	47	95				52	0			2010	09
Friends, 1st wave at 2002		365		Netherlands	20	3.3	3.8	sno	Other	UNIV	14.2	47	95				52	0			2002	09
Close friends, 1st wave at 2002		365		Netherlands	50	 	ب من د		Other		14.2	44	95				52	0 ;		_	2002	9 5
H0Vmg et al. (2007)	0.08	2049	Friends	Netherlands	9 0	5.5	6. c		rubii	VINIV	J.5.5	3	00					no 3			1998	7 2
Jackson (1998) Jackson et al. (1998)		733	Close	USA IISA	ν o	5.1	4 4 4 5	Prop/Num F	PUBH		۶ 5	2 4	0 2 4	7				2 2	Student R	Regional	1994	4 7 4 7
Kandel et al. (2004)		5374	Close	USA	6	5.1	. 4 i 5		PUBH	UNIV	14.8	20	53	29	18			61 St			1994	12
Killen et al. (1997)																						
Female		463	Friends	Ω SA	6	5.1	4.2		MED	UNIX	14.9	0	45	Э	15	23		Str	ndent Co	Student Community		24
Male	0.25	481	Friends	Ω SA	6	5.1	4.2	Prop/Num	MED	UNIX	15.1	100	45	3	15	23		St	udent Co	Student Community		24
Kim et al. (2006)		į	ē		(·						(9	č
One close friend, Low SES	0.07	747	Close	OSA 116	y 0	5.1	4 4 7 0	Prop/Num	PUBH	Center	C: 41	0						5/ St		National	1994	2 2
One close friend, Middle S.E.S. One close friend. High SES		302	Close	USA	9 0	5.1	4 4 2 5		PUBH	Center	2.41 5.45	0							Student N	National National	1994	ž
Two close friend, Low SES		487	Close	USA	6	5.1	5.		PUBH	Center	14.5	0								National	1994	8
Two close friend, Middle SES		300	Close	USA	6	5.1	4.2		PUBH	Center	14.5	0								National	1994	84
Two close friend, High SES		279	Close	$\overline{\text{USA}}$	6	5.1	4.2		PUBH	Center	14.5	0								National	1994	84
Three close friend, Low SES	0.10	478 200	Close	USA	o 0	5.1	4 4 2i c	Prop/Num I	PUBH	Center	14.5	0 0							Student N	National National	1994	2 2
Three close friend, High SES		274	Close	USA	6	5.1	t 4 i 5i		PUBH	Center	5.41	0						100 Str			1994	² %
Lotrean et al. (2013)								•														
Classmates	0.55	316	Clas smates	Romania	70				MED	UNIN	15.9	34					4:	St	udent Co	Student Community	2004	16
Friends Mahahee-Gittens et al. (2013)		316	Friends	Komania	0/			Dichotomous	MED	ONIV	15.9	3 5					1	S	ndent Co		7007	10
Evolve from age 10 to 13	1.87	838	Friends	IISA	6	5.1	4 2	Dichotomous	MED	Other	10	5	63	17	16			46 O	Other	National	666	36
Evolve from age 11 to 14		750	Friends	USA	6	5.1	4.2		MED	Other	Ξ	51	63	17	16					National	6661	36
Evolve from age 12 to 15		998	Friends	OSA	6	5.1	4.2		MED	Other	12	51	63	17	16					National	6661	36
Evolve from age 13 to 16		757	Friends	OSA	6	5.1	4.2		MED	Other	13	51	63	17	16					National	6661	36
Evolve from age 14 to 17		400	Friends	OSA	6	5.1	4.2		MED	Other	14	51	63	17	16					National	6661	36
Evolve from age 15 to 17		306	Friends	Ω SA	6	5.1	4.2		MED	Other	15	51	63	17	16						6661	24
Evolve from age 16 to 17	0.51	197	Friends	USA	6	5.1	4.2	Dichotomous	MED	Other	16	51	63	17	16			46 0	Other	National	1999	12
Boys: Sibling(s) smoke	44.0	670	Close	Jordan	70			Dichotomous	Other	UNIX	12.7	100					49	St	udent Co	Student Community	2007	36
Girls: Sibling(s) smoke		784	Close	Jordan	70				Other	UNIV	12.7	0					46	St	ndent Co		2007	36
Boys: Friends smoke	1.6/	0/9	Friends	Jordan	0/			Dichotomous	Other	NIN O	17.7	100					49	ž	ndent Co	Student Community	7007	36

PEER BEHAVIOR ON ADOLESCENT SMOKING

	ES	Z H	Interpersonal Closeness	Country/ Region	COLT	COL Tightness (GLOBE	Influence //	Author Area In	Author]	Mean Age 1	% Male V	% Vhite B	Author Mean % % % % % % % % lnstitution Age Male White Black Hispanic Asian	, % anic Asia	% % Parent	% Parent Edu	Sample Po Frame	Population	lst] Wave (Length (month)
Girls: Friends smoke	1.61	784	Friends	Jordan	70			Dichotomous	Other	UNIV	12.7	0				49		dent Co	Student Community	2007	36
McKelvey et al. (2014) Boxe: Sibling(s) smoke	88 0	561	Close	Iordan	70		1	Dichotomous	Other	VINI	7	100				49	2	dent Co	Student Community	2008	36
Boxe: Close friends smoke		561	Scar	Iordan	0,		_		Other	INI	13	100				40	5	dent Co		2002	36
Girls: Sibling(s) smoke cigarettes		682	Close	Jordan	20				Other		3 5	20				49	2 S	ident Co		2008	36
Girls: Close friends smoke		682	Close	Jordan	70		_		Other	NIN	13	0				49	St	Ident Col		2008	36
McNeill et al. (1988)		2159	Friends	UK	11	6.9	П		Ŧ	Center	12	52				!	Str	Student N		1983	30
Mercken et al. (2007)		1763		Netherlands	20	3.3	3.8	Cigs		Center	12.7	50	9/				Str			1998	12
Milton et al. (2004)	1.68	195	Close	UK	11	6.9	-	Dichotomous I	PUBH	UNIV	6	47	88				Stı	Student Re	Regional	1995	24
Mohammadpoorasl et al. (2010)				,			,		;	,	,						ē				;
Never smoker to ever smoker	0.62	921 804	Friends	Iran Iran	59			Dichotomous I	PUBH		16.3	001					5	Student Ro	Regional	2005	2 2
Mohammadpoorasl et al. (2014)		5	CHICITE				4										3			3	7
Never smoker to experimenter	0.50	3878	Friends	Iran	59		1	Dichotomous I	PUBH	UNIV	15.7	43					Str	Student Ro		2010	12
Never smoker to regular smoker	0.60	3878	Friends	Iran	29		_	Dichotomous I	PUBH	UNIV	15.7	43					Str	Student Re		2010	12
Molyneux et al. (2003)		1751	5	711.1	=		-		C L	TRIBY	0 7 1	ζ				0,4	5			000	5
Close Irlends	7.48	1691	Close	Y	Π	6.9	-	Dichotomous	MED	OININ	14.8	76				48	nc Su	ident Col	Student Community	7000	71
Classifiates: 8.3-14.3% prevalence vs. 0-8% prevalence	0.22	830 (Classmates	UK	11	6.9		Prop/Num	MED	UNIV	14.8	52				48	Stı	dent Co	Student Community	2000	12
Classmates: 14.8%-23.1%			F	711.1	Ξ				0.00	7 11 11 1	0	ç				9	ć	-			5
prevalence vs. 0-8% prevalence	0.18	283	Classmates	4	Ξ	6.0		Prop/Num	MED	ONIV	N-14.8	76				\$ 1	nc	ident Col	Student Community	7000	71
Classmates: 23.5%-50%	0.58	829 (Classmates	UK	11	6.9		Prop/Num	MED	UNIV	14.8	52				48	Stı	dent Co	Student Community	2000	12
prevalence vs. 0-8% prevalence Mrijo et al. (2011)																			•		
Grade 11	1.50	120	Friends	USA	6	5.1	4.2	Prop/Num	NA	UNIV	15	53	29	19 12			Str	dent Co	Student Community	2002	12
Grade 12	-0.51 120	120	Friends	USA	6	5.1	4.2	Prop/Num	NA	UNIV	16	53		19 12	۵.		Stı	dent Co		2003	12
Nonnemaker (2002)								,													
Male, experimenter classmates, to	0.26	5411 (0.26 5411 Classmates	USA	6	5.1	4.2	Prop/Num	NA	UNIV	14.5	100	71	17 13			Stu	Student N	National	1995	12
experimenter Famola avnarimentar obsematas								•													
remare, experimenter classinates, to experimenter	1.31 5	5200 (5200 Classmates	NSA	6	5.1	4.2	Prop/Num	NA	UNIV	14.5	0	70	17 13			Stı	Student N	National	1995	12
Male, regular smoker classmates,	6		7	Ş	c		,	ě	;		-	9	i				č			100	5
to experimenter	. 67.0-	7411	-0.29 5411 Classmates	OSA	6	5.1	7:4	Prop/Num	NA V	ONIV	C.41	100	/1	1/ 15	_		nc Su	Student	National	5661	71
Female, regular smoker	0.82	2000 (5200 Classmates	ASII	6	5 1	7 7	Pron/Nim	Z	NINI	14.5	0	70	17 13			Z.	Student	National	1995	12
classmates, to experimenter		0070	ido otraco	VGO.		7.7	1	um vidori	VA	OIVI V	;	>	2				3			277	7
Male, regular smoker classmates,	0.55 5	5411 (5411 Classmates	USA	6	5.1	4.2	Prop/Num	NA	UNIV	14.5	100	71	17 13			Stı	Student N	National	1995	12
e regular smoker female, regular smoker			,			ļ		;	į	,	;										;
classmates, to regular smoker	0.78		Classmates	OSA	6	5.1		Prop/Num	N V	ONIX	14.5	0	70	17 13			Str	Student	National	1995	12
O'Loughlin et al. (1998)		1224	Friends	Canada	20		2.4 2.4		PUBH	Other	1 5	47	40	22	36	6 41	Str	Student Re		1993	2 5
O Lougnin et al. (2009) Often et al. (2008)	0.89	//0	Friends	Canada	70		_	Dicholomous	MED	OINIA	17.7	20					nc	ment Co	Student Community	1999	71
Friends		6929	Friends	Netherlands	20	3.3	3.8	Prop/Num P	PSYCH	UNIV	12.9	48					Stı	Student N	National	2002	20
Close friends		6929		Netherlands	20		3.8 1	2	PSYCH	UNIN	12.9	84 5	ţ	Č			St	Student N		2002	29
Perrine et al. (2004)		359	Peers	USA	6 0	5.1			PSYCH	NIN	Ξ;	4 :	5 i		. 1	9		ident Coi	>	1990	77
Pierce et al. (1996) Prinste in & Greca (2009)	0.47	2704 250	Close Friends	USA IISA	ر د	5.1	4.2 1	Dichotomous P	PSYCH PSYCH		5 5	4 4 2 4	7.1 46	17 8	4 4		00 00 1 2	NA National Student Community		1989	12
Romer et al.		2	CHICING	400	`	1.0	1			OIVI O	21	}	2			_	3		numanin, y		1
General friends		355	Peers	USA	6	5.1	4 5 2 6		PUBH	CININ	15.6	74 1	73	14 15	8.0	∞ ∘	P			2008	12
General peers Rose et al. (1999)	0.48	275	Peers	OSA	6	5.1	4 7	Prop/Num I	РОВН	ONIV	15.6	4	/3			×	Z	Phone	National	7008	71
Classmates		874	Close	USA	6	5.1	2.4		PSYCH	UNIN	12.8	4:	97				Str			1980	2 :
Close Irlends Sargent et al. (2001)	0.08	371	peers Friends	USA IISA	ه د	5.1		Prop/Num P	PSYCH		12.8	‡ &	/ 6 96			45	12 12	Student Ke	Kegional School	1980	71 %
Saigeint et al. (2001)		1/1	LICIMS	VSO		7.1			MED	OINIA	C:41	3	2			7	ng.		JOINO!	0661	00

	ES	N Inte	Interpersonal Closeness	Country/ Region	COLT	COL Tightness	GLOBE	Influence Measure	Author Area I	Author Mean Institution Age	Mean 1 Age 1	% ⁄ale W	% /hite Bl	% % % % % % % Male White Black Hispanic Asian.	5 % anic Asia	% Parent F Smoke	% Sample Sarent Frame Edu	Population	1st Wave	Length (month)
Sargent et al. (2004)	0.89 25	2596 F	Friends	USA	6	5.1	4.2	Dichotomous	MED	UNIV	12.1	47	95				Student	t Regional		20
Girls 7-8 grades, close friends	1.77 34	349	Close	USA	6	5.1	4.2	Prop/Num	PUBH	UNIV	12.5	0	75				Student	t National	1995	12
Girls 7-8 grades, classmates	1.29 34	349 Cla	Classmates	OSA	6	5.1	4.2	Prop/Num	PUBH	UNIV	12.5	0	75				Student	t National	1995	12
Girls 9-12 grades, close friends		610	Close	NSA	6	5.1	4.2	Prop/Num	PUBH	UNIV	15.5	0					Student	t National	1995	12
Girls 9-12 grades, classmates	1.25 6	610 Cla	Classmates	OSA	6	5.1	4.2	Prop/Num	PUBH	UNIV	15.5	0					Student	t National	1995	12
Boys 7-8 grades, close friends	1.18 3	318	Close	OSA	6	5.1	4.2	Prop/Num	PUBH	UNIV	12.5	100	92				Student	t National	1995	12
Boys 7-8 grades, class mates		318 Cla	Classmates	USA	6	5.1	4.2	Prop/Num	PUBH	UNIV	12.5	100		10 9	5		Student	t National	1995	12
Boys 9-12 grades, close friends		642	Close	OSA	6	5.1	4.2	Prop/Num	PUBH	UNIV	15.5	100		14 1.			Student	t National	1995	12
Boys 9-12 grades, classmates	0.45 64	642 Cla	Classmates	NSA	6	5.1	4.2	Prop/Num	PUBH	UNIV	15.5	100	99	14 14			Student	t National	1995	12
Siennick et al. (2015)	1.50 37	372 F	Friends	USA	6	5.1	4.2	Dichotomous	Other	UNIV	11.5	20	06				Student	t Regional	2003	36
Close friends	0.64 9	911	Close	ISA	6	5.1	4.2	Pron/Num	PUBH	Center	=	46		∞			Student	School	1995	12
Class mates			Classmates	USA	6	5.1	2.4	Prop/Num	PUBH	Center	=	94	71	. 8			Student		1995	12
Simons-Morton (2004)					,	:	!				:)						!
Close friends	0.14 92	924	Close	OSA	6	5.1	4.2	Prop/Num	PUBH	Center	Ξ	53		8			Student	t School	1995	6
Classmates	0.18 92	924 Cla	Classmates	OSA	6	5.1	4.2	Prop/Num	PUBH	Center	11	53	75	18			Student	t School	1995	6
Song et al. (2009)	0.18 24	242	Close	OSA	6	5.1	4.2	Prop/Num	PSYCH	UNIV	14	45	53	15	5 26		Student	t School	2002	6
Tang et al. (1998)																				
Other language environment				Australia	10	4.4	4.1	Dichotomous	PUBH	UNIX	12.5						Student		1994	12
English speaking environment	0.85 26	2618	Close	Australia	10	4.4		Dichotomous	PUBH	UNIV	12.5						Student		1994	24
Tell et al. (1984)			Friends	NSA	6	5.1		Dichotomous	PUBH	UNIX	11	20					NA	School	1979	24
Tucker et al. (2011)	0.73 46	4612 (Close	OSA	6	5.1	4.2	Prop/Num	NA	Center	14.8	46	47	27 16	5 9		Student	t National	1995	24
Valente et al. (2013)																				
Peers	-0.01 1450		Peers	NSA	6	5.1	4.2	Prop/Num	MED	UNIV	14.5	41	7	80	7 (Studen	Student Community		12
Close friends	0.36 14	1450	Close	NSA	6	5.1	4.2	Prop/Num	MED	UNIV	14.5	41	7	∞̄			Studen	Student Community	y 2006	12
Vitaro et al. (2004)								•												
Age 11-12			Friends	Canada	20		4.2	Cigs	NA	UNIX	11.5	20	06				NA	National		18
Age 12-13			Friends	Canada	20		4.2	Cigs	NA	UNIV	12.5	20	06				NA	National		12
Age 13-14	0.11 67	676 F	Friends	Canada	20		4.2	Cigs	NA	UNIA	13.5	20	06				NA	National		12
Wilkinson et al. (2009)																				
Mexican-born			Friends	NSA	6	5.1		Dichotomous	PUBH	UNIX	11.8	49	0	0 10	100 0		Phone		2001	24
US-born	0.17 74	749 F	Friends	NSA	6	5.1	4.2	Dichotomous	PUBH	UNIV	11.8	49	0		100		Phone	Regional	2001	24
Wills et al. (2007)		2611 F	Friends	OSA	6	5.1	4.2	Prop/Num	MED	UNIV	12.1	47	94				Student	\circ	4 1999	12
Xie et al. (2013)		3314	Peers	China	80	7.9	5.9	Prop/Num	COMM	UNIV	13.4	47	0	0 0	100		10 Studen	Student Community	-	09
Yu & Whitbeck (2016)								•												
s. nonsmoking (wave	-0.16 70	704	Close	USA	6	5.1	4.2	Prop/Num	Other	VINI	11.5	20					Z	Community	y 2002	12
				!				1												
Frequent vs. nonsmoking (wave 2 vs. wave 1)	-0.01 70	704	Close	USA	6	5.1	4.2	Prop/Num	Other	UNIV	11.5	50					NA	Community	, 2002	12
Occasional vs. nonsmoking (wave	0.51 69	694	Close	USA	6	5.1	4.2	Prop/Num	Other	UNIV	11.5	50					NA	Community	, 2002	24
S exercity and Journal 3																				
vs. wave 1)	0.91 69	694	Close	OSA	6	5.1	4.2	Prop/Num	Other	UNIV	11.5	20					NA	Community 2002	y 2002	24
Note. ES is in In (OR) form which has been used in both weighted-mean effe	has be	en nse	d in both v	veighted-n	ean ei	Fect size	analyse	ct size analyses and moderator analyses under RVE approach. COL: Hofstede collectivism score; GLOBE COL:	rator ana	lyses un	der RV	Æ ap	proach	COL:	Hofste	e collectiv	sm score;	GLOBE C	:OF:	

Phone: Public phone directory; Dichotomous: Smoking or not, Prop/Num: Proportion of peers smoking or numbers of peers smoking, Cigs: Amount of cigarettes consumption. %White: percent of the European background adolescents in the sample (note that Yu & Whitbeck (2016) focused on North American Indigenous adolescents thus their ethnicity was not counted as GLOBE in-group collectivism practices scores, UNIV: University, Center: Research center; PSYCH: Psychology, PUBH: Public health, MED: Medicine, SOCI: Sociology, NA: Not identified; background adolescents in the sample. % Parent Edu: percent of adolescents who had at least one parent with at least some college education in the sample. Due to the limit of space, we could White); %Black: percent of the African background adolescents in the sample; % Hispanic: percent of the Hispanic background adolescents in the sample; % Asian: percent of the Asian not include information for all the moderators. Information about other moderators will be available upon request.

 Table 2

 Effect Sizes and Moderator Values (Levels) in Continuation Studies Sample

E .	ES	Z	Interpersonal Country/	Country/	COL1	COL Tightness	GLO BE	Influence	_	Author	Mean %	%	% :	%	% :	% % Parent 'arent		Population ,	1st I	Length
			Closeness	Kegion)	COL			ņ	Age Ma	ıle Wh	ite Blac	ж Ніѕраі	nc Asia		Frame			(month)
Ayatollahi et al. (2005) Baunan et al. (2001)	0.43	191	Close	Iran	69			Prop/Num PU	PUBH	UNIV 1	15.95 100	0					Phone	Regional	2003	8
Experimental smokers to occasional smokers, age < 15	0.45	662	Close	USA	6	5.1	4.2	Dichotomous PU	PUBH	UNIV	15					99	Student	National	1994	36
Experimental smokers to occasional smokers, age > 16	0.17	427	Close	USA	6	5.1	4.2	Dichotomous PU	PUBH	UNIV	16					92	Student	National	1994	36
Occasional smokers continue to smoke, age < 15	0.48	1276	Close	USA	6	5.1	4.2	Dichotomous PUBH	ЭВН	UNIV	15					70	Student	National	1994	36
Occasional smokers continue to smoke, age > 16	0.48	1132	Close	USA	6	5.1	4.2	Dichotomous PU	PUBH	UNIV	16					29	Student	National	1994	36
Frequent smokers continue to smoke, age < 15	0.71	430	Close	USA	6	5.1	4.2	Dichotomous PU	PUBH	UNIV	15					98	Student	National	1994	36
Frequent smokers continue to smoke, age > 16	0.87	869	Close	USA	6	5.1	4.2	Dichotomous PU	PUBH	UNIV	16					74	Student	National	1994	12
Experimental smokers to occasional smokers, male	-0.03	495	Close	USA	6	5.1	4.2	Dichotomous PUBH	ЭВН	UNIV	15 100	0				99	Student	National	1994	12
Experimental smokers to occasional smokers, female	69.0	594	Close	USA	6	5.1	4.2	Dichotomous PU	PUBH	UNIV	15 0					99	Student	National	1994	12
Occasional smokers continue to smoke, male	0.48	1131	Close	USA	6	5.1	4.2	Dichotomous PU	PUBH	UNIV	15 100	0				29	Student	National	1994	12
Occasional smokers continue to smoke, female	0.47	1277	Close	USA	6	5.1	4.2	Dichotomous PUBH	ЭВН	UNIV	15 0					71	Student	National	1994	12
Frequent smokers continue to smoke, male	0.18	539	Close	USA	6	5.1	4.2	Dichotomous PU	PUBH	UNIV	15 100	o O				78	Student	National	1994	12
Frequent smokers continue to smoke, female	1.42	589	Close	USA	6	5.1	4.2	Dichotomous PU	PUBH	UNIV	15 0					79	Student	National	1994	12
Experimental smokers to occasional smokers, white	0.20	920	Close	USA	6	5.1	4.2	Dichotomous PUBH	ЭВН	UNIV	15	10	0 001	0	0	70	Student	National	1994	12
Experimental smokers to occasional smokers, black	0.52	293	Close	USA	6	5.1	4.2	Dichotomous PU	PUBH	UNIV	15	0	100	0 0	0	59	Student	National	1994	12
Experimental smokers to occasional smokers, Hispanic	0.55	146	Close	USA	6	5.1	4.2	Dichotomous PU	PUBH	UNIV	15	0	0	100	0	09	Student	National	1994	12
Occasional smokers continue to smoke, white	0.37	1699	Close	USA	6	5.1	4.2	Dichotomous PUBH	ЭВН	UNIV	15	100	0 0	0	0	72	Student	National	1994	12
Occasional smokers continue to smoke, black	0.85	405	Close	USA	6	5.1	4.2	Dichotomous PU	PUBH	UNIV	15	0	100	0 0	0	63	Student	National	1994	12
Occasional smokers continue to smoke, Hispanic	89.0	307	Close	USA	6	5.1	4.2	Dichotomous PU	PUBH	UNIV	15	0	0	100	0	62	Student	National	1994	12
Frequent smokers continue to smoke, white	0.82	974	Close	USA	6	5.1	4.2	Dichotomous PU	PUBH	UNIV	15	100	0 0	0	0	79	Student	National	1994	12
Frequent smokers continue to smoke, black	0.88	47	Close	USA	6	5.1	4.2	Dichotomous PUBH	ЛВН	UNIV	15	0	100	0 0	0	74	Student	National	1994	12
Frequent smokers continue to smoke, Hispanic Bricker et. al. (2006)	0.19	107	Close	USA	6	5.1	4.2	Dichotomous PU	PUBH	UNIV	15	0	0	100	0	71	Student	National	1994	12
Experimenter to monthly smoker	0.17	3131	Close	USA	6	5.1	4.2	Prop/Num PU	PUBH	Center	13 51	1 91	_		1.6	4	Student	Regional	1984	108
Monthly smoker to daily smoker	0.16	1753	Close	USA	6	5.1	4.2	Prop/Num PU	PUBH	Center	13 51	1 91	_		1.6	44	Student	Regional	1984	108
Chen et al. (2006) Males, close friends	1.68	388	Close	China	80	7.9	5.9	Dichotomous M	MED	UNIV	15.3 100	0 0	0	0	100		Student	Regional	2003	09

	ES	Z	Interpersonal Country/ Closeness Region			COL Tightness (GLO BE COL	Influence Measure	Author Area	Author Institution	Mean Age	% Male V	% Vhite B	% lack His	% % % % % % Male White Black Hispanic Asian		% % Parent 'arent Smoke Edu	sample Frame	Population	1st Wave (Length (month)
Females, close friends	0.59	419	Close	China	08	7.9	5.9 I	Dichotomous		UNIV	15.8	0	0	0	0 1	100		Student		2003	09
Males, peers	0.98	389	Peers	China	80	7.9	5.9	Prop/Num	MED		15.3	100	0	0 0		00		Student		2003	36
Females, peers	0.56	422	Peers	China	80	7.9	5.9	Prop/Num	MED	ONIV	15.8	0	0	0		100		Student	Regional	2003	09
Disteran et al. (1998)		7007	5	4 01.1	c	1 4		, 1		THIN	31			21				ī		1000	
Close male friends		7084	Close	USA	٠ ر	5.1	7.4	Dichotomous		CNIV	C :			<u>C</u> :		7 (30	Phone	National	1989	00
Close female friends Filickson et al. (2008)	0.42	2684	Close	NSA	6	5.1		Dichotomous	MED	UNIA	15		99	15			0	Phone	National	1989	09
Grade 7 to grade 12	0.24	1960	Close	4SI1	6	5.1	4.2	Pron/Num	PUBH	Center	12	52		6	=	9		Student	Community		09
Grade 10 to grade 12		1960	Close	ISA	0	5.1	2 4	Prop/Num	PUBH	Center	12	52				ورو		Student	Community		24
Flav et al. (1994)	0.23	518	Close	USA	6	5.1	4.2 I	Dichotomous	NA	NIN	12	46	37	=	30			Student	Community	1986	15
Flint et al. (1998)		2467	Close	USA	6	5.1		Dichotomous	Ъ	UNIX	15	52					49 28		National		12
Kandel et al. (2004)		4474	Close	USA	6	5.1		Prop/Num		UNIV	15	49		23	20		59	•	National	1994	12
Mohammadpoorasi et al. (2010)		216	Friends	Iran	59			Dichotomous		UNIV	16.3	100							Regional	2005	12
Mohammadpoorasl et al. (2014)		765	Friends	Iran	59		Ι	Dichotomous	PUBH	UNIV	15.7	43						Student	Regional	2005	12
Nonnemaker (2002)																					
Male, regular smoker				Ş	(Š	;			9						-			
classmates, experimenter to	0.59	1203	Classmates	OSA	6	5.1	4.7	Prop/Num	Y V	ONIC	L4.5	100	1/	1.	13	0		Student	National	1995	77
Female regular smoker																					
classmates experimenter to	0.04	1155	Classmates	I ISA	6	5.1	2 7	Pron/Niim	Z	VINI	14.5	0	20	17	13	0		Student	National	1995	2
ramilar emobar					`	;	ļ	The Later	4		:	>)					ļ
O'I onoblin et al. (1998)																					
Male sibling	0.59	229	Close	Canada	20		4.2	Dichotomous	PUBH	Other	1	47	49		14		41	Student	Regional	1993	12
Female sibling	000	156	Close	Canada	200			Dichotomone		Other	=	23	5.4				41	Student		1993	1 2
Male friend	0.74	220	Friends	Canada	200		1.4	Dichotomous		Other	1 =	74	49		17	34	1.4	Student		1993	1 2
Femole friend	800	156	Friends	Canada	2 0			Dichotomore		Other	: :	27	2 7					Student		1003	1 5
O'I canabia at al. (2000)	1 07	1.70	Friends	Comodo	0 7 6			Dichotomous			12.7	2 6	+				-	Student	(1000	7 1
O Lougnini et al. (2009) Park et al. (2009)	1.97	111	rigins	Callada	70			JEHOTO III OUS		OINIA	17.7	20						manne	-	1999	71
Experimenter to temporary			7	Ş	(Š	-			9		;			(
daily smoking	7 67.0	463/	Close	OSA	6	5.1	7.4	Prop/Num	Other	ONIV	15.4	4 8	75	17	19	٧	89	Student	National	1994	71
Experimenter to Continued daily smoking	0.42	4407	Close	USA	6	5.1	4.2	Prop/Num	Other	UNIV	15.4	48	52	21	61	6	89	Student	National	1994	12
Pierce et al. (1996)	0.51	4500	Close	USA	6	5.1	4.2 I	Dichotomous PSYCH	PSYCH	UNIV	15	42	71	17	8	4	100	NA	National	1989	12
Sznitman and Romer																					
General friends	0.61	114	Peers	OSA	6	5.1	4.2	Prop/Num	PUBH	UNIV	16.6	27		8.7		9:		Phone	National	2008	12
General peers		86	Peers	Ω SA	6	5.1	4.2	Prop/Num	PUBH	UNIV	16.6	27	71	7.8	1.4	9.1		Phone	National	2008	12
Tucker et al. (2011)	0.45	2837	Close	OSA	6	5.1	4.2	Prop/Num	NA	Center	15.1	20		25		9		Student		1995	18
Xie et al. (2013)	1.28	1747	Peers	China	80	7.9	5.9	Prop/Num	COMM	UNIV	13.4	47		0		100	10	Student	Community		09
Yu & Whitbeck (2016)																					
frequent vs. occasional	0 18	704	Close	ASII	6	5 1	7 7	Pron/Num	Other	MM	71	20	0	0	0	0		Z	Community	2002	12
smoking (wave 2 vs. wave 1)		-	200		`	1.	<u>!</u>	mar dor.			?	3	>					1717	ćanimi o		1
frequent vs. occasional	68.0	694	Close	USA	6	5.1	4.2	Prop/Num	Other	UNIV	11.5	50	0	0	0	0		NA	Community 2002	2002	12
smoking (wave 3 vs. wave 1)	1.1.1	1) 	-41,	1.400 100	0.0	1	hand out I	-	1		1	E	-	100	J	11.		, 5	200	

Asian: percent of the Asian background adolescents in the sample. % Parent Edu: percent of adolescents who had at least one parent with at least some college education in the sample. Due to Note. ES is in In (OR) form which has been used in both weighted-mean effect size analyses and moderator analyses under RVE approach. COL: Hofstede collectivism score; GLOBE COL: ethnicity was not counted as White); %Black: percent of the African background adolescents in the sample; % Hispanic: percent of the Hispanic background adolescents in the sample; % GLOBE in-group collectivism practices scores; UNIV: University, Center: Research center; PSYCH: Psychology, PUBH: Public health, MED: Medicine, SOCI: Sociology, NA: Not consumption. %White: percent of the European background adolescents in the sample (note that Yu & Whitbeck (2016) focused on North American Indigenous adolescents thus their identified; Phone: Public phone directory; Dichotomous: Smoking or not, Prop/Num: Proportion of peers smoking or numbers of peers smoking, Cigs: Amount of cigarettes the limit of space, we could not include information for all the moderators. Information about other moderators will be available upon request.

Table 3
Descriptive Statistics for Moderators

	1		(
I neofetical Moderators	IUI	Initiation	Conti	Continuation	Study Descriptive Moderators	Initiation	on	Continuation	ation
Interpersonal Closeness of Peers ^a	K	%	¥	%	Country where study was conducted c	×	%	K	%
Close friends	87	47.3	40	75.5	Australia (COL = 10)	7	1:1		
Friends	61	33.2	_	13.2	Canada (COL = 20)	v	7.7	v	9 4
Clocamotes	36	 	۰ ،	, v	China (COL = 80)	. –	i	, v	
Ciassinates	7 -) c		Chinia (COL – 60)	٠, ٦		0	t.
General peers	IO	5.4	ç	2.7	Denmark (COL = 26)	℃	0.1		
Hofstede Collectivism (COL)	Mean	SD	Mean	QS	Finland (COL = 37)	_	0.5		
	18.37	19.95	19.98	23.31	Iran (COL = 59)	5	2.7	n	5.7
	Min	Max	Min	Max	Jordan (COL = 70)	8	4.3		
	6	83	6	80	Netherlands (COL = 20)	~	8 6		
Tinhthan	Moon	CD	Moan	S	Dorthood (COI = 73)	- 1	2.0		
ı ıgımess	Mean	35	Mean	ر ارد ارد	Formgal (COL $= /3$)	- (o.,		
	5.06	0.98	5.43	0.91	ട	2	Ξ:		
	Min	Max	Min	Max	South Korea (COL = 82)	2	1.1		
	3.3	10	5.1	7.9	Spain (COL = 49)	_	0.5		
GLOBE In-group Collectivism Practices	Mean	CIS	Mean	CIS	Taiwan (COL = 83)	,	_		
Group in group concern isin i manage	10.1	500	100	140	Turming (COI = MA)	1 -			
	17.7	0.32	4.37	10.0		⊣ (J. 0		
	Min	Max	Min	Max	United Kmgdom (COL = 11)	_	% %	:	
	3.63	5.86	4.22	5.86	United States (COL = 9) ^d	125	6.79	40	75.5
Methodological Moderators					Publication Type				
	k	%	K	%	Published	173	94.0	49	92.5
Peer Norms Measurement					Unnuhlished	=	0 9	4	7.5
Controlling Production	ć	1.04	,	,	Chydonsuca 1 A - 6	11	9.0	r	
Smoking or not	83	45.1	30	6/9	First Author Kesearch Area v				
Proportion of peer smoking	06	48.9	17	32.1	Psychology	19	10.3	_	1.9
Amount of cigarettes consumption	11	0.9			Public health	70	38.0	36	61.9
Sampling Frame b					Medicine	4	22.3	7	13.2
School students	120	70.1	7	84.0	Comminication	٠ -	5 0	-	10
School students	671	1.0.1	ţ -	0.+°		٦,	. ·	-	1.3
Public phone directory	77	17.0	4	5 ./	Sociology	.n	1.6		
Other	18	8.6	_	1.9	Other	24	13.0	4	7.5
Not identified	15	8.2	т	5.7	Not identified	26	14.1	4	7.5
Participant Population					First Author Institution Type f				
National	06	48.0	33	623	University	151	82.1	44	83.0
Regional	10	10.3	5 2	2.50	Research center	27	13.0	·	0.50
Community	0.5	21.5] r	1 t c	Other	ţ o	5. 6) -	, r
Community	, c		_	7.61	Other	, , ,	7.5	+	5.
School	<u>`</u> ;	2.6	8	[•	Mean	S.	Mean	SS.
Effect Size after being Adjusted by Covariates	114	0.79	70	31.1	Age (mean age in years)	13.72	1.71	14.46	1.58
	Mean	SD	Mean	SD	Gender – Proportion of male	0.47	0.30	0.53	0.32
Distance between Two Waves (in months)	30.93	28.42	25.22	23.65	Proportion of European background	0.58	0.36	0.42	0.37
Total No. of covariates	9.40	7.28	11.88	5.50	Proportion of African background	0.12	0.20	0.17	0.29
No. of demographics covariates	3.79	4.39	5.29	4.81	Proportion of Asian background	0.20	0.36	0.19	0.34
No. of smokin g-related covariates	0.75	1.09	1.76	1.25	Proportion of Hispanic background	0.23	0.34	0.18	0.28
No. of general environmental covariates	2.46	2.65	2.29	2.02	Proportion of parent smoke	0.46	0.11	0.61	0.15
No. of smokin e-related environmental covariates	2.40	2.16	2.53	1 70	Proportion of parent education (> college)	0.59	0.24	0.56	0.32
	Median	ian	Median	an	(-8	Median		Median	an
Year of 1st wave	1997	7.	1994	4	Publication year	2006		200	11
Note: k = number of cases within each level of categorical moderators, or total number of cases for continuous moderators: the total number might not add up to 184 for initiation and 53 for	1 moderators.	or total nu	mber of ca	ses for co	ntinuous moderators: the total number might not add	in to 184 for ini	itiation ar	nd 53 for	
a soules and an order of an order of a soul or	ie not ide	tified in th	o otnoties	. IOO	not identified in the studies COI · Hoftfede no llactivism soons & Friends of lessen trees and me	Total Page 1	oditoro e	d into a cincle	9

continuation within each moderator due to missing values, i.e., not identified in the studies. COL. Hoßtede collectivism score. ^a Friends, classmates and general peers were grouped into a single category general friends and peers in the moderator analyses. ^b Public phone directory, other and not identified were combined into a single category other in the moderator analyses due to insufficient sample sizes for these subcategories especially in the continuation sample. ^c Country information was collected during coding and later was used to assign collectivism scores. ^d Yu & Whitbeck (2016) collected data in North America but focused on Indigenous youth thus COL was considered NA. ^e Communication, sociology, other and not identified were grouped into a single category other in the moderator analyses. ^fResearch center and other were grouped into a single category other in the moderator analyses.

Table 4
Weighted-Mean Effect Size and Moderator Analyses for Smoking Initiation

ŌR	95% CI	OR N.		St	udy N.	I^2
1.96	1.76 – 2.19	184			71	94%
			k	n	\overline{OR}	β (95% CI)
	eoretical Moderators		104	71		
Interpersonal Closene			184	71	1.70	
	l peers (base category)		97	45	1.78	- 0.22 (0.00 0.42)*
Collectivism 3			87	39	2.20	$0.22 (0.00 - 0.43)^*$
Collectivism a	la vata w. Madavata wa		179	69		$0.01 (0.00 - 0.02)^*$
Exp Methodological Mo	doratory Moderators					
Peer Behavior Measu			184	71		
Smoking or not (ba			83	36	2.27	_
Proportion of peer			90	38	1.77	-0.25 (-0.48 – -0.02) ³
Amount of cigarett			11	6	1.49	-0.42 (-0.87 – 0.03) [†]
Year of 1st Wave	Consumption		171	63	1.17	0.01 (-0.02 – 0.03)
Sampling Frame			184	71		0.01 (0.02 0.03)
School students (ba	ase category)		129	54		=
Other	tategory)		55	17		- 0.13 (- 0.37 – 0.11)
Participant Population	n		184	71		0.13 (0.37 0.11)
National (base cate			90	26		_
Regional	gory)		19	14		-0.04 (-0.32 - 0.25)
Community			58	21		0.15 (-0.12 – 0.42)
School			17	11		-0.01 (-0.46 – 0.44)
Distance between Tv	vo Waves		184	71		-0.00 (-0.01 – 0.00)
	or Not (base category = No)		184	71		-0.08 (-0.32 – 0.16)
No. of Covariates	or rior (outse caregory rio)		120	41		-0.01 (-0.09 – 0.08)
No. of Demographic	Covariates		120	41		-0.01 (-0.21 – 0.19)
	oking Related Covariates		120	41		-0.05 (-0.21 – 0.11)
	onmental Covariates		120	41		-0.03 (-0.16 – 0.10)
	ted Environmental Covariates		120	41		-0.00 (-0.09 – 0.09)
Study Descriptive M	Inderators					
Publication Type	louciators		184	71		_
Unpublished (base	category)		11	4		
Published	category)		173	67		0.18 (-0.17 - 0.52)
First Author Research	h Area		184	71		0.16 (-0.17 0.52)
Public health (base			70	27		_
Psychology	eutegory)		19	11		0.09 (-0.29 - 0.47)
Medicine			41	14		0.07 (-0.18 – 0.32)
Other			54	19		0.07 (0.16 - 0.52) 0.07 (-0.25 - 0.40)
First Author Institution	on Type		184	71		0.07 (0.23 0.70)
University (base ca			151	56		=
Other			33	15		-0.11 (-0.40 – 0.17)
Publication Year			182	70		-0.00 (-0.02 – 0.02)
Age			184	71		-0.01 (-0.09 – 0.07)
Gender – Proportion	of male		172	69		-0.16 (-0.51 – 0.19)
Proportion of Europe			133	53		-0.50 (-0.93 – -0.08) ³
Proportion of Africar			94	34		-0.58 (-1.32 – 0.16)
Proportion of Hispan			91	33		0.01 (-0.69 – 0.71)
Proportion of Asian b			86	29		$0.49 (0.09 - 0.90)^*$
Proportion of parent			43	17		0.04 (-3.33 – 3.42)
	education ((≥ college)		24	8		-0.02 (-0.99 – 0.96)

Note. \overline{OR} = weighted-mean effect size in the form of odds ratio. k = number of effect sizes; the total number might not add up to 184 for each moderator due to missing values, e.g., not identified in the studies. n = number of studies. β = standardized meta-regression coefficients. For categorical moderators, post-hoc comparisons among \overline{OR} s of subcategories of a moderator were conducted only if the overall test was significant. To determine the significance of simple effects, a two-tailed criterion was used. ^a Collectivism refers to the Hofstede collectivism scores. Moderator analyses using the two other national culture indices show similar patterns of moderation effects in the overall dataset (initiation and continuation samples combined), thus separate moderator analysis for the initiation sample was only conducted using the Hofstede collectivism scores, which have way fewer missing values compared to the other indices.

† p < .1, * p < .05, ** p < .01, *** p < .001.

Table 5
Weighted-Mean Effect Size and Moderator Analyses for Smoking Continuation

ŌR	95% CI	OR N.		St	ıdy <i>N</i> .	I^2
1.78	1.55 - 2.05	53			20	93%
		j	k	n	ŌR	β (95% CI)
	heoretical Moderators					
Interpersonal Closer			3	20		
	nd peers (base category)		2	8	2.15	
Close friends		4		14	1.70	-0.23 (-0.62 – 0.16)
Collectivism a		5	1	19		$0.01 (0.00 - 0.01)^*$
	xploratory Moderators					
Methodological M		5	2	20		
Peer Behavior Meas			3 6	20 11	1.00	
Smoking or not (b) Proportion of pee			7	10	1.89 1.60	0.16 (0.44 - 0.12)
Year of 1st Wave	i shoking		0	18	1.00	-0.16 (-0.44 – 0.12)
Sampling Frame			3	20		0.02 (-0.00 - 0.04)
School students (1	hasa aatagami)		.5	15		
Other	base category)		8	5		-0.07 (-0.30 – 0.16)
Participant Populati	ion		3	20		-0.07 (-0.30 - 0.10)
National (base car			3	9		
Regional	tegory)		3	6		0.13 (-0.30 – 0.57)
Community			<i>3</i> 7	5		0.13 (-0.30 – 0.37)
Distance between T	Two Waves		3	20		-0.00 (-0.01 – 0.01)
	d or Not (base category = No)		3	20		-0.02 (-0.31 – 0.27)
No. of Covariates	d of Not (base category – No)		7	12		-0.01 (-0.11 – 0.12)
No. of Demographic	c Covariates		7	12		-0.00 (-0.14 – 0.14)
	moking Related Covariates		7	12		-0.07 (-0.08 – 0.22)
	ironmental Covariates		7	12		-0.01 (-0.07 – 0.10)
	lated Environmental Covariates		7	12		-0.04 (-0.18 – 0.27)
Study Descriptive Publication Type	Wioderators	5	3	20		
Unpublished (base	a antagory)		3 4	20		
Published	e category)		+ .9	18		0.20 (-0.79 – 1.20)
Fuolished First Author Resear	rah Aran		3	20		0.20 (-0.79 - 1.20)
			6	10		
Public health (bas Psychology	se category)		1	10		-0.04 (-0.13 – 0.06)
Medicine			7	3		0.34 (-0.19 – 0.87)
Other			9	6		-0.06 (-0.33 – 0.21)
First Author Institut	tion Type		3	20		-0.00 (-0.33 - 0.21)
University (base of			4	16		_
Other	cutogory)		9	4		-0.14 (-0.63 - 0.35
Publication Year		5		19		0.01 (-0.01 – 0.03)
Age			3	20		-0.02 (-0.11 – 0.08)
Age Gender – Proportio	n of male		6	19		-0.04 (-1.66 – 1.58)
Proportion of Europ			9	18		-0.38 (-0.83 – 0.08)
Proportion of Africa			1	14		0.03 (-4.38 – 4.43)
Proportion of Hispa			2	13		-0.23 (-3.56 – 3.11)
Proportion of Asian			7	16		0.61 (-0.29 – 1.50)
Proportion of paren			ó	5		0.32 (-1.50 – 2.14)
	at education ((≥ college)		6	5		-0.86 (-2.55 – 0.82)

Note. \overline{OR} = weighted-mean effect size in the form of odds ratio. k = number of effect sizes; the total number might not add up to 53 within each moderator due to missing values, e.g., not identified in the studies. n = number of studies. β = standardized meta-regression coefficients. For categorical moderators, post-hoc comparisons among \overline{OR} s of subcategories of a moderator were conducted only if the overall test was significant. To determine the significance of simple effects, a two-tailed criterion was used. ^a Collectivism refers to the Hofstede collectivism scores. Moderator analyses using the two other national culture indices show similar patterns of moderation effects in the overall dataset (initiation and continuation samples combined), thus separate moderator analysis for the continuation sample was only conducted using the Hofstede collectivism scores, which have way fewer missing values compared to the other indices. [†] p < .05, **p < .05, **p < .00, ***p < .00

Figure 1. PRISMA flow chart of published studies retrieval and selection procedures

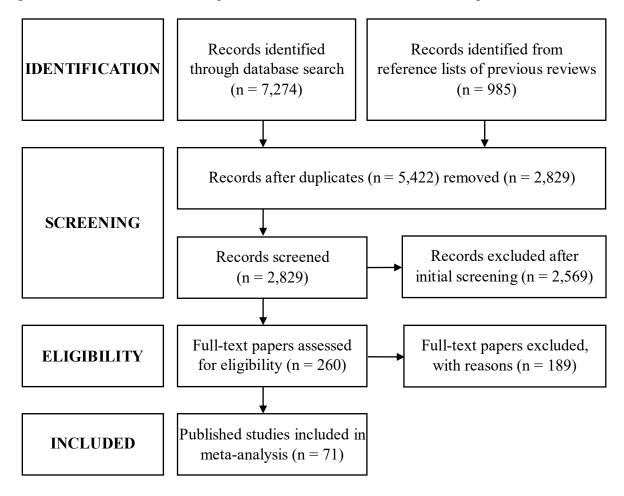
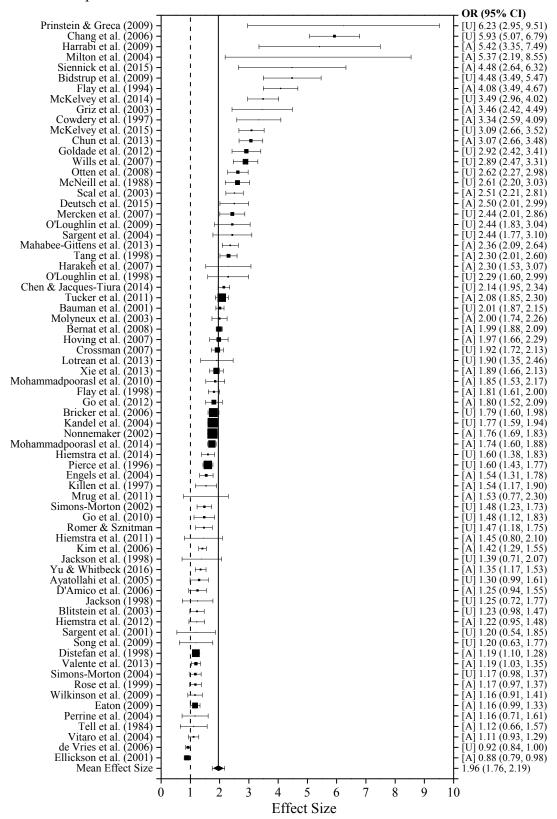


Figure 2A. Forest plot for initiation studies



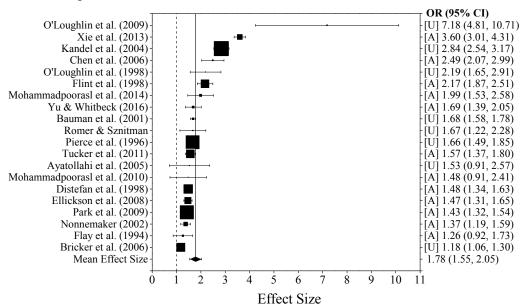


Figure 2B. Forest plot for continuation studies

Note: In Figures 2A and 2B, the boxes represent the point estimate of effects and is proportionate to the weight assigned to this study in the meta-analysis. Each line extending out of each box is the 95% CI for that particular study. The vertical dotted line represents "the line of no effect", i.e., peer behavior has no effect on adolescents' smoking outcomes. The diamond represents the overall or weighted-mean effect size from the meta-analysis estimated by the RVE approach. Both edges of the diamond are right to the line of no effect and this represents that the overall effect size is significantly larger compared to OR = 1. [U] indicates unadjusted effect sizes, and [A] indicates adjusted effect sizes.

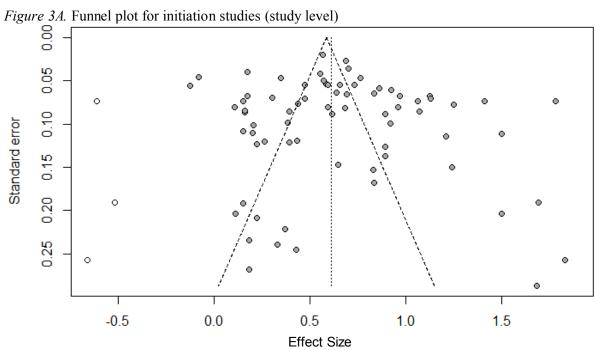
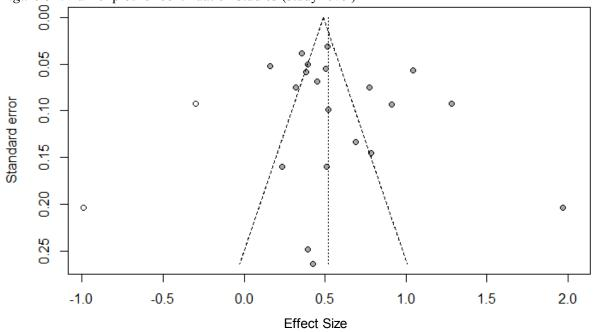


Figure 3B. Funnel plot for continuation studies (study level)



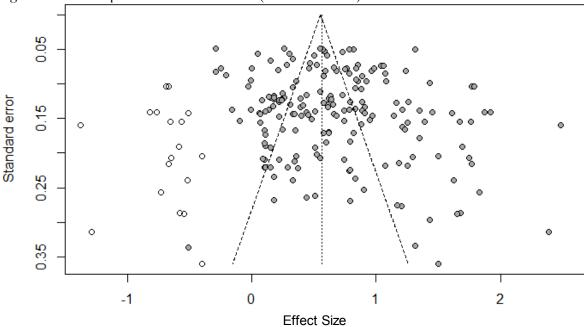
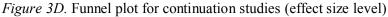
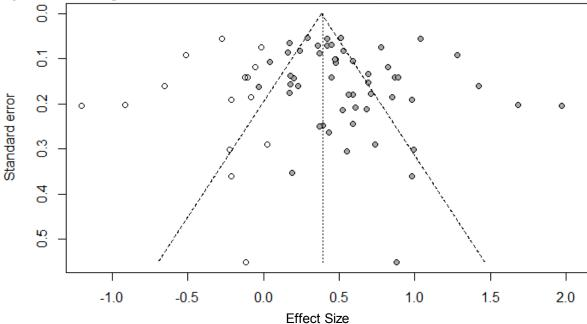


Figure 3C. Funnel plot for initiation studies (effect size level)





Note: In Figures 3A – 3D, effect size ln (OR) is plotted on the *X*-axis and the measure of effect size precision. i.e., standard error on the *Y*-axis (in decreasing order). The dotted vertical line shows the weighted-mean effect size (without taking into consideration of the dependency among effect sizes that are nested within same studies). The solid dots represent the observed effect sizes in the samples, and the hollow dots represent the "filled" effect sizes as estimated by the trim-and-fill method. Figures 3A and 3B describe the distributions of the study-level effect sizes (by collapsing individual effect sizes within the same study with weights), and exhibit a more symmetrical triangular shape with fewer filled data points relative to Figures 3C and 3D, which display all the observed individual effect sizes and appear to be more skewed.

Figure 4A. Weighted-mean effect sizes across collectivism levels in the initiation sample

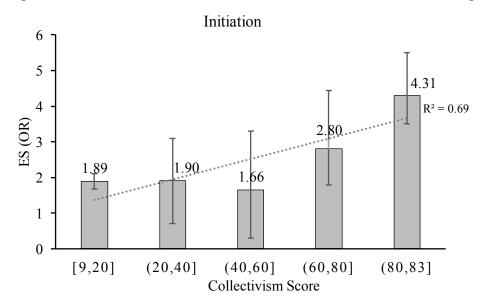
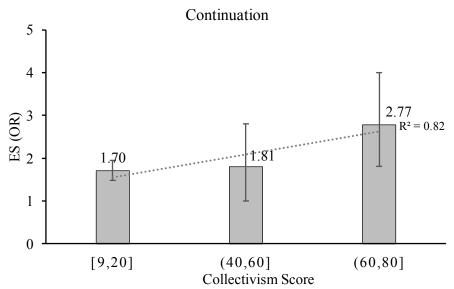


Figure 4B. Weighted-mean effect sizes across collectivism levels in the continuation sample



Note. Figures 4A and 4B visually present the univariate relation between collectivism scores and weighted-mean effect sizes in the initiation and continuation samples, respectively. The *Y*-axis presents odds ratios. Collectivism scores were aggregated into intervals to maximize the number of effects. Each effect size estimate was calculated with the RVE approach. In Figure 4B, omitted intervals had no effect sizes. Error bars represent 95% confidence intervals of the weighted-mean effect size in each interval. Linear trends are plotted on top of the bar graphs, with R² indicating the fit of the trend lines to the data series.